2012 AAU JUNIOR OLYMPICS - T&T COMPETITION

**Event Scores** 

Page 1 of 209

**TUMB Sub Beginner Girls 3 Year Olds And Under** 

	Comp	
Name	Team	S C O R E S
1 14	.00	
SOFIA	11	Judge 1 2 Diff Total Pass 1 2.0 2.4 0.0 4.40
MARTINEZ	MO	Pass 2 5.0 4.6 0.0 9.60
2 12	2.00	
LILLY MOON	<b>NEY</b> 12	Judge 1 2 Diff Total Pass 1 1.9 2.0 0.0 3.90
	ОК	Pass 2 4.1 4.0 0.0 8.10
3 0	.00	
NYLA REED	14	Judge 1 2 Diff Total Pass 1 0.0 0.0 0.0 0.00
	OH	Pass 2 0.0 0.0 0.0 0.00
<u>THE FOLLOWIN</u>	NG ARE SCRATCHES	<u>S</u>
0	.00	
AWBREY	13	* * * * * S C R A T C H E D * * * * *
CLEERE	ОК	

2012 AAU JUNIOR OLYMPICS - T&T COMPETITION

**Event Scores** 

Page 2 of 209

#### **TUMB Sub Beginner Girls 4 Year Olds**

Name	Comp Team	SCORES
1 32.	00	
EMILY GRIFFI	IN 27 OK	Judge 1 2 Diff Total Pass 1 8.0 8.1 0.0 16.10 Pass 2 8.0 7.9 0.0 15.90
2 31.	10	
LEYNA STEPHENS	25 OK	Judge 1 2 Diff Total Pass 1 7.5 7.1 0.0 14.60 Pass 2 8.1 8.4 0.0 16.50
3 22.	10	
RYLYN MOOD	Y 28 NB	Judge 1 2 Diff Total Pass 1 5.2 5.5 0.0 10.70 Pass 2 6.0 5.4 0.0 11.40
4 10.8	80	
LANIE GUYNE	S 26 OK	Judge 1 2 Diff Total Pass 1 5.0 4.9 0.0 9.90 Pass 2 0.5 0.4 0.0 0.90

2012 AAU JUNIOR OLYMPICS - T&T COMPETITION

# **Event Scores**

Page 3 of 209

#### **TUMB Sub Beginner Girls 5 Year Olds**

Name	Comp Team	SCORES
1 37. KRYSTIN WEILER		Judge 1 2 Diff Total Pass 1 9.0 9.3 0.0 18.30 Pass 2 9.7 9.0 0.0 18.70

The numbering, program, scoring and coaches reports have been provided by MASTER SCORER 3.2 ©2008 Caleb Foster (815) 922-7537

2012 AAU JUNIOR OLYMPICS - T&T COMPETITION

# **Event Scores**

Page 4 of 209

#### TUMB Sub Beginner Girls 6 Year Olds

Name	Comp Team	S C O R E S
1 35	5.90	
*MADISON GIBSON*	51 KY	Judge 1 2 Diff Total Pass 1 8.6 9.4 0.0 18.00 Pass 2 8.9 9.0 0.0 17.90
2 35	5.30	
MOLLY BARKER	50 KY	Judge 1 2 Diff Total Pass 1 8.7 8.7 0.0 17.40 Pass 2 9.2 8.7 0.0 17.90

2012 AAU JUNIOR OLYMPICS - T&T COMPETITION

# **Event Scores**

Page 5 of 209

#### **TUMB Sub Beginner Boys 4 Year Olds**

Name	Comp Team	SCORES
1 2	6.90	
BRANDON HOUSE	63 MO	Judge 1 2 Diff Total Pass 1 7.4 7.0 0.0 14.40 Pass 2 6.0 6.5 0.0 12.50
2 2	1.40	
CALLEN FF	REDA 64 OH	Judge 1 2 Diff Total Pass 1 4.3 4.9 0.0 9.20 Pass 2 6.0 6.2 0.0 12.20
3	9.20	
ANTHONY STEVENSO	62 N MI	Judge12DiffTotalPass 10.00.00.00.00Pass 25.04.20.09.20

2012 AAU JUNIOR OLYMPICS - T&T COMPETITION

**Event Scores** 

Page 6 of 209

#### **TUMB Beginner Girls 5 Year Olds**

Name	Comp Team	SCORES
1 74.1		
CLARA McNEW	75 IL	Judge12DiffTotalPass 19.39.60.018.90Pass 29.59.40.018.90Pass 39.08.80.017.80Pass 49.39.20.018.50
2 71.4	0	
LIZZIE McNEW	77 IL	Judge12DiffTotalPass 18.88.90.017.70Pass 29.39.40.018.70Pass 38.78.50.017.20Pass 48.98.90.017.80
3 66.8	<b>30</b>	
CHARLSIE TEAHON	78 NB	Judge12DiffTotalPass 17.37.60.014.90Pass 28.48.40.417.20Pass 38.98.70.017.60Pass 48.48.30.417.10
4 28.3	0	
LENZIE MERRIMAN	76 IL	Judge12DiffTotalPass 16.36.10.012.40Pass 26.66.80.013.40Pass 30.40.50.00.90Pass 40.61.00.01.60

2012 AAU JUNIOR OLYMPICS - T&T COMPETITION

**Event Scores** 

Page 7 of 209

#### **TUMB Beginner Girls 6 Year Olds**

N.	Comp	
Name	Team	S C O R E S
1 67.00	)	
TAYLOR SMITH	90 IL	Judge12DiffTotalPass 18.48.30.016.70Pass 28.68.30.016.90Pass 38.08.30.016.30Pass 48.48.70.017.10
2 65.00	)	
LAUREL FREDA	92 OH	Judge12DiffTotalPass 18.68.70.017.30Pass 28.38.20.016.50Pass 37.78.30.016.00Pass 47.57.70.015.20
3 62.00	)	
MICAH ZULKOSKI	91 NB	Judge12DiffTotalPass 17.67.90.015.50Pass 27.26.80.014.00Pass 38.08.20.016.20Pass 47.98.40.016.30
4 6.20	)	
ASHLEY BEHNK	89 NB	Judge12DiffTotalPass 10.00.00.000.00Pass 21.11.10.12.30Pass 30.90.90.01.80Pass 41.01.00.12.10

The numbering, program, scoring and coaches reports have been provided by MASTER SCORER 3.2 ©2008 Caleb Foster (815) 922-7537

2012 AAU JUNIOR OLYMPICS - T&T COMPETITION

**Event Scores** 

Page 8 of 209

#### **TUMB Beginner Girls 7 Year Olds**

	Comp	
Name	Team	S C O R E S
1 71.2	0	
ELIZABETH CORNETT	107 KY	Judge12DiffTotalPass 19.29.30.018.50Pass 29.19.10.018.20Pass 38.78.30.017.00Pass 48.98.60.017.50
2 68.5	0	
EMILY WINGATE	103 GA	Judge12DiffTotalPass 18.58.80.017.30Pass 28.58.40.317.20Pass 38.38.10.016.40Pass 48.68.70.317.60
3 68.2	0	
*SARAH CAMPBELL*	105 KY	Judge12DiffTotalPass 18.68.50.017.10Pass 28.78.80.017.50Pass 38.28.20.016.40Pass 48.88.40.017.20
HOLLY BERMAN- CARTER	109 MO	Judge12DiffTotalPass 18.07.70.015.70Pass 29.28.80.018.00Pass 38.58.40.016.90Pass 48.98.70.017.60
4 67.2	0	
SERENA HOUSE	2 104 MO	Judge12DiffTotalPass 18.48.70.017.10Pass 28.78.40.017.10Pass 38.28.30.016.50Pass 48.38.20.016.50
5 65.3	0	
OLIVIA HOLBROOK	108 KY	Judge12DiffTotalPass17.77.90.015.60Pass28.68.60.017.20Pass38.08.40.016.40Pass48.08.10.016.10
6 60.9	0	
QUINLYN KENNEL	106 NB	Judge12DiffTotalPass 17.88.20.016.00Pass 27.37.00.014.30Pass 38.28.10.016.30Pass 47.17.20.014.30
7 51.8	0	
MACKENZIE MARTINEZ	110 MO	Judge12DiffTotalPass 10.00.00.000.00Pass 29.18.80.017.90Pass 38.48.30.016.70Pass 48.68.60.017.20

The numbering, program, scoring and coaches reports have been provided by MASTER SCORER 3.2 ©2008 Caleb Foster (815) 922-7537

2012 AAU JUNIOR OLYMPICS - T&T COMPETITION

# **Event Scores**

Page 9 of 209

#### **TUMB Beginner Girls 8 Year Olds**

	Comp	
Name	Team	S C O R E S
1	68.90	
JORDAN PITTMAN	121 ОК	Judge         1         2         Diff         Total           Pass 1         8.7         8.7         0.0         17.40           Pass 2         8.9         9.1         0.0         18.00           Pass 3         7.9         7.9         0.0         15.80           Pass 4         8.9         8.8         0.0         17.70

2012 AAU JUNIOR OLYMPICS - T&T COMPETITION

**Event Scores** 

Page 10 of 209

#### **TUMB Beginner Girls 9 Year Olds**

	Comp	
Name	Team	S C O R E S
1 75.0	60	
GRACE EPPERSON	133 KY	Judge12DiffTotalPass 19.59.50.019.00Pass 29.69.50.019.10Pass 39.39.10.018.40Pass 49.79.40.019.10
2 75.0	00	
MARY ABRAM	<b>S</b> 135 ОН	Judge12DiffTotalPass 19.49.30.018.70Pass 29.59.70.019.20Pass 39.29.10.018.30Pass 49.49.40.018.80
3 72.8	80	
JORDYN BLAII	<b>R</b> 137 KY	Judge12DiffTotalPass 18.99.10.018.00Pass 29.29.20.018.40Pass 38.98.90.017.80Pass 49.49.20.018.60
4 66.	50	
ZARA COMBS	132 OK	Judge12DiffTotalPass 18.79.00.017.70Pass 29.08.70.017.70Pass 38.58.30.016.80Pass 47.27.10.014.30
5 65.	00	
ALLISON BAU	M 136 KY	Judge12DiffTotalPass 18.68.50.017.10Pass 28.78.60.017.30Pass 37.57.40.014.90Pass 47.78.00.015.70
6 59.8	80	
SOFIA TUBBS	134 FL	Judge12DiffTotalPass 18.38.20.016.50Pass 26.86.50.413.70Pass 38.48.50.016.90Pass 46.26.10.412.70

2012 AAU JUNIOR OLYMPICS - T&T COMPETITION

# **Event Scores**

Page 11 of 209

#### **TUMB Beginner Girls 10 Year Olds**

		Comp							
Name	Name Team			SCORES					
1	12.80								
KAILYN	NN	148	Judge Pass 1	1 4.1	2 4.1	Diff 0.0	Total 8.20		
WEATH N	IERSPOO	IL	Pass 2	2.3	2.3	0.0	4.60		

2012 AAU JUNIOR OLYMPICS - T&T COMPETITION

**Event Scores** 

Page 12 of 209

**TUMB Beginner Girls 11 Year Olds And Over** 

Name	Comp Team	SCORES
1 72	2.30	
RACHEL STOCKER	159 OH	Judge12DiffTotalPass 19.38.90.018.20Pass 29.39.50.018.80Pass 38.78.10.016.80Pass 49.59.00.018.50
2 62 *FAITH ZARRICK*	2.80 160 MO	Judge 1 2 Diff Total Pass 1 8.0 8.3 0.0 16.30 Pass 2 8.0 7.9 0.2 16.10 Pass 3 8.2 8.1 0.0 16.30 Pass 4 7.1 6.8 0.2 14.10

2012 AAU JUNIOR OLYMPICS - T&T COMPETITION

## **Event Scores**

Page 13 of 209

#### **TUMB Beginner Boys 7 - 8 Year Olds**

	Comp	
Name	Team	S C O R E S
1	61.10	
JOSHUA HEFFNEI	171 <b>R</b> ОН	Judge         1         2         Diff         Total           Pass 1         7.7         7.9         0.0         15.60           Pass 2         8.5         8.5         0.0         17.00           Pass 3         7.8         7.6         0.0         15.40           Pass 4         6.4         6.7         0.0         13.10

2012 AAU JUNIOR OLYMPICS - T&T COMPETITION

**Event Scores** 

Page 14 of 209

#### **TUMB Advanced Beginner Girls 5 Year Olds And Under**

Name	Comp Team	SCORES
1 15	.00	
JA'LA DAVIS	182 MI	Judge12DiffTotalPass 10.00.00.00.00Pass 20.20.10.10.40Pass 36.97.40.214.50Pass 40.00.00.10.10
2 2 ROBBIE OLIV	<b>.10</b> 7 <b>ER</b> 183 TX	Judge 1 2 Diff Total Pass 1 0.0 0.0 0.0 0.00 Pass 2 0.6 0.5 0.0 1.10 Pass 3 0.0 0.0 0.0 0.00 Pass 4 0.5 0.5 0.0 1.00

2012 AAU JUNIOR OLYMPICS - T&T COMPETITION

## **Event Scores**

Page 15 of 209

#### **TUMB Advanced Beginner Girls 6 Year Olds**

	Comp		
Name	Team	S C O R E S	
1 3	7.90		
ALEXIS SCHULDT	194 IL	Judge 1 2 Diff Total Pass 1 9.0 8.9 1.0 18.90 Pass 2 9.0 9.0 1.0 19.00	
THE FOLLOW	ING ARE SCRATCHES		
	0.00		
MADELYN IDLEMAN	195 OK	* * * * * SCRATCHED * * * * *	

2012 AAU JUNIOR OLYMPICS - T&T COMPETITION

**Event Scores** 

Page 16 of 209

#### **TUMB Advanced Beginner Girls 7 Year Olds**

Name	Comp Team	SCORES
1 6	51.50	
KASSIDY V UYTVEN	YAN 207 IL	Judge12DiffTotalPass 19.08.71.018.70Pass 28.68.41.018.00Pass 32.93.10.46.40Pass 48.78.71.018.40
2 6	50.20	
MACKENZ ELDER	IE 206 TX	Judge12DiffTotalPass 16.25.90.612.70Pass 28.17.90.616.60Pass 37.07.60.615.20Pass 47.67.50.615.70

2012 AAU JUNIOR OLYMPICS - T&T COMPETITION

**Event Scores** 

Page 17 of 209

#### **TUMB Advanced Beginner Girls 8 Year Olds**

	C	Comp				
Name	Т	'eam		S C	ORES	
1	76.80					
EMMA		224	Judge	1	2 Diff	Total
LAROCHI	E	KY	Pass 1 Pass 2	9.3 9.1	9.4 1.0 9.1 1.0	19.70 19.20
			Pass 3 Pass 4	8.9 8.8	9.0 1.0 9.2 1.0	18.90 19.00
2	73.10					
REESE		218	Judge Pass 1	1 9.1	2 Diff 8.9 1.0	Total 19.00
WARCHO	L	IL	Pass 2 Pass 3 Pass 4	8.6 8.5 8.5	8.7 1.0 8.6 1.0 8.2 1.0	18.30 18.10 17.70
3	70.50					
MACY		225	Judge	1	2 Diff	Total
METCALI	Ŧ	KY	Pass 1 Pass 2	8.7	8.9 1.0 8.1 1.0	18.60 17.40
	-		Pass 3 Pass 4	7.9 8.4	8.2 1.0 8.0 1.0	17.10 17.40
4	70.10					
KAITLYN	[	219	Judge Pass 1	1 8.6	2 Diff 8.6 1.0	Total 18.20
EIDSON		GA	Pass 2 Pass 3 Pass 4	8.1 8.0 7.9	8.5 1.0 8.5 1.0 7.9 1.0	17.60 17.50 16.80
5	67.00					
HALEY FI	FIGEL	221	Judge	1	2 Diff	Total
	LIGEL	KY	Pass 1 Pass 2 Pass 3	8.7 7.2 7.2	8.6 1.0 7.2 1.0 7.7 1.0	18.30 15.40 15.90
			Pass 4	8.2	8.2 1.0	17.40
6	26.20					
MICAH		223	Judge Pass 1	1 3.4	2 Diff 3.1 0.6	Total 7.10
WILLIAM	IS	MI	Pass 2 Pass 3	1.5	1.3 0.3 1.1 0.2	3.10 2.20
7	10 70		Pass 4	6.5	6.7 0.6	13.80
7	19.70					
ISABELLA		222	Judge Pass 1	1 0.0	2 Diff 0.0 0.0	Total 0.00
WEBSTEF	R	MI	Pass 2 Pass 3 Pass 4	4.5 0.0 5.7	4.3 0.0 0.0 0.0 5.2 0.0	8.80 0.00 10.90
<u>THE FOLLO</u>	WING AR	E SCRATCHES				
	0.00					
BAYLEE		220	* * * * *	SCR	АТСНЕД	* * * * *
JOHNSON	J	GA				
		The numbering, program, scoring	and coaches repor	ts have	been provided by	

The numbering, program, scoring and coaches reports have been provided by MASTER SCORER 3.2 ©2008 Caleb Foster (815) 922-7537

2012 AAU JUNIOR OLYMPICS - T&T COMPETITION

**Event Scores** 

Page 18 of 209

#### **TUMB Advanced Beginner Girls 9 Year Olds**

Name	Comp Team	SCORES
1 76.9		SCORES
NALEA EVANS	239 IA	Judge12DiffTotalPass 19.29.31.019.50Pass 29.08.91.018.90Pass 39.39.21.019.50Pass 49.09.01.019.00
2 74.7	70	
CATIE OERTHER	236 KY	Judge12DiffTotalPass 19.19.41.019.50Pass 28.78.71.018.40Pass 38.58.91.018.40Pass 48.88.61.018.40
3 72.7	70	
SHANNON McDERMOTT	237 IL	Judge12DiffTotalPass 18.38.21.017.50Pass 28.68.80.217.60Pass 39.08.81.018.80Pass 49.59.10.218.80
4 66.3	30	
ALLISON YOUNG	240 OH	Judge12DiffTotalPass 17.97.71.016.60Pass 28.17.71.016.80Pass 37.27.91.016.10Pass 47.97.91.016.80
5 42.8	80	
KAYLA KUEHN	N 238 TX	Judge12DiffTotalPass 10.90.80.01.70Pass 25.95.90.612.40Pass 36.06.20.813.00Pass 47.27.70.815.70

2012 AAU JUNIOR OLYMPICS - T&T COMPETITION

**Event Scores** 

Page 19 of 209

#### **TUMB Advanced Beginner Girls 10 Year Olds**

		Comp						
Name		Team		S C	O R	ES		
1	49.80							
TANIA H	FLORES	251 TX	Judge Pass 1 Pass 2 Pass 3 Pass 4	1 7.8 1.5 7.0 7.4	2 7.6 1.4 7.5 7.4	Diff 0.6 0.2 0.6 0.8	Total 16.00 3.10 15.10 15.60	

2012 AAU JUNIOR OLYMPICS - T&T COMPETITION

**Event Scores** 

Page 20 of 209

#### **TUMB Advanced Beginner Girls 11 Year Olds**

Name	Comp Team	S C O R E S
<i>I</i> 71.1 EMMA FISHER	262 KY	Judge12DiffTotalPass 19.08.81.018.80Pass 27.87.81.016.60Pass 38.38.51.017.80Pass 48.68.31.017.90
2 70.7 ALEXIS JAMISON	0 263 KY	Judge 1 2 Diff Total Pass 1 8.3 8.4 1.0 17.70 Pass 2 8.7 8.2 1.0 17.90 Pass 3 8.0 8.2 1.0 17.20 Pass 4 8.7 8.2 1.0 17.90

2012 AAU JUNIOR OLYMPICS - T&T COMPETITION

July 27, 2012 4:09 pm

## **Event Scores**

Page 21 of 209

#### **TUMB Advanced Beginner Girls 13 Year Olds And Over**

	C	omp								
Name	Т	eam			S C	O R	ES		 	
1	47.40									
COURTN ERIXON	EY	274 NB	Pa Pa Pa	Judge ss 1 ss 2 ss 3 ss 4	1 8.5 5.7 7.3 0.7	2 8.1 5.5 7.9 0.7	Diff 1.0 0.8 1.0 0.2	Total 17.60 12.00 16.20 1.60		

2012 AAU JUNIOR OLYMPICS - T&T COMPETITION

July 27, 2012 4:09 pm

## **Event Scores**

Page 22 of 209

#### **TUMB Advanced Beginner Boys 11 - 12 Year Olds**

	(	Comp	
Name	]	Геат	S C O R E S
1	0.40		
D'SEAN	PARKER	285 MI	Judge12DiffTotalPass 10.00.00.00.00Pass 20.20.20.00.40

2012 AAU JUNIOR OLYMPICS - T&T COMPETITION

**Event Scores** 

Page 23 of 209

## TUMB Sub Novice Girls 6 Year Olds And Under

	Comp	
Name	Team	S C O R E S
0.00		
JOURNEY	298	
WALDEN	OK	
TIMBER	301	
CARTER	OK	
JESSICA SMITH	302	
	OK	
CHAISE	297	
BARDSHER	OK	
ALYSSA SHARP	299	
	TX	
GRACE	300	
BURGESS	KY	
ALEXIS	296	
SMOTHERMON	TX	

2012 AAU JUNIOR OLYMPICS - T&T COMPETITION

**Event Scores** 

Page 24 of 209

#### **TUMB Sub Novice Girls 7 Year Olds**

(	Comp	
Name 7	Геат	S C O R E S
0.00		
TARYN	318	
PHILLIPS	OK	
JENNA NEIL	319	
	IL	
ZOE MERRIMAN	315	
	IL	
JAZZLYN SMITH	314	
	TX	
TALIA SMALL	320	
	IN	
RYLEE THOMAS	317	
	IL	
MEGHAN	313	
MAHER	KY	
OLIVIA	316	
RATCLIFF	ОН	

2012 AAU JUNIOR OLYMPICS - T&T COMPETITION

# **Event Scores**

Page 25 of 209

#### **TUMB Sub Novice Girls 8 Year Olds**

	Comp		
Name	Team	SCORES	
	330		
BAYLEE	GA		
JOHNSON	UA		
0.00			
KARSON	332		
LOFTIN	TX		
<b>REMI DELONG</b>	338		
	GA		
JUSTINE GREGG	334		
0	IN		
RYLEIGH	339		
JOHNSON	ОН		
HAILEY ELAM	331		
	OK		
<b>KENZIE WEILER</b>	340		
	IL		
ABIGAIL	337		
JURJENS	NB		
ANALESE	333		
MARTINEZ	IL		
<b>MIRA HUME</b>	336		
	OK		
THE FOLLOWING A	<u>RE SCRATCHES</u>		
0.00			
<b>BE'AJAH</b>	335		
COOPER	MI		

2012 AAU JUNIOR OLYMPICS - T&T COMPETITION

**Event Scores** 

Page 26 of 209

#### **TUMB Sub Novice Girls 9 Year Olds**

	Comp	
Name	Team	S C O R E S
0.0	0	
SKYANNE	352	
SLONE	KY	
RAILEY	357	
BLANKENSHIP	OK	
TANA KORB	353	
	ОК	
*ELLIE	355	
HOUSER*	IL	
LAUREN DEMA	358	
	IL	
AUBREY	351	
CARTER	TX	
<b>*NATALEY</b>	356	
FUGATE*	KY	
ASHLEY	354	
KRESTA	TX	

Page 27 of 209

## **Event Scores** TUMB Sub Novice Girls 10 Year Olds

Name	Comp Team	SCORES
		SCORES
0.00		
ALISON HU	373	
	GA	
ALLISON	369	
BARBER	ОН	
ALEXA WESLEY	375	
	KY	
JESSICA	374	
MARANT	FL	
LYNNAE	377	
THOMAS	IL	
<b>OLIVIA HADLEY</b>	376	
	IL	
JEAN-MARIE	372	
MARTIN	TX	
MACALAH	371	
TURNER	OK	
KATIE GRIER	370	
	OH	

Page 28 of 209

## TUMB Sub Novice Girls 11 Year Olds

	Comp	
Name	Team	S C O R E S
0.00		
REAGAN PETITT	394 IL	
KADENCE MUNDY	391 OK	
KAYLA HANOVER	395 TX	
*McCALL DAVIS*	396 KY	
MARLENA MORIS	389 TN	
VANESSA EVANS	390 ОН	
SKYLAR STRUNK	392 KY	
KAYLA McELROY	388 IL	
GABRIELLA HALL-PRICE	393 FL	
THE FOLLOWING A	<u>RE SCRATCHES</u>	
0.00		
TAJAH JONES	397 MI	

MI

2012 AAU JUNIOR OLYMPICS - T&T COMPETITION

Page 29 of 209

## **Event Scores** TUMB Sub Novice Girls 12 Year Olds

	Comp	
Name	Team	S C O R E S
0.00	)	
*AMANDA	409	
BACK*	KY	
ALLISON CUDD	411	
	OK	
ASHLEY SHARP	408	
	TX	
ASHLEIGH	412	
PEVEAR	TX	
<u>THE FOLLOWING A</u>	RE SCRATCHES	
0.00	)	
CHYLYNN	410	
BARNES	TN	

2012 AAU JUNIOR OLYMPICS - T&T COMPETITION

# **Event Scores**

Page 30 of 209

#### **TUMB Sub Novice Girls 13 - 14 Year Olds**

	Comp	
Name	Team	S C O R E S
0.0	0	
KYANA LINDER	425 NB	
CAMDEN SHIPLEY	423 IL	
*BRIGID ZARRICK*	424 MO	
KATIE ARNETT	426 KY	
ALLISON BUSSEY	427 OK	

2012 AAU JUNIOR OLYMPICS - T&T COMPETITION

**Event Scores** 

Page 31 of 209

#### **TUMB Sub Novice Girls 15 Year Olds And Over**

	Comp	
Name	Team	S C O R E S
0.0	0	
KASSI KINNEY	438 NB	
JASMINE SANDORA	439 IL	
KELSEY SCHMIDT	440 NB	

2012 AAU JUNIOR OLYMPICS - T&T COMPETITION

Page 32 of 209

# **Event Scores**

#### TUMB Sub Novice Boys 6 Year Olds And Under

	Comp		
Name	Team	SCORES	
0.	00		
DOUGLAS LACKLAND	451 IL		
DEVIN WYNGANT	452 FL		

2012 AAU JUNIOR OLYMPICS - T&T COMPETITION

# **Event Scores**

Page 33 of 209

#### **TUMB Sub Novice Boys 7 - 8 Year Olds**

	Comp		
Name	Team	SCORES	
0.0	)0		
GUY BAILEY	463 KY		
STEVE ANDREEV	464 IL		

2012 AAU JUNIOR OLYMPICS - T&T COMPETITION

# **Event Scores**

Page 34 of 209

#### TUMB Sub Novice Boys 9 - 10 Year Olds

	Comp	
Name	Team	S C O R E S
0	.00	
JONATHAN	475	
GARVEY	МО	

2012 AAU JUNIOR OLYMPICS - T&T COMPETITION

July 27, 2012 4:09 pm

## **Event Scores**

Page 35 of 209

#### TUMB Sub Novice Boys 13 Year Olds And Over

	Comp		
Name	Team	SCORES	
	.00		
JEFFREY	486		
WILLIAMS	ОК		

2012 AAU JUNIOR OLYMPICS - T&T COMPETITION

**Event Scores** 

Page 36 of 209

#### **TUMB Novice Girls 7 Year Olds**

	Comp		
Name	Team	S C O R E S	
1 71.20			
CARSYN	499	Judge 1 2 Diff Total Pass 1 8.8 8.5 1.0 18.30	
HIGGINS	ОК	Pass 1 8.2 7.8 1.6 17.60 Pass 3 8.3 8.3 1.0 17.60 Pass 4 8.3 7.8 1.6 17.70	
2 70.60			
LEXI HOLMAN	498	Judge 1 2 Diff Total	
	ОК	Pass 1 8.4 8.6 1.0 18.00 Pass 2 8.0 8.0 1.6 17.60	
		Pass 3 8.2 8.4 1.0 17.60 Pass 4 8.2 7.6 1.6 17.40	
3 64.60			
BRANDI	500	Judge 1 2 Diff Total	
MOLINA	TX	Pass 1 8.2 8.1 1.0 17.30 Pass 2 6.7 6.1 1.6 14.40	
WIOLINA		Pass 3 8.1 7.8 1.0 16.90 Pass 4 7.3 7.1 1.6 16.00	
<b>4 61.90</b>			
JENNA ROGERS	497	Judge 1 2 Diff Total	
	GA	Pass 1 8.1 8.2 1.0 17.30 Pass 2 5.6 5.4 1.4 12.40	
	~-*	Pass 3 7.8 7.9 1.0 16.70 Pass 4 7.1 6.8 1.6 15.50	

2012 AAU JUNIOR OLYMPICS - T&T COMPETITION

**Event Scores** 

Page 37 of 209

#### **TUMB Novice Girls 8 Year Olds**

	Comp	
Name	Team	S C O R E S
1	77.90	
TATUM	511	Judge 1 2 Diff Total Pass 1 9.1 9.3 1.0 19.40
OUTLAW	IL	Pass 2 8.6 9.1 1.6 19.30 Pass 3 9.2 8.9 1.0 19.10
		Pass 4 9.3 9.2 1.6 20.10
2	76.20	
SANIYAH	<b>ODEN</b> 519	Judge 1 2 Diff Total Pass 1 8.8 9.1 1.0 18.90
	TN	Pass 2 8.7 9.3 1.6 19.60 Pass 3 8.9 9.1 1.0 19.00
		Pass 4 8.6 8.5 1.6 18.70
3	70.10	
KIRA RIC	CHARDS 512	Judge 1 2 Diff Total Pass 1 8.5 8.6 1.0 18.10
	IL	Pass 2 7.9 8.0 1.6 17.50 Pass 3 8.3 8.6 1.0 17.90
		Pass 4 7.8 7.2 1.6 16.60
4	70.00	
KENDALI	L 515	Judge 1 2 Diff Total Pass 1 8.2 8.5 1.0 17.70
BURGESS	KY KY	Pass 2 7.5 8.0 1.6 17.10 Pass 3 8.4 8.5 1.0 17.90
		Pass 4 7.9 7.8 1.6 17.30
5	65.50	
MERCED	<b>ES</b> 516	Judge 1 2 Diff Total Pass 1 8.4 8.0 1.0 17.40
ACKLIN	ОК	Pass 2 7.0 7.1 1.6 15.70 Pass 3 8.3 8.2 1.0 17.50
		Pass 4 6.7 6.6 1.6 14.90
6	64.00	
DELANEI		Judge 1 2 Diff Total Pass 1 8.0 8.1 1.0 17.10
DODD	TX	Pass 2 6.3 6.9 1.6 14.80 Pass 3 8.2 8.0 1.0 17.20
	(2.0.0	Pass 4 6.8 6.5 1.6 14.90
7	63.90	
ALEXA M		Judge 1 2 Diff Total Pass 1 7.9 7.9 1.0 16.80
	GA	Pass 2 6.2 6.5 1.6 14.30 Pass 3 8.1 7.6 1.0 16.70
0	40.70	Pass 4 7.6 6.9 1.6 16.10
8	48.60	
ELIZABE'		Judge 1 2 Diff Total Pass 1 5.1 4.9 0.4 10.40
BIDEL	TX	Pass 2 3.9 4.3 1.0 9.20 Pass 3 8.1 7.9 1.0 17.00 Pass 5 4 1.4 10 00
		Pass 4 5.4 5.2 1.4 12.00

2012 AAU JUNIOR OLYMPICS - T&T COMPETITION

# **Event Scores**

Page 38 of 209

#### **TUMB Novice Girls 8 Year Olds**

Name		Comp Feam		S C	O R	ES		
9	45.80							
ASHLY	N TABOR	514	Judge Pass 1	1 5.7	2	Diff 0.8	Total 12.00	
		TX	Pass 2 Pass 3 Pass 4	2.6 7.3 5.2	2.4 7.3 5.8	0.6 1.0 1.6	5.60 15.60 12.60	

2012 AAU JUNIOR OLYMPICS - T&T COMPETITION

**Event Scores** 

Page 39 of 209

#### **TUMB Novice Girls 9 Year Olds**

	Comp	
Name	Team	S C O R E S
1 72.10		
CHLOE SCOTT	535	Judge 1 2 Diff Total Pass 1 8.6 8.6 1.0 18.20
	OH	Pass 2 8.0 8.4 1.6 18.00 Pass 3 9.0 8.6 1.0 18.60
		Pass 4 8.1 7.6 1.6 17.30
2 71.50		
AMBER	551	Judge 1 2 Diff Total Pass 1 9.1 9.2 1.0 19.30
RUSSELL	OH	Pass 2 8.5 8.9 1.6 19.00 Pass 3 9.1 8.9 1.0 19.00
		Pass 4 6.4 6.4 1.4 14.20
<i>3</i> 70.20		
ABIGAIL	532	Judge 1 2 Diff Total Pass 1 8.6 8.7 1.0 18.30
LADEN'9	ОК	Pass 2 7.9 8.0 1.6 17.50 Pass 3 8.3 8.5 1.0 17.80
		Pass 4 7.2 7.8 1.6 16.60
<i>4</i> <b>68.90</b>		
ISABELLA	547	Judge 1 2 Diff Total Pass 1 8.7 8.5 1.0 18.20
KAYLOR	IL	Pass 2 7.7 7.7 1.6 17.00 Pass 3 8.3 8.3 1.0 17.60
		Pass 4 7.0 7.5 1.6 16.10
5 66.10		
<b>GRACIE PENA</b>	530	Judge 1 2 Diff Total Pass 1 8.6 8.7 1.0 18.30
	TX	Pass 2 7.0 6.8 1.6 15.40 Pass 3 8.3 8.4 1.0 17.70
		Pass 4 6.6 6.5 1.6 14.70
6 63.50		
JORDYN DODD	531	Judge 1 2 Diff Total Pass 1 8.5 8.1 1.0 17.60
	TX	Pass 2 6.9 6.3 1.6 14.80 Pass 3 7.8 7.2 1.0 16.00
		Pass 4 7.0 6.5 1.6 15.10
7 61.70		
JOSELYN	549	Judge 1 2 Diff Total Pass 1 7.8 7.6 1.0 16.40
WATSON	MI	Pass 2 6.4 7.0 1.6 15.00 Pass 3 7.5 7.8 1.0 16.30
		Pass 4 6.1 6.3 1.6 14.00
8 61.50	)	
KIERSTIN	550	Judge 1 2 Diff Total Pass 1 7.9 7.8 1.0 16.70
CARTER	TX	Pass 2 6.5 7.0 1.6 15.10 Pass 3 7.3 7.2 1.0 15.50
		Pass 4 6.5 6.1 1.6 14.20

2012 AAU JUNIOR OLYMPICS - T&T COMPETITION

# **Event Scores**

Page 40 of 209

#### **TUMB Novice Girls 9 Year Olds**

Name	Comp Team	SCORES
9 55.	.10	
AMBER CORK	548 TX	Judge12DiffTotalPass 17.77.81.016.50Pass 25.65.71.612.90Pass 35.96.20.812.90Pass 45.35.91.612.80
	<u>G ARE SCRATCHES</u>	
KRISTEN LAMAR	546 OK	* * * * * SCRATCHED * * * * *
EMILIA IDLEMAN	534 OK	* * * * * SCRATCHED * * * * *
CIERRA COOMER	533 KY	* * * * * SCRATCHED * * * * *

2012 AAU JUNIOR OLYMPICS - T&T COMPETITION Event Scores

Page 41 of 209

### TUMB Novice Girls 10 Year Olds

	Comp	
Name	Team	S C O R E S
1 75.2	0	
ALEXIS CLARK	562 IA	Judge12DiffTotalPass 19.19.21.019.30Pass 28.28.41.618.20Pass 39.29.11.019.30Pass 48.38.51.618.40
2 73.4	0	
MADISON GRIFFITH	563 ОН	Judge12DiffTotalPass 18.79.01.018.70Pass 28.78.21.618.50Pass 38.68.71.018.30Pass 47.98.41.617.90
3 72.4	0	
JACLYN BARTHELME	565 IL	Judge12DiffTotalPass 19.19.11.019.20Pass 28.28.01.617.80Pass 38.78.71.018.40Pass 47.77.71.617.00
4 70.7	0	
ABIGAIL McCOLLUM	564 OK	Judge12DiffTotalPass 18.89.31.019.10Pass 27.58.21.617.30Pass 38.78.51.018.20Pass 47.27.31.616.10

2012 AAU JUNIOR OLYMPICS - T&T COMPETITION

**Event Scores** 

Page 42 of 209

#### **TUMB Novice Girls 11 Year Olds**

	Comp	
Name	Team	S C O R E S
1 74.	60	
EMMA STEINI	ER 583	Judge 1 2 Diff Total Pass 1 8.9 9.0 1.0 18.90
	IL	Pass 2 8.6 8.6 1.6 18.80
		Pass 3 8.7 9.0 1.0 18.70 Pass 4 8.3 8.3 1.6 18.20
2 73.	50	
TIFFANY	580	Judge 1 2 Diff Total Pass 1 9.1 9.2 1.0 19.30
RUSSELL	OH	Pass 2 8.2 8.0 1.6 17.80 Pass 3 8.6 8.9 1.0 18.50
		Pass 4 8.2 8.1 1.6 17.90
<i>3</i> 71.	40	
ALLY	576	Judge 1 2 Diff Total Pass 1 8.8 9.3 1.0 19.10
LAGUNZAD	OH	Pass 2 7.6 7.9 1.6 17.10 Pass 3 8.7 8.4 1.0 18.10
		Pass 4 7.8 7.7 1.6 17.10
<i>4</i> <b>68</b> .	40	
HALEY	581	Judge 1 2 Diff Total Pass 1 8.3 8.5 1.0 17.80
ROBINSON	KY	Pass 2 7.6 7.7 1.6 16.90 Pass 3 8.1 8.4 1.0 17.50
		Pass 4 7.1 7.5 1.6 16.20
<b>5 68.</b>	00	
KARSYN	577	Judge 1 2 Diff Total Pass 1 8.3 8.1 1.0 17.40
GARRISON	IL	Pass 2 7.2 7.1 1.6 15.90 Pass 3 8.7 8.4 1.0 18.10
		Pass 4 7.3 7.7 1.6 16.60
<i>6</i> 67.	10	
KAYLA HYME	579	Judge 1 2 Diff Total Pass 1 8.1 8.3 1.0 17.40
	OH	Pass 2 7.3 7.1 1.6 16.00 Pass 3 8.3 8.0 1.0 17.30
		Pass 4 7.6 7.2 1.6 16.40
7 66.	30	
ANNIE MARTI	N 582	Judge 1 2 Diff Total Pass 1 8.5 8.7 1.0 18.20
	OK	Pass 2 6.1 5.8 1.4 13.30 Pass 3 8.4 8.3 1.0 17.70
		Pass 4 7.5 8.0 1.6 17.10
8 64.	20	
ALANA	578	Judge 1 2 Diff Total Pass 1 8.6 8.4 1.0 18.00
PITTMAN	ОК	Pass 2 5.7 5.6 1.4 12.70 Pass 3 8.2 8.5 1.0 17.70
		Pass 4 7.0 7.2 1.6 15.80

2012 AAU JUNIOR OLYMPICS - T&T COMPETITION

**Event Scores** 

Page 43 of 209

#### **TUMB Novice Girls 12 Year Olds**

Name	Comp Team	SCORES
1 72.6		SCORES
SARA ROGERS	597 GA	Judge12DiffTotalPass 18.88.91.018.70Pass 27.97.91.617.40Pass 39.09.01.019.00Pass 48.17.81.617.50
2 71.9	90	
CAREY RODAS	594 IL	Judge12DiffTotalPass 18.58.91.018.40Pass 27.77.91.617.20Pass 38.69.01.018.60Pass 48.08.11.617.70
3 70.4	40	
ALLEY SWEATMAN	595 GA	Judge12DiffTotalPass 17.67.61.016.20Pass 28.38.01.617.90Pass 38.79.01.018.70Pass 48.08.01.617.60
4 69.6	50	
JERRYN PUCKETT	596 TN	Judge12DiffTotalPass 19.08.71.018.70Pass 27.57.51.616.60Pass 38.58.71.018.20Pass 47.37.21.616.10

2012 AAU JUNIOR OLYMPICS - T&T COMPETITION

**Event Scores** 

Page 44 of 209

#### **TUMB Novice Girls 13 - 14 Year Olds**

	Comp	
Name	Team	S C O R E S
1 74	4.60	
RACHEL WOODS	613 IL	Judge12DiffTotalPass 19.08.91.018.90Pass 28.38.61.618.50Pass 38.78.91.018.60Pass 48.38.71.618.60
2 72	2.80	
HANNA ZANCHO	612 IL	Judge12DiffTotalPass 18.38.71.018.00Pass 28.28.11.617.90Pass 38.79.01.018.70Pass 48.18.51.618.20
3 72	2.60	
ALEXZANDI IZZARD	REA 610 IL	Judge12DiffTotalPass 19.08.51.018.50Pass 28.17.91.617.60Pass 38.68.71.018.30Pass 48.38.31.618.20
4 70	).30	
KELSEY PREECE	611 OH	Judge12DiffTotalPass 18.38.21.017.50Pass 28.37.51.617.40Pass 38.88.71.018.50Pass 47.67.71.616.90
5 68	8.30	
REBECCA G	OOD 609 IL	Judge12DiffTotalPass 18.88.61.018.40Pass 27.87.41.616.80Pass 38.08.41.017.40Pass 47.17.01.615.70
6 65	5.30	
BROOKE BAILEY	608 OK	Judge12DiffTotalPass 18.48.41.017.80Pass 27.77.41.616.70Pass 38.28.51.017.70Pass 46.15.61.413.10

2012 AAU JUNIOR OLYMPICS - T&T COMPETITION

# **Event Scores**

Page 45 of 209

#### **TUMB Novice Girls 15 Year Olds And Over**

Name	Comp Team	SCORES
<i>1</i> 71.1	10	
SADIE STOVER	625 OH	Judge12DiffTotalPass 18.48.51.017.90Pass 27.68.21.617.40Pass 38.88.61.018.40Pass 47.97.91.617.40
2 67.9	0	
LAKEN PUCKETT	624 TN	Judge12DiffTotalPass 18.18.21.017.30Pass 27.47.31.616.30Pass 38.18.41.017.50Pass 47.47.81.616.80

2012 AAU JUNIOR OLYMPICS - T&T COMPETITION

# **Event Scores**

Page 46 of 209

### **TUMB Novice Boys 9 - 10 Year Olds**

	Comp	
Name	Team	S C O R E S
1	64.70	
JOSHUA EDWARI	636 <b>DS</b> GA	Judge12DiffTotalPass 18.38.51.017.80Pass 25.85.71.412.90Pass 38.18.21.017.30Pass 47.67.51.616.70

2012 AAU JUNIOR OLYMPICS - T&T COMPETITION

**Event Scores** 

Page 47 of 209

### **TUMB Intermediate Girls 8 Year Olds And Under**

	Comp	
Name	Team	S C O R E S
0.00		
FAITH	654	
DEACETIS	IL	
AUDREY GOOD	648	
	ОК	
GENNA CRAFTS	649	
	TX	
REAGAN	653	
LANIER	ОК	
<b>KASSIDY BURKE</b>	647	
	KY	
JENNIFER SODE	650	
	IL	
AUDREY	652	
ARTHUR	IL	
KENDALL	651	
KIZARR	ОК	

**Event Scores** 

Page 48 of 209

### **TUMB Intermediate Girls 9 - 10 Year Olds**

	Comp	
Name	Team	S C O R E S
0.0	0	
NAKIYA	701	
MOSTELLA	TN	
BROOKLYN	682	
ROCHET	KY	
EASTON OTTO	688	
	IL	
ADDISON	687	
HIGGINS	OK	
KAMERY	704	
WILSON	OK	
KAILYN	703	
STUFFINGS	IL	
DELAYNIE	702	
GROVE	IN	
HANNAH GREE	N 685	
	TN	
JOZIE GREGG	668	
	IN	
HALLI CAUDILI		
	KY	
AURORA	686 H	
RICHARDSON	IL	
CHLOE	667	
AGNELLO	ОК	
CAMERON	700	
STEWART	ОК	
RAVEN FITTS	665	
	TN	
JULIA	670	
HARDIECK	IL	
KATELYNN	671	
BARNETT	TX	

July 27, 2012 4:09 pm

### **Event Scores**

Page 49 of 209

### **TUMB Intermediate Girls 9 - 10 Year Olds**

	Comp	
Name	Team	SCORES
JILLIAN	699	
KRAWTZ	TX	
GRACE	666	
WILLIAMS	IL	
RYLEE	705	
HORNSBY	KY	
COURTNEY	684	
STOUTIN	IL	

#### THE FOLLOWING ARE SCRATCHES

0.00

MADISON	669
BROWN	OK

2012 AAU JUNIOR OLYMPICS - T&T COMPETITION

**Event Scores** 

Page 50 of 209

### **TUMB Intermediate Girls 11 - 12 Year Olds**

	Comp	
Name	Team	SCORES
0.0	0	
*GRACE	738	
CONLEY*	KY	
ANNA COPE	735	
	TX	
SARAH	734	
GALLIMORE	IL	
ABBEY WILSON	723	
	ОН	
MAGGIE	737	
SCHUTTE	IL	
*MADISON	722	
CAMPBELL*	KY	
MADISON HALL	741	
	IN	
KIMMY	721	
HAMMOND	IL	
BRENNA	716	
PHILLIPS	IL	
ALEXIS SCHALL	719	
	IL	
ASPEN HOLDER	736	
	OK	
HAILEY	740	
HACKER	OH	
ELIVIA GIBSON	720	
	KY	
KIMBERLY	717	
MILLER	ОК	
TAYLOR KING	718	
	MI	
ELIE FERMANN	739	
	OH	

July 27, 2012 4:09 pm

### **Event Scores**

Page 51 of 209

#### **TUMB Intermediate Girls 11 - 12 Year Olds**

	Comp	
Name	Team	SCORES
KATIE	742	
LAMBERT	OH	

2012 AAU JUNIOR OLYMPICS - T&T COMPETITION

**Event Scores** 

Page 52 of 209

### **TUMB Intermediate Girls 13 - 14 Year Olds**

	Comp	
Name	Team	S C O R E S
0.0	0	
TAYLER	778	
THORNE	IN	
JULIA	759	
RAMSLAND	IL	
SHELBY	772	
DALTON	ОН	
EMILE VINSON	775	
	IA	
MACY BREWER	758	
	OK	
NATALIE	757	
PIERCY	ОК	
BRIANNA	771	
JOHNSON	MI	
JENNIE	774	
ELDRIDGE	KY	
AIRALESSA	760	
BELL	OK	
KATIE ISLER	753	
	IN	
BRIAUNA	777	
BALTZELL	IL	
CALYSTA	773	
GUZMAN	TX	
CHLOE WRIGHT	776	
	GA	
ANNA	756	
FINKELSTEIN	KY	
SYDNEY ISLER	755	
	IN	
ALLISON	754	
NORDVALL	IL	

2012 AAU JUNIOR OLYMPICS - T&T COMPETITION

**Event Scores** 

Page 53 of 209

**TUMB Intermediate Girls 15 Year Olds And Over** 

	Comp	
Name	Team	S C O R E S
0.0	0	
CORIE SEMBACH	791 IL	
LANI SIEMS	789 IL	
HALEY NEWTON	792 OH	
JESSICA BRIDGES	793 OH	
ERIN DEMA	790 IL	
AMY HUBBARD	794 TN	

July 27, 2012 4:09 pm

### **Event Scores**

Page 54 of 209

### **TUMB Intermediate Boys 8 Year Olds And Under**

	Comp		
Name	Team	S C O R E S	
0.	00		
MICHAEL	806		
JONES	KY		
DOMINICK	805		
HAVERN	OK		

July 27, 2012 4:09 pm

### **Event Scores**

Page 55 of 209

### **TUMB Intermediate Boys 11 - 12 Year Olds**

	Comp		
Name	Team	S C O R E S	
0	.00		
JACOB NEEL	817 FL		

2012 AAU JUNIOR OLYMPICS - T&T COMPETITION

# **Event Scores**

Page 56 of 209

### **TUMB Intermediate Boys 13 - 14 Year Olds**

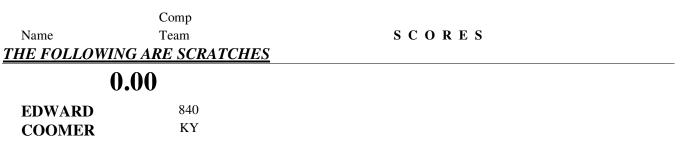
	Comp		
Name	Team	S C O R E S	
0.00			
JOSHUA WATTS	828 OK		
CHRISTOPHER PALMER	829 FL		

July 27, 2012 4:09 pm

### **Event Scores**

Page 57 of 209

**TUMB Intermediate Boys 15 Year Olds And Over** 



2012 AAU JUNIOR OLYMPICS - T&T COMPETITION

# **Event Scores**

Page 58 of 209

### **TUMB Sub Advanced Girls 9 - 10 Year Olds**

	Comp	
Name	Team	S C O R E S
0.00		
ABIGAIL SMITH	851 TN	
JADEN NOBLE	852 KY	
AMBER PRUITT	854 OK	
OLIVIA DRAGUICEVICH	853 TX	

2012 AAU JUNIOR OLYMPICS - T&T COMPETITION

# **Event Scores**

Page 59 of 209

### **TUMB Sub Advanced Girls 11 - 12 Year Olds**

	Comp	
Name	Team	S C O R E S
0.00		
KATLYN	865	
BARBER	OH	
<b>ELLIE BARMES</b>	866	
	IN	
ALANA	868	
WILKERSON	MO	
MARY JO	867	
McGRATH	FL	

2012 AAU JUNIOR OLYMPICS - T&T COMPETITION

# **Event Scores**

Page 60 of 209

### **TUMB Sub Advanced Girls 13 - 14 Year Olds**

	Comp		
Name	Team	SCORES	
CAYLA	878		
DOMAGALA	IL		
0.0	0		
MOLLY STOBO	879		
	FL		
KASSIDY	882		
WOODS	TN		
KEYLA	880		
COOMER	KY		
MICHAELA	883		
JURJENS	NB		
KYLIE	884		
CRAWFORD	TN		
JOANNA	885		
RUSSELL	GA		
THE FOLLOWING A	ARE SCRATCHES		
0.0	0		
	001		

CORIN MILLER 881 OK

2012 AAU JUNIOR OLYMPICS - T&T COMPETITION

# **Event Scores**

Page 61 of 209

### **TUMB Sub Advanced Girls 15 - 16 Year Olds**

	Comp	
Name	Team	S C O R E S
0.00	0	
COURTNEY CAITHAMER	899 IL	
ELLECIA BITTNER	896 IL	
SHELBY CHEW	897 TX	
HALEY CRUM	898 OK	

July 27, 2012 4:09 pm

### **Event Scores**

Page 62 of 209

#### TUMB Sub Advanced Girls 17 Year Olds And Over

	Comp		
Name	Team	SCORES	
0.00	)		
KELSEY HYATT	912		
	МО		
KATELYNN	911		
KEELING	IL		
THE FOLLOWING A	<u>RE SCRATCHES</u>		
0.00			
KENDRA	910		
KINNAMON	ОК		

July 27, 2012 4:09 pm

### **Event Scores**

Page 63 of 209

### **TUMB Sub Advanced Boys 9 - 10 Year Olds**

	Comp	
Name	Team	S C O R E S
0.	00	
GIOVIANNI	923	
RAMOS	IL	

2012 AAU JUNIOR OLYMPICS - T&T COMPETITION

# **Event Scores**

Page 64 of 209

### **TUMB Sub Advanced Boys 11 - 12 Year Olds**

	Comp	
Name	Team	S C O R E S
0.	.00	
CORBAN	934	
MORRIS	OK	
CALEB	936	
STEWART	OK	
DEDDRICK	935	
WIGGINS	MI	

July 27, 2012 4:09 pm

### **Event Scores**

Page 65 of 209

### TUMB Sub Advanced Boys 13 - 14 Year Olds

	Comp	
Name	Team	S C O R E S
<b>0.</b> mick bramlett	947 IL	

July 27, 2012 4:09 pm

### **Event Scores**

Page 66 of 209

### **TUMB Sub Advanced Boys 15 - 16 Year Olds**

	Comp		
Name	Team	S C O R E S	
0	.00		
FRANKLIN GROVER	958 OK		

2012 AAU JUNIOR OLYMPICS - T&T COMPETITION

# **Event Scores**

Page 67 of 209

#### **TUMB Advanced Girls 8 Year Olds And Under**

	Comp		
Name	Team	SCORES	
0.0	00		
KEAGHAN OTTO	969 IL		

2012 AAU JUNIOR OLYMPICS - T&T COMPETITION

# **Event Scores**

Page 68 of 209

### **TUMB Advanced Girls 9 - 10 Year Olds**

	Comp		
Name	Team	SCORES	
0.0	0		
KASIDY HINCH	980 OK		
ARIELLE LINDSEY	981 IL		

2012 AAU JUNIOR OLYMPICS - T&T COMPETITION

**Event Scores** 

Page 69 of 209

### **TUMB Advanced Girls 11 - 12 Year Olds**

	Comp	
Name	Team	S C O R E S
0.0	0	
ISABELLA	996	
DAILEY	IL	
KAYLEY	993	
HALBROOK	FL	
SIERRA BECK	994	
	IL	
<b>AVERY MILLS</b>	992	
	ОН	
THE FOLLOWING A	ARE SCRATCHES	
0.0	0	
NOELLE	995	
COWAN	FL	

2012 AAU JUNIOR OLYMPICS - T&T COMPETITION

**Event Scores** 

Page 70 of 209

### **TUMB Advanced Girls 13 - 14 Year Olds**

Name	Comp	S C O D F S
Name <b>0.0</b>	Team	S C O R E S
<b>U.</b> U		
MORGAN	1008	
BURGESS	KY	
CEYLAN	1013	
CETINDAG	GA	
ANNA YOUNG	1010	
	GA	
TYLER	1014	
LACKLAND	IL	
BROOKE	1011	
MENSING	IA	
<b>XIONG-NI</b>	1012	
EUWINS	OK	
McKENDRA	1007	
BARTHELME	IL	
THE FOLLOWING	ARE SCRATCHES	
0.0	0	
CAYLA	1009	
DOMAGALA	IL	

2012 AAU JUNIOR OLYMPICS - T&T COMPETITION

**Event Scores** 

Page 71 of 209

### **TUMB Advanced Girls 15 - 16 Year Olds**

	Comp	
Name	Team	S C O R E S
0.0	0	
JORDAN	1027	
PHODES	OK	
MEIKA LACEY	1029	
	IL	
TYARA GREEN	1026	
	MI	
RACHAEL	1028	
BARNETTE	IL	
THE FOLLOWING	ARE SCRATCHES	
0.0	0	
HALEY	1025	
SCHMITT	TX	

2012 AAU JUNIOR OLYMPICS - T&T COMPETITION

### **Event Scores**

Page 72 of 209

TUMB Advanced Girls 17 Year Olds And Over

	Comp	
Name	Team	S C O R E S
0.0	0	
AMANDA	1042	
JARVIS	ОН	
ILENIA HAILS	1041	
	IL	
NICOLE	1040	
SOUDER	IL	
BRIANA	1043	
STEWART	IL	

2012 AAU JUNIOR OLYMPICS - T&T COMPETITION

July 27, 2012 4:09 pm

# **Event Scores**

Page 73 of 209

# **TUMB Advanced Boys 11 - 12 Year Olds**

	Comp		
Name	Team	SCORES	
		SCORES	
<u>THE FOLLOWING A</u>	<u>AKE SCKATCHES</u>		
0.0	0		
JOEY KEIZER	1054		
	TN		

2012 AAU JUNIOR OLYMPICS - T&T COMPETITION

July 27, 2012 4:09 pm

# **Event Scores**

Page 74 of 209

# **TUMB Advanced Boys 13 - 14 Year Olds**

	Comp		
Name	Team	SCORES	
0.	00		
DYLAN BOHN	1065 IL		

2012 AAU JUNIOR OLYMPICS - T&T COMPETITION

**Event Scores** 

Page 75 of 209

# **TUMB Advanced Boys 15 - 16 Year Olds**

	Comp	
Name	Team	S C O R E S
0.00		
JERRICK	1076	
BRECKENRIDGE	MI	
JEREMY	1080	
GIBSON	GA	
KEYE	1079	
MATTHEWS	TN	
EUGENE	1077	
WEATHERSPOO	IL	
Ν		
BRADEN MILLS	1078	
	OK	

2012 AAU JUNIOR OLYMPICS - T&T COMPETITION

**Event Scores** 

Page 76 of 209

# **TUMB Advanced Boys 17 Year Olds And Over**

	Comp	
Name	Team	S C O R E S
0.0	0	
BROOKS SCHOLFIELD	1092 IL	
DERRICK WEISS	5 1091 KY	

2012 AAU JUNIOR OLYMPICS - T&T COMPETITION

**Event Scores** 

Page 77 of 209

# DM Beginner Girls 4 Year Olds And Under

	Comp	
Name	Team	S C O R E S
1 34.90		
JOURNEY WALDEN	1108 OK	Judge12DiffTotalPass 18.89.10.017.90Pass 28.48.60.017.00
2 0.00		
SOFIA MARTINEZ	1109 MO	Judge         1         2         Diff         Total           Pass 1         0.0         0.0         0.0         0.00           Pass 2         0.0         0.0         0.00         0.00
<b>ROBBIE OLIVER</b>	1105 TX	Judge         1         2         Diff         Total           Pass 1         0.0         0.0         0.0         0.00           Pass 2         0.0         0.0         0.00         0.00
LILLY MOONEY	1104 OK	Judge         1         2         Diff         Total           Pass 1         0.0         0.0         0.0         0.00           Pass 2         0.0         0.0         0.00         0.00
NYLA REED	1107 OH	Judge         1         2         Diff         Total           Pass 1         0.0         0.0         0.0         0.00           Pass 2         0.0         0.0         0.00         0.00
LANIE GUYNES	1103 OK	Judge         1         2         Diff         Total           Pass 1         0.0         0.0         0.0         0.00           Pass 2         0.0         0.0         0.00         0.00
THE FOLLOWING A	<u>RE SCRATCHES</u>	
0.00		
AWBREY CLEERE	1106 OK	* * * * * SCRATCHED * * * * *

2012 AAU JUNIOR OLYMPICS - T&T COMPETITION

# **Event Scores**

Page 78 of 209

# DM Beginner Girls 5 Year Olds

Name	Comp Team	SCORES
1 36	.10	
KRYSTIN WEILER	1123 IL	Judge12DiffTotalPass 19.09.30.018.30Pass 28.69.20.017.80
2 33	.40	
DEZMOND LEWIS	1120 OK	Judge         1         2         Diff         Total           Pass 1         8.6         8.5         0.0         17.10           Pass 2         8.0         8.3         0.0         16.30
3 32	.00	
JA'LA DAVIS	1121 MI	Judge 1 2 Diff Total Pass 1 8.0 8.1 0.0 16.10 Pass 2 7.8 8.1 0.0 15.90
4 0	.00	
LENZIE MERRIMAN	1122 IL	Judge         1         2         Diff         Total           Pass 1         0.0         0.0         0.00         0.00           Pass 2         0.0         0.0         0.00         0.00

2012 AAU JUNIOR OLYMPICS - T&T COMPETITION

**Event Scores** 

Page 79 of 209

# DM Beginner Girls 6 Year Olds

	Comp	
Name	Team	S C O R E S
1 38	.90	
ALEXIS	1135	Judge 1 2 Diff Total Pass 1 9.7 9.6 0.0 19.30
SCHULDT	IL	Pass 2 9.9 9.7 0.0 19.60
2 36	.60	
MOLLY	1142	Judge 1 2 Diff Total Pass 1 9.0 9.3 0.0 18.30
BARKER	KY	Pass 2 9.2 9.1 0.0 18.30
3 35.	.40	
*MADISON	1134	Judge 1 2 Diff Total Pass 1 9.2 9.1 0.0 18.30
<b>GIBSON*</b>	KY	Pass 2 8.6 8.5 0.0 17.10
4 34	.50	
TAYLOR SMI	<b>TH</b> 1136	Judge 1 2 Diff Total Pass 1 8.7 9.0 0.0 17.70
	IL	Pass 2 8.1 8.7 0.0 16.80
TIMBER	1137	Judge 1 2 Diff Total Pass 1 8.7 8.8 0.0 17.50
CARTER	OK	Pass 2 8.4 8.6 0.0 17.00
5 33.	.30	
LAUREL FRE	<b>DA</b> 1138	Judge 1 2 Diff Total Pass 1 8.4 8.5 0.0 16.90
	ОН	Pass 2 8.1 8.3 0.0 16.40
<i>6</i> 21.	.80	
JESSICA	1139	Judge 1 2 Diff Total Pass 1 8.6 8.8 0.0 17.40
WILSON	OK	Pass 2 2.4 2.0 0.0 4.40
7 3.	.70	
ALYSSA SHAI	<b>RP</b> 1140	Judge 1 2 Diff Total Pass 1 1.9 1.8 0.0 3.70
	TX	Pass 2 0.0 0.0 0.0 0.00
<u>THE FOLLOWIN</u>	<u>G ARE SCRATCHE</u>	<u>S</u>
0.	.00	
MADELYN	1141	* * * * * SCRATCHED * * * * *
IDLEMAN	OK	

2012 AAU JUNIOR OLYMPICS - T&T COMPETITION

**Event Scores** 

Page 80 of 209

# **DM Beginner Girls 7 Year Olds**

	Comp	
Name	Team	S C O R E S
1 39.1	0	
JENNA NEIL	1154 IL	Judge 1 2 Diff Total Pass 1 9.8 9.7 0.0 19.50 Pass 2 9.8 9.8 0.0 19.60
2 37.8	0	
OLIVIA RATCLIFF	1174 OH	Judge 1 2 Diff Total Pass 1 9.7 9.5 0.0 19.20 Pass 2 9.3 9.3 0.0 18.60
TALIA SMALL	1158 IN	Judge 1 2 Diff Total Pass 1 9.5 9.3 0.0 18.80 Pass 2 9.6 9.4 0.0 19.00
3 37.1	0	
ALEXIS THOMPSON	1156 OK	Judge 1 2 Diff Total Pass 1 8.9 9.4 0.1 18.40 Pass 2 9.4 9.3 0.0 18.70
4 35.8	0	
OLIVIA HOLBROOK	1153 KY	Judge 1 2 Diff Total Pass 1 9.1 8.6 0.0 17.70 Pass 2 9.0 9.1 0.0 18.10
ELIZABETH CORNETT	1155 KY	Judge 1 2 Diff Total Pass 1 9.1 9.1 0.0 18.20 Pass 2 9.0 8.6 0.0 17.60
5 35.5	0	
FAITH LONDON	1169 OK	Judge 1 2 Diff Total Pass 1 8.9 8.9 0.0 17.80 Pass 2 8.9 8.8 0.0 17.70
6 35.3	0	
MACKENZIE MARTINEZ	1172 MO	Judge12DiffTotalPass 18.99.20.018.10Pass 28.58.70.017.20
7 35.0	0	
HOLLY BERMAN- CARTER	1171 MO	Judge 1 2 Diff Total Pass 1 8.7 9.4 0.0 18.10 Pass 2 8.2 8.7 0.0 16.90
8 34.4	0	
*SARAH CAMPBELL*	1157 KY	Judge 1 2 Diff Total Pass 1 8.6 8.7 0.0 17.30 Pass 2 8.5 8.6 0.0 17.10

2012 AAU JUNIOR OLYMPICS - T&T COMPETITION

# **Event Scores**

Page 81 of 209

# DM Beginner Girls 7 Year Olds

Name		Comp Team		S C	ORES		
9	32.40						
SEREN	A HOUSE	1173 MO	Judge Pass 1 Pass 2	1 8.1 7.9	2 Diff 8.5 0.0 7.9 0.0	Total 16.60 15.80	
10	20.90						
MACKI ELDER		1170 TX	Judge Pass 1 Pass 2	1 2.4 8.0	2 Diff 2.3 0.0 8.2 0.0	Total 4.70 16.20	

2012 AAU JUNIOR OLYMPICS - T&T COMPETITION

**Event Scores** 

Page 82 of 209

# DM Beginner Girls 8 Year Olds

	Comp	
Name	Team	S C O R E S
1 37.9	0	
HAILEY ELAM	1187	Judge 1 2 Diff Total Pass 1 9.7 9.7 0.0 19.40
	ОК	Pass 2 9.4 9.1 0.0 18.50
2 36.9	0	
GRACE LONGE	<b>Y</b> 1192	Judge 1 2 Diff Total Pass 1 9.5 9.4 0.0 18.90
	ОК	Pass 2 9.0 8.9 0.1 18.00
3 36.7	<b>'0</b>	
JORDAN	1190	Judge 1 2 Diff Total Pass 1 9.3 9.2 0.1 18.60
PITTMAN	ОК	Pass 2 9.0 9.1 0.0 18.10
4 35.9	0	
EMMA	1191	Judge 1 2 Diff Total Pass 1 9.5 9.3 0.0 18.80
LAROCHE	KY	Pass 2 8.6 8.5 0.0 17.10
5 35.1	.0	
JENNA	1185	Judge 1 2 Diff Total Pass 1 9.0 8.9 0.0 17.90
STREATER	ОК	Pass 2 8.6 8.5 0.1 17.20
6 33.9	0	
MICAH	1189	Judge 1 2 Diff Total Pass 1 8.5 8.6 0.0 17.10
WILLIAMS	MI	Pass 2 8.5 8.2 0.1 16.80
7 32.0	0	
ISABELLA	1188	Judge 1 2 Diff Total Pass 1 8.1 8.2 0.0 16.30
WEBSTER	MI	Pass 2 7.7 7.9 0.1 15.70
THE FOLLOWING	ARE SCRATCHES	
0.0	0	
<b>BE'AJAH</b>	1186	* * * * * S C R A T C H E D * * * * *
COOPER	MI	

2012 AAU JUNIOR OLYMPICS - T&T COMPETITION

**Event Scores** 

Page 83 of 209

# **DM Beginner Girls 9 Year Olds**

Team	S C O R E S
0	
1206	Judge 1 2 Diff Total Pass 1 9.7 9.6 0.0 19.30
ОН	Pass 2 9.4 9.8 0.0 19.20
0	
-	Judge 1 2 Diff Total
KY	Pass 1 9.5 9.3 0.0 18.80 Pass 2 9.8 9.8 0.0 19.60
0	
1208	Judge 1 2 Diff Total Pass 1 9.7 9.7 0.0 19.40
KY	Pass 2 9.6 9.3 0.0 18.90
0	
1226	Judge 1 2 Diff Total Pass 1 9.6 9.6 0.0 19.20
KY	Pass 2 9.4 9.5 0.0 18.90
0	
1203	Judge 1 2 Diff Total Pass 1 9.4 9.3 0.0 18.70
IL	Pass 2 9.5 9.7 0.0 19.20
0	
1223	Judge 1 2 Diff Total Pass 1 9.4 9.4 0.0 18.80
IL	Pass 2 9.3 9.5 0.0 18.80
0	
1225	Judge 1 2 Diff Total Pass 1 9.3 9.2 0.1 18.60
OK	Pass 2 9.3 9.3 0.0 18.60
0	
1204	Judge 1 2 Diff Total Pass 1 9.0 8.8 0.0 17.80
FL	Pass 2 9.1 9.1 0.0 18.20
0	
1221	Judge 1 2 Diff Total Pass 1 8.8 8.9 0.0 17.70
MI	Pass 2 9.0 9.0 0.2 18.20
0	
	0       1206         0       0         1227       KY         0       1227         KY       0         1208       KY         0       1226         KY       0         1203       IL         0       1223         IL       0         1223       IL         0       1225         OK       0         1204       FL         0       1221

2012 AAU JUNIOR OLYMPICS - T&T COMPETITION

**Event Scores** 

Page 84 of 209

# DM Beginner Girls 9 Year Olds

Name * <b>MYRA DAVIS</b> *	Comp Team 1220 KY	S         C         O         R         E         S           Judge         1         2         Diff         Total           Pass 1         9.3         9.2         0.0         18.50           Pass 2         8.6         8.7         0.0         17.30
11 35.7	0	
EMILY STOCKHOLM	1207 OK	Judge 1 2 Diff Total Pass 1 8.5 8.6 0.1 17.20 Pass 2 9.2 9.3 0.0 18.50
12 35.4	0	
TANA KORB	1222 OK	Judge 1 2 Diff Total Pass 1 8.7 8.9 0.0 17.60 Pass 2 8.9 8.8 0.1 17.80
13 35.30	0	
SKYANNE SLONE	1209 KY	Judge 1 2 Diff Total Pass 1 9.1 9.4 0.0 18.50 Pass 2 8.4 8.4 0.0 16.80
14 34.9	0	
ALLISON BAUM	1205 KY	Judge 1 2 Diff Total Pass 1 8.9 8.8 0.0 17.70 Pass 2 8.6 8.6 0.0 17.20
15 32.00	0	
KAYLA KUEHN	1224 TX	Judge 1 2 Diff Total Pass 1 8.6 8.4 0.0 17.00 Pass 2 7.5 7.5 0.0 15.00

2012 AAU JUNIOR OLYMPICS - T&T COMPETITION

**Event Scores** 

Page 85 of 209

# **DM Beginner Girls 10 Year Olds**

Name	Comp Team	SCORES
1 38.20	0	
*MAKENNA ATTEBERRY*	1239 IL	Judge 1 2 Diff Total Pass 1 9.6 9.4 0.0 19.00 Pass 2 9.8 9.4 0.0 19.20
2 36.30	0	
HALEY GLASS	1238 OK	Judge12DiffTotalPass 19.19.20.018.30Pass 29.08.90.118.00
3 35.40	0	
KAILYNN WEATHERSPOO N	1240 IL	Judge 1 2 Diff Total Pass 1 8.9 9.1 0.0 18.00 Pass 2 8.7 8.7 0.0 17.40

2012 AAU JUNIOR OLYMPICS - T&T COMPETITION

**Event Scores** 

Page 86 of 209

# DM Beginner Girls 11 Year Olds

	Comp	
Name	Team	SCORES
1 37.6	50	
RACHEL STOCKER	1252 OH	Judge 1 2 Diff Total Pass 1 9.4 9.0 0.0 18.40 Pass 2 9.5 9.7 0.0 19.20
2 37.2	20	
ALEXIS JAMISON	1251 KY	Judge 1 2 Diff Total Pass 1 9.1 9.2 0.0 18.30 Pass 2 9.5 9.4 0.0 18.90
THE FOLLOWING	ARE SCRATCHES	
0.0	00	
TAJAH JONES	1253 MI	* * * * * S C R A T C H E D * * * * *

2012 AAU JUNIOR OLYMPICS - T&T COMPETITION

July 27, 2012 4:09 pm

# **Event Scores**

Page 87 of 209

# DM Beginner Girls 12 Year Olds And Over

	Comp	
Name	Team	SCORES
THE FOLLOWIN	<u>G ARE SCRATCHES</u>	
0.	.00	
ABIGAIL	1264	
IDLMAN	OK	

2012 AAU JUNIOR OLYMPICS - T&T COMPETITION

**Event Scores** 

Page 88 of 209

# DM Beginner Boys 4 Year Olds And Under

	Comp	
Name	Team	S C O R E S
1 32.3	0	
CALLEN FREDA	1275	Judge 1 2 Diff Total Pass 1 8.4 8.5 0.0 16.90
	ОН	Pass 2 7.6 7.8 0.0 15.40
2 0.0	0	
ANTHONY	1277	Judge 1 2 Diff Total Pass 1 0.0 0.0 0.0 0.00
STEVENSON	MI	Pass 1         0.0         0.0         0.0         0.00           Pass 2         0.0         0.0         0.00         0.00
BRANDON	1276	Judge 1 2 Diff Total
HOUSE	МО	Pass 1 0.0 0.0 0.0 0.00 Pass 2 0.0 0.0 0.0 0.00

2012 AAU JUNIOR OLYMPICS - T&T COMPETITION

# **Event Scores**

Page 89 of 209

# DM Beginner Boys 7 - 8 Year Olds

Name		Comp Team	SCORES
1	36.8	0	
GUY BA	ILEY	1289 KY	Judge 1 2 Diff Total Pass 1 9.2 9.2 0.0 18.40 Pass 2 9.1 9.3 0.0 18.40
2	36.0	0	
JOSHUA HEFFNE		1288 OH	Judge 1 2 Diff Total Pass 1 9.0 9.3 0.0 18.30 Pass 2 8.8 8.9 0.0 17.70

2012 AAU JUNIOR OLYMPICS - T&T COMPETITION

July 27, 2012 4:09 pm

# **Event Scores**

Page 90 of 209

# DM Beginner Boys 11 Year Olds And Over

		Comp	
Name	,	Team	S C O R E S
1	34.50		
D'SEAN	N PARKER	1300 MI	Judge 1 2 Diff Total Pass 1 8.6 8.5 0.0 17.10 Pass 2 8.8 8.5 0.1 17.40

2012 AAU JUNIOR OLYMPICS - T&T COMPETITION

**Event Scores** 

Page 91 of 209

# DM Novice Girls 6 Year Olds And Under

	Comp	
Name	Team	S C O R E S
1 55.40		
CHAISE	1314	Judge 1 2 Diff Total Pass 1 8.7 8.5 0.5 17.70
BARDSHER	OK	Pass 2 8.8 8.9 0.6 18.30 Pass 3 9.8 9.6 0.0 19.40
2 54.90		
GRACE	1316	Judge 1 2 Diff Total Pass 1 9.3 9.3 0.5 19.10
BURGESS	KY	Pass 2 8.6 8.8 0.6 18.00 Pass 3 8.7 9.1 0.0 17.80
3 53.20		
ISABELLA HALL	1311	Judge 1 2 Diff Total Pass 1 9.1 9.5 0.0 18.60
MORRIS	FL	Pass 2 8.4 8.8 0.5 17.70 Pass 3 8.3 8.4 0.2 16.90
4 51.60		
JESSICA SMITH	1312	Judge 1 2 Diff Total Pass 1 9.1 9.0 0.0 18.10
0	ОК	Pass 2 8.0 7.9 0.5 16.40 Pass 3 8.5 8.5 0.1 17.10
5 43.10		
<b>GENNA CRAFTS</b>	1313	Judge 1 2 Diff Total Pass 1 8.6 8.5 0.5 17.60
01111110111111	TX	Pass 2 6.3 6.3 0.0 12.60 Pass 3 6.2 6.7 0.0 12.90
6 37.30		
ALEXIS	1315	Judge 1 2 Diff Total Pass 1 7.8 7.8 0.5 16.10
SMOTHERMON	TX	Pass 1 7.8 7.8 0.5 16.10 Pass 2 2.4 2.5 0.0 4.90 Pass 3 7.8 8.4 0.1 16.30

2012 AAU JUNIOR OLYMPICS - T&T COMPETITION

**Event Scores** 

Page 92 of 209

#### DM Novice Girls 7 Year Olds

	Comp	
Name	Team	S C O R E S
1 5	56.20	
MEGHAN MAHER	1330 KY	Judge 1 2 Diff Total Pass 1 9.3 9.1 0.1 18.50 Pass 2 9.1 9.2 0.5 18.80 Pass 3 9.2 9.1 0.6 18.90
2	55.00	
ZOE MERI	RIMAN 1332 IL	Judge12DiffTotalPass18.58.50.517.50Pass29.49.40.018.80Pass39.09.10.618.70
3	54.50	
RYLEE TH	OMAS 1327 IL	Judge12DiffTotalPass 18.48.50.717.60Pass 28.99.00.518.40Pass 39.29.30.018.50
4	54.40	
TARYN PHILLIPS	1328 OK	Judge12DiffTotalPass 19.29.20.018.40Pass 28.89.00.518.30Pass 38.58.60.617.70
5 4	53.50	
JAZZLYN S	<b>SMITH</b> 1331 TX	Judge12DiffTotalPass18.70.517.90Pass28.78.90.618.20Pass38.78.70.017.40
6 4	41.90	
BRANDI MOLINA	1329 TX	Judge12DiffTotalPass19.08.70.518.20Pass29.09.10.718.80Pass32.52.40.04.90

2012 AAU JUNIOR OLYMPICS - T&T COMPETITION

**Event Scores** 

Page 93 of 209

#### DM Novice Girls 8 Year Olds

	Comp	
Name	Team	S C O R E S
1 5'	7.60	
		Judge 1 2 Diff Total
JENNIFER S	UDE 1545 IL	Pass 1 9.4 9.3 0.6 19.30 Pass 2 9.0 9.3 0.6 18.90
		Pass 3 9.6 9.8 0.0 19.40
2 5'	7.40	
KENZIE WE	<b>ILER</b> 1347	Judge 1 2 Diff Total
	IL	Pass 1 9.7 9.8 0.0 19.50 Pass 2 9.2 9.1 0.5 18.80 Pass 3 9.1 9.4 0.6 19.10
2 5	( 00	1433 5 5.1 5.4 0.0 15.10
3 5	6.90	
AUTUMN	1345	Judge 1 2 Diff Total Pass 1 9.7 9.8 0.0 19.50
McDANIEL	ОК	Pass 2 9.1 9.1 0.5 18.70 Pass 3 9.2 8.9 0.6 18.70
4 5	6.50	
REESE	1344	Judge 1 2 Diff Total
WARCHOL	IJ44 IL	Pass 1 9.0 9.2 0.5 18.70 Pass 2 9.2 9.2 0.6 19.00
WARCHUL		Pass 3 9.4 9.4 0.0 18.80
5 5	6.40	
TATUM	1348	Judge 1 2 Diff Total Pass 1 9.4 9.3 0.5 19.20
OUTLAW	IL	Pass 2 9.0 9.2 0.6 18.80 Pass 3 9.3 9.1 0.0 18.40
6 5	6.00	
HALEY FEI	<b>FEL</b> 1367	Judge 1 2 Diff Total
HALEI FEN	KY KY	Pass 1 9.5 9.7 0.0 19.20 Pass 2 9.3 9.3 0.1 18.70
	1051	Pass 3 8.8 8.8 0.5 18.10 Judge 1 2 Diff Total
MACY	1371 KY	Pass 1 9.5 9.5 0.0 19.00
METCALF	KY	Pass 2 9.3 9.4 0.1 18.80 Pass 3 8.9 8.8 0.5 18.20
7 5	5.90	
<b>REMI DELO</b>		Judge 1 2 Diff Total
REMIT DELU	GA	Pass 1 9.8 9.7 0.0 19.50 Pass 2 9.0 9.0 0.5 18.50
		Pass 3 8.6 8.7 0.6 17.90 Judge 1 2 Diff Total
JUSTINE GR		Pass 1 8.3 8.5 0.5 17.30
	IN	Pass 2 9.2 9.4 0.6 19.20 Pass 3 9.7 9.7 0.0 19.40
8 5	5.50	
U J	0.00	

2012 AAU JUNIOR OLYMPICS - T&T COMPETITION

Page 94 of 209

# **Event Scores**

<b>DM Novice</b>	Girls 8	Year	Olds

Name SANIYAH ODEN	Comp Team 1349 TN	S         C         O         R         E         S           Judge         1         2         Diff         Total           Pass 1         8.9         9.0         0.5         18.40           Pass 2         9.2         9.3         0.0         18.50           Pass 3         9.2         9.3         0.1         18.60
9 55.30	0	
ANALESE MARTINEZ	1346 IL	Judge 1 2 Diff Total Pass 1 9.3 9.3 0.1 18.70 Pass 2 8.9 8.9 0.5 18.30 Pass 3 8.9 8.8 0.6 18.30
10 54.6	0	
MERCEDES ACKLIN	1368 OK	Judge12DiffTotalPass 18.68.80.517.90Pass 28.68.80.618.00Pass 39.29.50.018.70
11 54.40	0	
CAITLYN LOONEY	1362 OK	Judge 1 2 Diff Total Pass 1 9.2 9.1 0.2 18.50 Pass 2 8.8 8.6 0.5 17.90 Pass 3 8.6 8.8 0.6 18.00
12 54.20	0	
KARSON LOFTIN	1370 TX	Judge12DiffTotalPass 18.48.60.617.60Pass 28.99.20.018.10Pass 39.09.00.518.50
13 52.70	0	
RYLEIGH JOHNSON	1351 OH	Judge12DiffTotalPass 18.18.10.616.80Pass 28.78.70.517.90Pass 39.09.00.018.00
14 50.60	0	
SIERRA SWANSON	1364 OK	Judge12DiffTotalPass 19.29.50.018.70Pass 28.78.80.518.00Pass 37.06.90.013.90
15 47.7	0	
ASHLYN TABOR	1366 TX	Judge12DiffTotalPass 17.87.80.516.10Pass 28.08.10.616.70Pass 37.67.30.014.90
16 39.6	0	
ELIZABETH BIDEL	1369 TX	Judge12DiffTotalPass 18.58.40.517.40Pass 28.58.60.117.20Pass 32.62.40.05.00
17 19.8	0	

2012 AAU JUNIOR OLYMPICS - T&T COMPETITION

**Event Scores** 

Page 95 of 209

#### **DM Novice Girls 8 Year Olds**

	Comp	
Name	Team	SCORES
DELANEIGH	1363	Judge 1 2 Diff Total
DELANEIGH	1505	Pass 1 2.5 2.5 0.0 5.00
DODD	ТХ	Pass 2 2.5 2.5 0.0 5.00
		Pass 3 4.9 4.9 0.0 9.80

2012 AAU JUNIOR OLYMPICS - T&T COMPETITION

**Event Scores** 

Page 96 of 209

#### **DM Novice Girls 9 Year Olds**

Name         Team         S C O R E S           I         57.80         Section         1         2.046         1.0.6.6         1.0.7           CHLOE SCOTT         1383         Paral         1.0.2         0.04.6         1.0.2         0.04.6         1.0.2         0.04.6         1.0.2         0.04.6         1.0.2         0.04.6         1.0.2         0.04.6         1.0.2         0.00         1.0.2         0.0         1.0.2         0.0         1.0.2 <th1< th=""><th></th><th>Comp</th><th></th></th1<>		Comp	
CHLOE SCOTT       1383 OH       Dudge Pass 2       1 9,4       2 9,4       Diff 9,5       Diff 9,5 <th< th=""><th></th><th></th><th>S C O R E S</th></th<>			S C O R E S
CHILGE SCOTT       1303 OH       page 1 Page 3       9.4       9.4       9.4       0.6       0.7       13.50 13.60         2       57.60       ISABELLA KAYLOR       1382       Judge Page 3       1       2       Diff 13.40         3       56.90       Judge IA       1.2       Diff Page 3       9.4       9.4       0.6       1.341         3       56.90       Judge IA       9.2       9.0       0.6       1.4.70       1.4.0         4       56.70       Judge IA       9.4       9.4       0.6       1.5.0       1.4.0         4       56.70       Judge IA       9.4       9.4       0.5       1.6.0       1.5.0         4       56.70       Judge IA       9.4       0.5       1.5.0       1.5.0         4       56.50       Judge IA       2       Diff IA       Total IA       1.5.0         5       56.50       Judge IA       2       Diff IA       Total IA       1.5.0         6       55.10       Judge IA       2       Diff IA       Total IA       1.5.0         6       55.00       Judge IA       2       Diff IA       Diff IA       Diff IA       Diff IA       Diff IA <t< th=""><th>1 57.8</th><th>0</th><th></th></t<>	1 57.8	0	
Pass 3         9.9         9.7         0.0         13.60           2         57.60         Judge IL         2         Didge Didge IL         2         Didge Didg	CHLOE SCOTT	1383	
ISABELLA KAYLOR       1382 IL       Judge pass 3       1       2       Diff pass 3       Total pass 3         3       56.90         NALEA EVANS       1398       Judge IA       1       2       2.0       1.0       1.0       1.0         4       56.90       NALEA EVANS       1398       Judge IA       1       2.2       1.7       7.7       1.6       1.6       1.7       1.6       1.7       1.6       1.7       1.6       1.7       1.6       1.7       1.6       1.7       1.6       1.7       1.6       1.7       1.6       1.7       1.6       1.7       1.6       1.7       1.6       1.7       1.6       1.7       1.7       1.6       1.7       1.7       1.6       1.7       1.7       1.6       1.7       1.7       1.6       1.7 <t< th=""><th></th><th>OH</th><th></th></t<>		OH	
ISABELLA KAYLOR       1302       Pass 1       9.4       9.2       0.5       19.10         3       56.90       NALEA EVANS       1398       Judge       1       2       Diff       Total         MALEA EVANS       1398       Judge       1       2       Diff       Total         Malea       EVANS       1398       Judge       1       2       Diff       Total         Malea       Pass 3       9.3       9.4       0.5       18.70         Malea       Pass 3       9.3       9.4       0.5       19.20         Malea       Pass 3       9.3       9.4       0.5       19.20         Malea       Pass 3       9.3       9.4       0.5       19.20         Malea       Pass 1       9.2       9.5       19.20       19.20         Malea       Pass 3       9.3       9.4       0.5       19.20         Billinsky       II	2 57.6	0	
KAYLOR       L       Pass 2       9.1       9.4       0.6       19.40         3       56.90       NALEA EVANS       1398       Judge Pass 1       9.2       9.0       0.5       18.70         4       56.70       IA       Pass 2       9.4       0.5       16.70       Pass 1       9.2       9.0       0.5       18.70         4       56.70       Judge Pass 1       9.3       9.4       0.5       19.40       0.5       18.70         4       56.70       Judge OH       Pass 1       9.3       9.4       0.5       19.40       0.5       19.40         4       56.70       Judge OH       9.3       9.4       0.5       19.40       0.5       19.40         5       56.50       Judge OH       1.2       Diff       Total       Judge OH       1.2       Diff       Total         BILINSKY       I384       Judge OH       1.2       Diff       Total       Judge OH       1.2       Diff       Total         BLANKENSHIP       OK       Pass 3       9.1       2.0       Diff       Total       Pass 1       9.1       2.0       Diff       Total         BLANKENSHIP       OK       P	ISABELLA	1382	
NALEA EVANS       1398       Judge Pass 1       9.2       0.1       2       0.17       Total Pass 1         A       Pass 1       9.3       9.4       0.5       18.70         A       Judge Pass 2       9.4       9.5       0.5       18.70         A       Judge Depas 3       9.4       0.5       18.70         A       Judge OH       Judge 1       2       Diff       Total 19.20         Young       OH       Pass 2       9.0       9.4       0.5       19.20         S       56.50       S66.50       KATLYN IL       1384       Pass 1       9.2       9.3       9.4       0.5       19.20         S       56.510       S66.50       KATLYN IL       1384       Pass 1       9.2       9.3       9.6       0.7       18.80         6       55.10       Railey Blankkenship       1401       Judge 1       2       Diff       Total 19.60         Pass 1       9.1       2       Diff       Total 19.60       18.80         6       55.10       Pass 1       9.4       9.7       0.0       18.80         Railey Blankenship       OK       Pass 1       9.4       9.7       0.0	KAYLOR	IL	Pass 2 9.1 9.4 0.6 19.10
INALEA EVANS       1390 IA       Pass 1 Pass 2       9.4 9.3       9.2 9.3       9.6 9.6       0.0 0.0       18.70 18.70         4       56.70         ALLISON YOUNG       1400 OH       Judge Pass 1       1.2 9.3       Diff 9.4       Total 19.20         5       56.50         KATLYN BILINSKY       1384 IL       Judge Pass 2       9.2 9.2       0.1 9.2       19.20 9.5       19.20         6       55.10       Judge RAILEY BLANKENSHIP       1384 OK       Judge Pass 1       1.2 9.2       Diff 9.3       Total 18.80         6       55.10       Judge RAILEY Pass 2       9.1 9.3       9.0 9.3       0.7 9.3       18.80         7       55.00       Judge Pass 3       1.2 9.3       Diff 9.4       Total 17.60       Total 18.80         7       55.00       Judge Pass 3       9.3       9.4       0.0       18.70         8       54.60       Judge Pass 3       9.4       9.7       10.1       17.30         8       54.60       Judge Pass 3       9.0       9.0       0.5       18.10         9       51.30       Judge Pass 3       9.0       9.0       0.5       18.10         9       51.30       Pass 3       9.0	3 56.9	0	
IA         Pass 2         9.4         8.7         0.6         18.70           4         56.70           ALLISON YOUNG         1400 OH         Judge Pass 1         1         2         Diff Pass 1         Total 9.3         9.4         0.5         18.20           5         56.50         Fass 2         9.0         9.2         0.1         18.30           6         55.10         Judge Pass 1         1.2         Diff         Total 18.80           6         55.10         Judge Pass 2         1.2         Diff         Total 18.80           6         55.10         Judge Pass 1         1.2         Diff         Total 18.80           6         55.10         Judge Pass 1         2.0         Diff         Total 18.80           7         55.00         Judge Pass 1         9.1         9.0         0.7         18.80           7         55.00         Judge Pass 1         9.4         9.7         0.0         19.10           7         55.00         Judge OERTHER         9.4         9.7         0.0         19.10           8         54.60         Judge Pass 2         9.1         9.0         0.5         18.60           8 </td <td>NALEA EVANS</td> <td>1398</td> <td></td>	NALEA EVANS	1398	
ALLISON YOUNG       1400 OH       Judge Pass 1 Pass 3       1 9.3       2 9.4       Diff 0.5       Total 19.20         5       56.50         KATLYN BILINSKY       1384 IL       Judge Pass 1 Pass 1       1 9.2       2 9.3       0.5       1 9.00         6       55.10         RAILEY BLANKENSHIP       1401 OK       Judge Pass 3       1 9.2       2 9.3       0.6       1 8.00         7       55.00         CATIE OERTHER       1403 KY       Judge Pass 3       1 9.1       2 9.0       Diff 7       Total 19.00         8       54.60       Judge Pass 3       1 9.0       2 0.5       Diff 18.00         8       54.60         8       54.60       Judge Pass 3       1 9.0       2 0.5       Diff 18.00         9       51.30       Judge Pass 3       1 9.0       2 0.5       Diff 18.00         9       51.30       Judge Pass 3       1 9.0       2 0.5       Diff 18.00         9       51.30       Judge Pass 3       1 9.0       2 0.5       Diff 16.40         9       51.30       Pass 1 7.9       2.0       Diff 16.40         9       51.30       Pass 1 7.9       2.0       1 9.0       1 0.5       1		IA	Pass 2 9.4 8.7 0.6 18.70
ALLISON       1400       Pass 1       9.4       0.5       19.20         YOUNG       OH       Pass 3       9.6       9.6       0.0       19.20         5       56.50       KATLYN       1384       Judge       1       2       Diff       Total         BILINSKY       I       Item       Pass 2       9.2       9.3       0.5       19.00         6       55.10       Railey       1401       Judge       1       2       Diff       Total         BLANKENSHIP       OK       Pass 1       9.1       2.0       0.5       18.80         7       55.00       Cattle       No       Pass 1       9.1       2.0       Diff       Total         Pass 3       9.3       9.4       0.0       18.70       Pass 3       9.7       0.6       17.60         BLANKENSHIP       OK       Pass 1       9.1       2.0       Diff       Total         Pass 3       9.3       9.4       0.0       18.70       Pass 3       9.7       0.0       18.70         Pass 3       9.3       9.4       0.0       18.70       Pass 3       9.7       0.0       19.10         Pass 3	4 56.7	0	
Josef description       pass 3       9.6       9.6       0.0       19.20         5       56.50       Judge Pass 1       9.2       9.3       0.5       19.00         BILINSKY       IL       Pass 2       9.2       9.3       0.5       19.00         6       55.10       Pass 3       9.5       9.3       0.0       18.80         6       55.10       Pass 1       9.1       9.0       0.7       18.80         6       55.10       Pass 2       8.3       8.7       0.6       17.60         BLANKENSHIP       OK       Pass 2       8.3       8.7       0.6       17.60         7       55.00       Pass 1       9.4       9.7       0.0       18.70         7       55.00       Pass 2       8.5       8.7       0.1       17.30         8       54.60       Pass 3       9.1       9.0       0.5       18.60         8       54.60       Pass 1       9.0       9.0       18.50       18.50         9       51.30       Pass 2       9.1       9.0       0.5       18.60         9       51.30       Pass 1       7.0       9.0       0.5 <th1< td=""><td>ALLISON</td><td>1400</td><td></td></th1<>	ALLISON	1400	
$\begin{array}{c ccccccccccccccccccccccccccccccccccc$	YOUNG	ОН	
KATLYN       IJost       Pass 1       9.2       9.3       0.5       19.00         BILINSKY       IL       Pass 2       9.2       8.9       0.6       18.70         G       55.10       Pass 1       9.1       9.0       0.1       18.80         G       55.10       Judge       1       2       Diff       Total         BLANKENSHIP       OK       Pass 1       9.1       9.0       0.7       18.80         7       55.00       Pass 1       9.4       0.0       18.70         7       55.00       Judge       1       2       Diff       Total         OERTHER       1403       Judge       1       2       Diff       Total         9ass 3       9.3       9.4       0.0       18.70         7       55.00       Judge       1       2       Diff       Total         0ERTHER       KY       Pass 1       9.4       9.7       0.0       19.10         8       54.60       Pass 2       8.5       9.7       0.1       17.30         8       54.60       Pass 1       9.0       0.5       18.50         Pass 2       9.0	5 56.5	0	
$ \begin{array}{c ccccccccccccccccccccccccccccccccccc$	KATLYN	1384	
$\begin{array}{c ccccccccccccccccccccccccccccccccccc$	BILINSKY	IL	
KAILEY       1401       Pass 1       9.1       9.0       0.7       18.80         BLANKENSHIP       OK       Pass 2       8.3       8.7       0.6       17.60         7       55.00         CATIE OERTHER       1403 KY       Judge Pass 1       9.4       9.7       0.0       18.70         7       55.00       Judge OERTHER       1403 KY       Judge Pass 1       9.4       9.7       0.0       19.10         8       54.60       Judge Pass 3       9.1       9.0       0.5       18.60         8       54.60       Judge Pass 2       1       9.0       0.5       18.60         9       0K       Pass 2       9.1       9.0       0.5       18.60         9       0K       Pass 1       9.0       9.0       0.5       18.60         9       0K       Pass 1       9.0       9.0       0.5       18.50         9       0K       Pass 2       9.1       9.0       0.6       18.10         9       51.30       Pass 1       7.9       8.0       0.5       16.40         9       53.2       8.1       8.5       0.6       17.20	6 55.1	0	
$\begin{array}{c c c c c c c c c c c c c c c c c c c $	RAILEY		
$\begin{array}{c ccccccccccccccccccccccccccccccccccc$	BLANKENSHIP	ОК	
$\begin{array}{c ccccccccccccccccccccccccccccccccccc$	7 55.0	0	
OERTHER         KY         Pass 2 Pass 3         8.5 9.1         8.7 9.0         0.1 0.5         17.30 18.60           8         54.60         Judge         1         2         Diff         Total           ABIGAIL LADEN'9         1399 OK         Judge         1         2         Diff         Total           9         51.30         OK         Pass 1         9.0         0.0         18.10           ASHLEY KRESTA         1387 TX         Judge         1         2         Diff         Total	CATIE	1403	
ABIGAIL LADEN'9       1399 OK       Judge Pass 1 Pass 2 Pass 2 Pass 2 Pass 3       1 9.0       2 9.0       Diff 0.5       Total 18.50         9       51.30         ASHLEY KRESTA       1387 TX       Judge Pass 1 Pass 1       1 2 7.9       2 8.0       Diff 8.0       Total 18.00	OERTHER	KY	
AbigAil LADEN'9 $1397$ $Pass 1$ $9.0$ $9.0$ $0.5$ $18.50$ Pass 2 $9.1$ $9.0$ $0.0$ $18.10$ Pass 3 $8.6$ $8.8$ $0.6$ $18.00$ 9       51.30         ASHLEY KRESTA $1387$ $Judge 1$ $2$ Diff Total Pass 1         Pass 2 $8.1$ $8.5$ $0.6$ $17.20$	8 54.6	0	
LADEN'9     OK     Pass 2 Pass 3     9.1 8.6     9.0 8.6     0.0 8.8     18.10 18.00       9     51.30       ASHLEY KRESTA     1387 TX     Judge Pass 1 Pass 1     1 7.9 8.0     2 0.5 16.40	ABIGAIL		
ASHLEY         1387         Judge         1         2         Diff         Total           KRESTA         TX         Pass 1         7.9         8.0         0.5         16.40	LADEN'9	OK	
ASHLEY         1307         Pass 1         7.9         8.0         0.5         16.40           KRESTA         TX         Pass 2         8.1         8.5         0.6         17.20	9 51.3	0	
KRESTA TX Pass 2 8.1 8.5 0.6 17.20	ASHLEY	1387	
	KRESTA	TX	Pass 2 8.1 8.5 0.6 17.20

2012 AAU JUNIOR OLYMPICS - T&T COMPETITION

# **Event Scores**

Page 97 of 209

#### **DM Novice Girls 9 Year Olds**

Name	Comp Team	SCORES
10 50	0.20	
AMBER COR	2 <b>K</b> 1385 TX	Judge12DiffTotalPass 18.48.30.517.20Pass 28.08.20.616.80Pass 37.98.20.116.20
11 49	0.60	
AUBREY CARTER	1386 TX	Judge12DiffTotalPass 18.07.70.516.20Pass 27.77.70.616.00Pass 38.78.70.017.40
12 28	3.80	
KIERSTIN CARTER	1402 TX	Judge12DiffTotalPass 18.58.70.017.20Pass 20.00.00.00.00Pass 35.65.40.611.60

2012 AAU JUNIOR OLYMPICS - T&T COMPETITION

# **Event Scores**

Page 98 of 209

#### DM Novice Girls 10 Year Olds

Name	Team	SCORES
l 58.4	40	
KATIE GRIER	1434	Judge 1 2 Diff Total Pass 1 9.4 9.3 0.5 19.20
	ОН	Pass 2 9.8 9.5 0.5 19.80 Pass 3 9.7 9.7 0.0 19.40
2 58.	00	
GRACE	1418	Judge 1 2 Diff Total Pass 1 9.5 9.4 0.5 19.40
WILLIAMS	IL	Pass 2 9.5 9.5 0.7 19.70 Pass 3 9.6 9.3 0.0 18.90
SHANNON	1414	Judge 1 2 Diff Total Pass 1 9.5 9.3 0.5 19.30
LONEY	IA	Pass 2 9.4 9.4 0.6 19.40 Pass 3 9.5 9.8 0.0 19.30
3 57.	30	
ALISON HU	1431	Judge 1 2 Diff Total Pass 1 9.7 9.4 0.0 19.10
	GA	Pass 2 9.5 9.4 0.5 19.40 Pass 3 8.9 9.3 0.6 18.80
4 56.	30	
RILEY	1433	Judge 1 2 Diff Total Pass 1 9.2 9.1 0.5 18.80
BLALOCK	OK	Pass 2 9.2 8.8 0.6 18.60 Pass 3 9.5 9.4 0.0 18.90
5 56.	10	
ALEXA WESLI	E <b>Y</b> 1416	Judge 1 2 Diff Total Pass 1 9.5 9.5 0.1 19.10
	KY	Pass 2 8.5 8.8 0.5 17.80 Pass 3 9.2 9.4 0.6 19.20
5 56.	00	
CEDAR	1429	Judge 1 2 Diff Total Pass 1 9.3 9.0 0.5 18.80
STEWART	OK	Pass 2 9.2 9.0 0.6 18.80 Pass 3 9.2 9.2 0.0 18.40
7 54.	80	
MACALAH	1417	Judge 1 2 Diff Total Pass 1 8.8 8.8 0.5 18.10
TURNER	ОК	Pass 29.18.90.618.60Pass 39.09.10.018.10
8 38.4	40	
AVERY	1415	Judge 1 2 Diff Total Pass 1 1.6 1.5 0.0 3.10
STEPHENS	ОК	Pass 2         8.4         9.0         0.5         17.90           Pass 3         8.4         8.4         0.6         17.40
9 32.	90	

2012 AAU JUNIOR OLYMPICS - T&T COMPETITION

**Event Scores** 

Page 99 of 209

#### DM Novice Girls 10 Year Olds

	Comp	
Name	Team	SCORES
TANIA FLORES	1432 TX	Judge12DiffTotalPass 17.87.60.515.90Pass 28.38.60.117.00Pass 30.00.00.00
10 18.0	0	
JEAN-MARIE MARTIN	1430 TX	Judge 1 2 Diff Total Pass 1 0.0 0.0 0.0 0.00 Pass 2 8.2 8.2 0.6 17.00 Pass 3 0.5 0.5 0.0 1.00

2012 AAU JUNIOR OLYMPICS - T&T COMPETITION

**Event Scores** 

Page 100 of 209

#### DM Novice Girls 11 Year Olds

Name         Team         S C O R E S           I         57.30         57.30           EMMA FISHER         1445 $\frac{1000}{Pace 2}$ 9.4         9.2         0.5         12.20           2         56.50         STEPHANIE         1466 $\frac{1}{Pace 3}$ 9.3         0.5         12.20           3         56.40         SKYLAR         1466 $\frac{1}{Pace 3}$ 9.3         0.5         12.20           3         56.40         SKYLAR         1446 $\frac{1}{Pace 3}$ 9.3         0.5         12.20           4         55.80         Strunk         KY $\frac{1}{Pace 3}$ 9.3         0.5         12.40           5         55.70         IL $\frac{9000}{Pace 3}$ 9.4         9.5         13.30           6         55.50         IL $\frac{9000}{Pace 3}$ 9.4         9.2         0.6         13.20           7         55.10         IL $\frac{9000}{Pace 3}$ 9.2         0.6         13.20           8         54.50         IL $\frac{9000}{Pace 3}$ 9.2         0.6         14.20           6         55.50         IL $\frac{9000}{Pace 3}$			Comp	
EMMA FISHER         1445 KY         Judge Pass 3         1         2         Diff Pass 3         0.5         0.5         19.20 Pass 3         0.5         0.5         19.20 Pass 3         0.7         19.20 Pass 3         19.20 Pass 3 <th19.20 Pass 4         19.20 Pass 4         19.</th19.20 	Name			S C O R E S
$ \begin{array}{c c c c c c c c c c c c c c c c c c c $	1	57.30		
Pass 3       9.3       9.3       0.7       19.30         2       56.50       STEPHANIE       1466       Judge       1       2       Diff       Total         BILINSKY       IL       Pass 3       9.2       9.3       0.7       19.30         3       56.40       SKYLAR       1446       Judge       1       2       Diff       Total         4       55.80       EMMA STEINER       1446       Judge       1       2       Diff       Total         9       5       55.80       IL       Pass 3       9.4	EMMA	FISHER		
STEPHANIE BILINSKY         1466 IL         Judge pass 3         1         2         Diff pass 3         Total pass 3           3         56.40           SKYLAR STRUNK         1446 KY         Judge pass 3         1         2         Diff pass 3         Total pass 3           4         55.80         Judge pass 3         1         2         Diff pass 3         Total pass 3           5         55.80         Judge pass 3         1         2         Diff pass 3         Total pass 3           6         55.80         Judge pass 3         1         2         Diff pass 3         Total pass 3           6         55.70         Judge pass 3         1         2         Diff pass 3         Total pass 3           6         55.70         Judge pass 3         1         2         Diff pass 3         Total pass 3           6         55.50         Judge pass 3         1         2         Diff pass 3         Total pass 3           7         55.10         Judge pass 3         1         2         Diff pass 3         Total pass 3           8         54.50         Judge pass 3         1         2         Diff pass 3         Total pass 3           8         54.50         Judge			KY	
SIEPHANE         1400         pess 1         9.2         9.3         0.7         19.20           BILINSKY         IL         Pess 3         9.6         9.1         0.0         16.60           3         56.40         SKYLAR         1446         Dadge         1         2         Diff         Total           STRUNK         KY         Pess 3         9.7         9.4         0.0         19.50           4         55.80         Pess 3         9.1         2.2         Diff         Total           4         55.80         IL         Pess 3         9.1         2.4         0.5         19.30           5         55.70         IL         Pess 3         9.1         2.5         19.30           6         55.50         IL         Pess 3         9.1         2.0         11.20         10.00           6         55.50         IL         Pess 3         9.2         0.2         19.30         19.30           7         55.10         IL         Pess 3         9.2         0.6         16.60           8         54.50         Pess 3         9.2         0.6         18.40           8         54.50         Pes	2	56.50		
BILINSKY         IL         Pass 2 Pass 3         9.0         9.0         9.0         9.0         1         0.0         18.00           3         56.40           SKYLAR         1446         Judge Pass 3         9.7         9.8         0.0         19.0         19.0         19.0           4         55.80         Pass 3         9.4         9.4         9.4         9.4         9.5         19.3         19.	STEPH	ANIE	1466	
SKYLAR STRUNK       1446 KY       Judge Pass 1       1 9.7       2 9.8       Diff 9.2       Total 19.50         4       55.80       Judge IL       1 Pass 1       2 9.4       9.4       0.5       18.40         5       55.80       Judge IL       1 Pass 2       2 9.4       0.6       19.30       19.30         5       55.70       KARLEE CAMMARATA       1448       Judge Pass 3       1 9.4       2 9.4       Diff 9.4       Total 19.30         6       55.70       Judge IL       1 Pass 1       2 9.4       Diff 9.4       Total 19.00         6       55.70       Judge CAMMARATA       1 Pass 1       9.4       9.4       0.6       16.60         6       55.50       Judge CAMMARATA       1 Pass 1       9.3       0.0       19.00         6       55.50       Judge IL       9.3       9.2       0.6       18.40         7       55.10       Judge Pass 3       9.3       0.0       18.40         7       55.10       Judge Pass 3       9.4       9.7       0.0       18.40         8       54.50       Judge Pass 3       9.4       9.7       0.0       18.40         8       54.50       Pass 3	BILINS	KY	IL	Pass 2 9.0 9.0 0.6 18.60
$\begin{array}{c ccccccccccccccccccccccccccccccccccc$	3	56.40		
STRUNK         KY         Pass 2 Pass 3         9.1 8.9         9.1 9.1         0.5 8.9         18.60 9.1           4         55.80           EMMA STEINER IL         1449 IL         Judge Pass 2 Pass 3         1 9.4         2.0 9.4         Total 19.4           5         55.70         KARLEE CAMMARATA         1448 OH         Judge Pass 1         1 9.4         2.0 9.1         1 9.4         2.0 9.1         1 9.4         2.0 9.1         1 9.4         2.0 9.1         1 9.1         2.0 13.00           6         55.70         Judge IL         1 Pass 1         2.0 9.1         0.6         1 9.3         2.0 9.5         1 0.6         1 9.3         2.0 9.5         1 9.5         1 9.2         0.5         1 9.5         1 9.2         1 9.1         1 9.2         1 9.1         1 9.2         1 9.1         1 9.2         1 9.1         1 9.2         1 9.2 <th1 9.2         <th1 9.2         <th1 9.2<td>SKYLA</td><td>R</td><td>1446</td><td></td></th1 </th1 </th1 	SKYLA	R	1446	
EMMA STEINER       1449 IL       Judge Pass 1       1       2       Diff 0.5       Total 19.00 17.50         5       55.70         KARLEE CAMMARATA       1448       Judge Pass 1       1.       2       Diff Total         6       55.50         REAGAN PETITT       1450       Judge Pass 1       9.2       9.5       1.       1.       1.       1.       1.       1.       1.       0.       1.       <	STRUN	K	KY	Pass 2 9.1 9.2 0.1 18.40
EMINIA STEINER       1449 IL       Pass 1 Pass 2       9.4 9.1       9.3 9.3       0.6 9.5       19.30 19.00         5       55.70         KARLEE CAMMARATA       1448 OH       Judge Pass 1       1 8.1       2 7.9       Diff 0.6       Total 16.60         6       55.50       Judge IL       1 Pass 1       2.9       Diff 9.5       Total 19.00         6       55.50       Judge IL       1 Pass 1       2.2       Diff 9.00       Total 18.00         7       55.10       Judge Pass 3       9.3       9.2       0.5       19.00         7       55.10       Judge Pass 3       9.1       9.0       0.0       18.10         7       55.10       Judge Pass 3       9.1       9.0       1.0       19.0         8       54.50       Judge Pass 1       9.4       9.7       0.0       19.10         8       54.50       Judge Pass 2       1       2       Diff Pass 1       7.0.0       19.10         9       54.30       Pass 2       8.7       9.2       0.6       18.40         9       54.30       Pass 2       8.7       9.0       0.5       18.00         9       54.30       Pass 1       8	4	55.80		
$\begin{array}{c ccccccccccccccccccccccccccccccccccc$	EMMA	STEINER	1449	
$\begin{array}{c ccccccccccccccccccccccccccccccccccc$			IL	
KARLEE       1440       Pass 1       8.1       7.9       0.6       16.60         CAMMARATA       OH       Pass 2       9.5       0.6       19.30         6       55.50       Image       1       2       Diff       Total         REAGAN PETITT       1450       Judge       1       2       Diff       Total         Pass 1       9.3       9.2       0.5       19.00       18.10         7       55.10       Image       1       2       Diff       Total         8 BRITTANY       1447       Judge       1       2       Diff       Total         8 BRITTANY       1447       Judge       1       2       Diff       Total         8 BRITTANY       1447       Judge       1       2       Diff       Total         9 ass 3       9.1       9.0       0.0       18.10         8 BRITTANY       1443       Pass 1       9.4       9.7       0.0       19.10         9 ass 2       8.6       6.8       9.0       0.6       18.40         8 Diff       54.50       Pass 1       9.1       9.2       0.0       18.30         9 ass 3       8.7	5	55.70		
$ \begin{array}{c c c c c c c c c c c c c c c c c c c $	KARLE	E		
$\begin{array}{c ccccccccccccccccccccccccccccccccccc$	CAMM	ARATA	ОН	
Pass 1       9.3       9.2       0.5       19.00         Pass 2       8.8       9.0       0.6       18.40         Pass 3       9.1       9.0       0.0       18.10         7       55.10         *BRITTANY GILLIAM*       1447 KY       Judge Pass 1       9.4       9.7       0.0       19.10         8       54.50         9.4       9.7       0.0       18.40         8       54.50         9.4       9.7       0.0       18.40         8       54.50          9.1       9.2       0.6       18.40         9       54.50                 9       54.50                  9       54.50                  9       54.30	6	55.50		
Pass 3       9.1       9.0       0.0       18.10         7       55.10         *BRITTANY       1447       Judge       1       2       Diff       Total         8       54.50       ANNIE MARTIN       1463       Judge       1       2       Diff       Total         8       54.50       Judge       1       2       Diff       Total         8       54.50       Judge       1       2       Diff       Total         9       54.30       Judge       1       2       Diff       Total	REAGA	N PETITT		
$\begin{array}{c ccccccccccccccccccccccccccccccccccc$			IL	
$\begin{array}{c ccccccccccccccccccccccccccccccccccc$	7	55.10		
GILLIAM*       KY       Pass 2 Pass 3       8.6 8.9       8.9       0.1 0.6       17.60 18.40         8       54.50       Judge       1       2       Diff       Total         ANNIE MARTIN       1463 OK       Judge       1       2       Diff       Total         9       54.30       OK       Pass 2       8.7       8.8       0.5       18.00         9       54.30       Judge       1       2       Diff       Total         9       54.30       Judge       1       2       Diff       Total         9       54.30       Judge       1       2       Diff       Total         9ass 1       8.8       8.5       0.5       17.80         9ass 2       8.3       8.4       0.7       17.40	<b>*BRITT</b>	ANY	1447	
$\begin{array}{c ccccccccccccccccccccccccccccccccccc$	GILLIA	M*	KY	Pass 2 8.6 8.9 0.1 17.60
ANNIE MARTIN       Pass 1       9.1       9.2       0.0       18.30         OK       Pass 2 $8.7$ $8.8$ $0.5$ $18.00$ Pass 3 $8.7$ $9.0$ $0.5$ $18.20$ 9       54.30         VANESSA       1465       Judge       1       2       Diff       Total         Pass 1 $8.8$ $8.5$ $0.5$ $17.80$ FVANS       OH       Pass 2 $8.3$ $8.4$ $0.7$ $17.40$	8	54.50		
OK Pass 2 8.7 8.8 0.5 18.00 Pass 3 8.7 9.0 0.5 18.20 9 54.30 VANESSA 1465 Judge 1 2 Diff Total Pass 1 8.8 8.5 0.5 17.80 Pass 2 8.3 8.4 0.7 17.40	ANNIE	MARTIN		
VANESSA         1465         Judge         1         2         Diff         Total           Pass 1         8.8         8.5         0.5         17.80           FVANS         OH         Pass 2         8.3         8.4         0.7         17.40			OK	Pass 2 8.7 8.8 0.5 18.00
VANESSA         1403         Pass 1         8.8         8.5         0.5         17.80           FVANS         OH         Pass 2         8.3         8.4         0.7         17.40	9	54.30		
EVANS         OH         Pass 2         8.3         8.4         0.7         17.40           Pass 3         9.6         9.5         0.0         19.10				Pass 1 8.8 8.5 0.5 17.80
	EVANS		ОН	

2012 AAU JUNIOR OLYMPICS - T&T COMPETITION

**Event Scores** 

Page 101 of 209

#### DM Novice Girls 11 Year Olds

Name	Comp Team	SCORES
10	53.70	
MARLENA MORIS	1464 TN	Judge12DiffTotalPass 18.88.80.518.10Pass 28.48.50.117.00Pass 39.49.20.018.60
11	50.00	
*FAITH ZARRICK <sup>3</sup>	1461 * MO	Judge12DiffTotalPass 18.48.50.517.40Pass 27.88.00.115.90Pass 38.18.60.016.70
12	49.20	
KAYLA HANOVER	1462 TX	Judge12DiffTotalPass 18.08.20.516.70Pass 27.37.70.115.10Pass 38.68.80.017.40

2012 AAU JUNIOR OLYMPICS - T&T COMPETITION Event Scores

Page 102 of 209

# DM Novice Girls 12 Year Olds

	Comp	
Name	Team	S C O R E S
1 58.9	0	
*AMANDA BACK*	1480 KY	Judge 1 2 Diff Total Pass 1 9.8 9.9 0.0 19.70 Pass 2 9.5 9.4 0.7 19.60 Pass 3 9.6 9.5 0.5 19.60
2 55.6	0	
ALLISON CUDD	1477 OK	Judge12DiffTotalPass 19.29.10.518.80Pass 28.98.90.017.80Pass 39.39.10.619.00
3 54.9	0	
*GRACE CONLEY*	1481 KY	Judge12DiffTotalPass 19.19.20.018.30Pass 29.09.20.118.30Pass 38.88.90.618.30
4 54.5	0	
KIOWA LEE	1482 OK	Judge12DiffTotalPass 19.39.40.218.90Pass 28.78.70.517.90Pass 38.68.60.517.70
5 53.7	0	
ASHLEIGH PEVEAR	1478 TX	Judge12DiffTotalPass 18.88.80.618.20Pass 28.88.50.517.80Pass 38.88.90.017.70
6 51.6	0	
ASHLEY SHARP	1479 TX	Judge12DiffTotalPass 18.38.10.617.00Pass 28.38.40.517.20Pass 38.68.80.017.40

2012 AAU JUNIOR OLYMPICS - T&T COMPETITION

**Event Scores** 

Page 103 of 209

#### DM Novice Girls 13 - 14 Year Olds

	Comp	
Name	Team	S C O R E S
1 57.0	60	
CAMDEN	1495	Judge 1 2 Diff Total Pass 1 9.3 9.1 0.6 19.00
SHIPLEY	IL	Pass 2 9.5 9.5 0.7 19.70 Pass 3 9.4 9.5 0.0 18.90
2 56.9	90	
KATIE ARNET	<b>T</b> 1500	Judge 1 2 Diff Total Pass 1 9.4 9.3 0.7 19.40
	KY	Pass 2 8.9 9.2 0.6 18.70 Pass 3 9.5 9.3 0.0 18.80
3 56.2	20	
ALEXZANDRE	<b>A</b> 1499	Judge 1 2 Diff Total Pass 1 9.7 9.4 0.0 19.10
IZZARD	IL	Pass 2 9.3 9.1 0.5 18.90 Pass 3 8.7 8.9 0.6 18.20
4 55.2	10	
KIMBERLY	1494	Judge 1 2 Diff Total Pass 1 9.6 9.3 0.0 18.90
QUARY	OK	Pass 2 9.3 9.3 0.5 19.10 Pass 3 8.2 8.3 0.6 17.10
5 54.	70	
HANNA	1498	Judge 1 2 Diff Total Pass 1 8.7 9.1 0.1 17.90
ZANCHO	IL	Pass 2 8.8 9.0 0.5 18.30 Pass 3 8.7 9.2 0.6 18.50
6 53.9	90	
HANNA	1496	Judge 1 2 Diff Total Pass 1 9.4 8.9 0.0 18.30
FLETCHER	OK	Pass 2 8.7 8.6 0.5 17.80 Pass 3 8.7 8.5 0.6 17.80
7 52.4	40	
ALLISON	1497	Judge 1 2 Diff Total Pass 1 8.9 9.0 0.1 18.00
RHODES	OK	Pass 1 8.9 9.0 0.1 18.00 Pass 2 8.4 8.9 0.5 17.80 Pass 3 8.1 7.9 0.6 16.60
8 52.	30	
ALLISON	1493	Judge 1 2 Diff Total Pass 1 8.9 9.1 0.2 18.20
BUSSEY	ОК	Pass 2 8.4 8.8 0.0 17.20 Pass 3 8.0 8.3 0.6 16.90

\_

2012 AAU JUNIOR OLYMPICS - T&T COMPETITION

**Event Scores** 

Page 104 of 209

### DM Novice Girls 15 Year Olds And Over

	Comp	
Name	Team	S C O R E S
1	50.00	
LAKEN PUCKET	1511 <b>F</b> TN	Judge12DiffTotalPass 18.89.20.018.00Pass 28.58.70.117.30Pass 36.97.30.514.70

2012 AAU JUNIOR OLYMPICS - T&T COMPETITION

**Event Scores** 

Page 105 of 209

# DM Novice Boys 6 Year Olds And Under

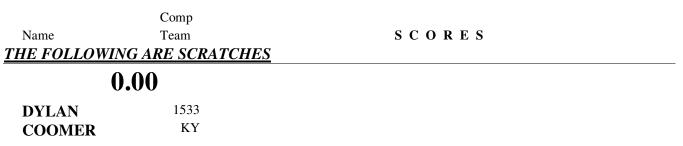
	Comp	
Name	Team	S C O R E S
1	54.30	
DEVIN WYNGAN	1522 NT FL	Judge12DiffTotalPass 19.09.50.018.50Pass 28.68.80.517.90Pass 38.69.20.117.90

2012 AAU JUNIOR OLYMPICS - T&T COMPETITION

Page 106 of 209

# **Event Scores**

DM Novice Boys 7 - 8 Year Olds



2012 AAU JUNIOR OLYMPICS - T&T COMPETITION

**Event Scores** 

Page 107 of 209

# DM Novice Boys 9 - 10 Year Olds

		Comp						
Name		Team		S C	O R	ΕS		
1 KADEN	54.20 THAYES	1544	Judge Pass 1	9.2	2 I 9.3	Diff 0.0	Total 18.50	
		OK	Pass 2 Pass 3	9.0 8.6	9.1 8.4	0.1 0.5	18.20 17.50	

2012 AAU JUNIOR OLYMPICS - T&T COMPETITION Event Scores

Page 108 of 209

# DM Intermediate Girls 8 Year Olds And Under

	Comp	
Name	Team	S C O R E S
1 58.90		
KIRA RICHARDS	1562 IL	Judge 1 2 Diff Total Pass 1 9.4 9.5 0.5 19.40 Pass 2 9.5 9.7 0.6 19.80 Pass 3 9.5 9.5 0.7 19.70
2 57.70		
JAEDYN STONEROCK	1557 ОН	Judge12DiffTotalPass 19.39.20.619.10Pass 29.39.40.719.40Pass 39.39.30.619.20
3 56.90		
KENDALL BURGESS	1556 KY	Judge12DiffTotalPass 19.49.30.619.30Pass 29.09.00.618.60Pass 39.19.20.719.00
4 56.40	1	
FAITH DEACETIS	1561 IL	Judge12DiffTotalPass 19.29.00.518.70Pass 29.09.00.718.70Pass 39.29.20.619.00
5 55.30		
ADDISON OTTO	1558 IL	Judge12DiffTotalPass 18.78.80.618.10Pass 28.99.20.518.60Pass 39.09.00.618.60
6 54.90		
KASSIDY BURKE	1559 KY	Judge12DiffTotalPass 19.08.80.718.50Pass 28.78.40.617.70Pass 39.28.90.618.70
7 54.20		
KENDALL KIZARR	1560 OK	Judge12DiffTotalPass 18.48.40.517.30Pass 29.19.10.618.80Pass 38.78.80.618.10
8 41.20		
AUDREY GOOD	1555 ОК	Judge12DiffTotalPass 18.78.70.517.90Pass 28.88.70.618.10Pass 32.62.60.05.20

2012 AAU JUNIOR OLYMPICS - T&T COMPETITION

Page 109 of 209

# **Event Scores**

<b>DM Intermediate Girl</b>	s 9 - 10	Year Olds
-----------------------------	----------	-----------

	Comp	
Name	Team	S C O R E S
1 58.1	10	
JADEN NOBLE	1577	Judge 1 2 Diff Total Pass 1 9.3 9.4 0.6 19.30
	KY	Pass 2 9.2 9.6 0.6 19.40 Pass 3 9.6 9.2 0.6 19.40
BROOKLYN	1576	Judge 1 2 Diff Total Pass 1 9.5 9.4 0.6 19.50
ROCHET	KY	Pass 2 9.1 9.5 0.6 19.20 Pass 3 9.4 9.3 0.7 19.40
2 57.4	10	
JESSICA	1599	Judge 1 2 Diff Total Pass 1 9.3 9.4 0.6 19.30
MARANT	FL	Pass 2 9.3 9.3 0.6 19.20 Pass 3 9.2 9.2 0.5 18.90
3 57.1	10	
ALLISON	1595	Judge 1 2 Diff Total Pass 1 9.0 9.1 0.6 18.70
BARBER	ОН	Pass 2 9.3 9.4 0.7 19.40 Pass 3 9.1 9.3 0.6 19.00
4 56.8	30	
OLIVIA HADLE	<b>Y</b> 1597	Judge 1 2 Diff Total Pass 1 9.4 9.5 0.7 19.60
	IL	Pass 2 9.0 9.1 0.6 18.70 Pass 3 9.0 8.9 0.6 18.50
NAKIYA	1578	Judge 1 2 Diff Total Pass 1 9.4 9.5 0.6 19.50
MOSTELLA	TN	Pass 2 9.3 9.1 0.6 19.00 Pass 3 9.0 8.7 0.6 18.30
5 56.7	70	
AMBER	1594	Judge 1 2 Diff Total Pass 1 9.4 9.2 0.6 19.20
RUSSELL	ОН	Pass 2 8.8 8.7 0.6 18.10 Pass 3 9.6 9.2 0.6 19.40
6 55.9	0	
JACLYN	1600	Judge 1 2 Diff Total Pass 1 9.0 8.8 0.6 18.40
BARTHELME	IL	Pass 2 9.1 8.7 0.6 18.40 Pass 3 9.2 9.2 0.7 19.10
<b>RAVEN FITTS</b>	1573	Judge 1 2 Diff Total Pass 1 9.2 9.2 0.5 18.90
	TN	Pass 2 8.9 9.0 0.5 18.40 Pass 3 8.9 9.1 0.6 18.60
7 55.8	80	
CAMERON	1602	Judge 1 2 Diff Total Pass 1 9.5 9.3 0.5 19.30
STEWART	OK	Pass 2 8.9 8.6 0.6 18.10 Pass 3 8.9 8.9 0.6 18.40

2012 AAU JUNIOR OLYMPICS - T&T COMPETITION Event Scores

Page 110 of 209

# DM Intermediate Girls 9 - 10 Year Olds

Name <b>ISABEL</b>	Comp Team 1582	SCORES Judge 1 2 Diff Total
VINCENT	IL	Pass 1       9.1       9.1       0.5       18.70         Pass 2       9.3       9.0       0.6       18.90         Pass 3       8.9       8.7       0.6       18.20
8 55.2	0	
JILLIAN KRAWTZ	1581 TX	Judge12DiffTotalPass 18.98.80.518.20Pass 28.99.00.618.50Pass 39.08.90.618.50
9 55.1	0	
*ELLIE HOUSER*	1575 IL	Judge         1         2         Diff         Total           Pass 1         8.9         8.8         0.5         18.20           Pass 2         8.9         9.2         0.6         18.70           Pass 3         8.7         8.9         0.6         18.20
10 54.7	•	
HALLI CAUDILI	1596 KY	Judge         1         2         Diff         Total           Pass 1         8.8         8.7         0.6         18.10           Pass 2         9.3         9.1         0.6         19.00           Pass 3         8.6         8.3         0.7         17.60
11 52.6	0	
GRACIE PENA	1593 TX	Judge 1 2 Diff Total Pass 1 8.5 8.4 0.5 17.40 Pass 2 8.9 8.8 0.7 18.40 Pass 3 8.3 7.9 0.6 16.80
12 52.2	0	
MCKENZI WHITEHEAD	1579 IL	Judge12DiffTotalPass 18.78.50.617.80Pass 28.88.70.618.10Pass 38.07.80.516.30
13 52.0	0	
JORDYN DODD	1574 TX	Judge12DiffTotalPass 18.48.10.517.00Pass 28.58.20.517.20Pass 38.48.80.617.80
14 40.4	0	
ALEXIS CLARK	1580 IA	Judge12DiffTotalPass 19.39.30.519.10Pass 28.68.60.517.70Pass 31.41.70.53.60
THE FOLLOWING		
0.0	-	
CIERRA COOMER	1601 KY	* * * * * S C R A T C H E D * * * * *

2012 AAU JUNIOR OLYMPICS - T&T COMPETITION

July 27, 2012 4:09 pm

## **Event Scores**

Page 111 of 209

#### DM Intermediate Girls 9 - 10 Year Olds

	Comp	
Name	Team	SCORES
EMILIA	1598	* * * * * SCRATCHED * * * * *
IDLEMAN	OK	

2012 AAU JUNIOR OLYMPICS - T&T COMPETITION

**Event Scores** 

Page 112 of 209

#### DM Intermediate Girls 11 - 12 Year Olds

	Comp	
Name	Team	S C O R E S
1 58.5	50	
TIFFANY	1615	Judge 1 2 Diff Total Pass 1 9.3 9.4 0.6 19.30
RUSSELL	ОН	Pass 1 9.5 9.4 0.6 19.30 Pass 2 9.6 9.7 0.5 19.80 Pass 3 9.3 9.5 0.6 19.40
	10	
2 57.7	0	
*MADISON	1617	Judge 1 2 Diff Total Pass 1 9.4 9.5 0.7 19.60
CAMPBELL*	KY	Pass 2 9.5 9.4 0.5 19.40 Pass 3 9.0 9.1 0.6 18.70
3 57.4	10	
CHYLYNN	1619	Judge 1 2 Diff Total Pass 1 9.1 9.1 0.5 18.70
BARNES	TN	Pass 2 9.3 9.5 0.5 19.30 Pass 3 9.4 9.4 0.6 19.40
4 57.2	20	
KAYLA HYME	1640	Judge 1 2 Diff Total Pass 1 9.5 9.4 0.6 19.50
	OH	Pass 2 9.0 9.0 0.7 18.70 Pass 3 9.2 9.2 0.6 19.00
HAILEY	1632	Judge 1 2 Diff Total Pass 1 8.9 8.9 0.6 18.40
HACKER	ОН	Pass 2 9.5 9.4 0.7 19.60 Pass 3 9.2 9.4 0.6 19.20
5 57.0	)0	
GABRIELLA	1620	Judge 1 2 Diff Total Pass 1 9.3 9.3 0.5 19.10
HALL-PRICE	FL	Pass 2 9.0 9.1 0.7 18.80 Pass 3 9.3 9.2 0.6 19.10
6 56.9	0	
ALLY	1637	Judge 1 2 Diff Total
LAGUNZAD	OH	Pass 1 9.6 9.5 0.5 19.60 Pass 2 9.1 9.1 0.6 18.80 Pass 3 8.9 9.0 0.6 18.50
KIMMY	1635	Judge 1 2 Diff Total
HAMMOND	IL	Pass 1 9.2 9.3 0.6 19.10 Pass 2 9.2 9.2 0.7 19.10
		Pass 3 9.3 8.9 0.5 18.70
7 56.7	0	
*McCALL	1634	Judge 1 2 Diff Total Pass 1 8.6 8.8 0.7 18.10
DAVIS*	KY	Pass 2 9.4 9.6 0.6 19.60 Pass 3 9.2 9.2 0.6 19.00
8 56.6	50	
JU.U	<b>JU</b>	

2012 AAU JUNIOR OLYMPICS - T&T COMPETITION

Page 113 of 209

## **Event Scores** DM Intermediate Girls 11 - 12 Year Olds

	Comp	
Name	Team	SCORES
ELIVIA GIBSON		Judge 1 2 Diff Total Pass 1 8.3 8.3 0.7 17.30
	KY	Pass 2 9.6 9.3 0.6 19.50 Pass 3 9.6 9.6 0.6 19.80
9 56.2	0	
RACHEL NEWTON	1633 ОН	Judge12DiffTotalPass 19.19.20.719.00Pass 29.38.90.618.80Pass 38.98.90.618.40
10 55.5	0	
MADISON HALL	1636	Judge 1 2 Diff Total Pass 1 9.4 9.5 0.6 19.50
	IN	Pass 2       9.2       9.3       0.6       19.10         Pass 3       8.1       8.2       0.6       16.90
11 54.5	0	
LYDIA	1618	Judge 1 2 Diff Total Pass 1 8.9 8.9 0.5 18.30
STEWART	OK	Pass 2 8.7 8.5 0.6 17.80 Pass 3 9.0 8.8 0.6 18.40
12 54.4	0	
ABBIE	1638	Judge 1 2 Diff Total Pass 1 9.0 9.2 0.7 18.90
MERRIMAN	IL	Pass 2 8.1 8.4 0.6 17.10 Pass 3 8.9 9.0 0.5 18.40
<i>13</i> 54.1	0	
JERRYN	1639	Judge 1 2 Diff Total Pass 1 8.8 8.7 0.5 18.00
PUCKETT	TN	Pass 2 8.9 8.4 0.5 17.80 Pass 3 8.9 8.8 0.6 18.30
14 54.0	0	
ALANA	1616	Judge 1 2 Diff Total Pass 1 8.4 8.5 0.6 17.50
PITTMAN	OK	Pass 2 9.0 9.1 0.7 18.80 Pass 3 8.6 8.5 0.6 17.70
15 53.0	0	
TAYLOR KING	1621	Judge 1 2 Diff Total Pass 1 8.7 8.6 0.6 17.90
	MI	Pass 1 8.7 8.6 0.6 17.90 Pass 2 8.3 8.3 0.6 17.20 Pass 3 8.6 8.7 0.6 17.90
16 41.8	0	
SARAH	1614	Judge 1 2 Diff Total Pass 1 9.1 8.7 0.5 18.30
GALLIMORE	IL	Pass 2 2.5 2.4 0.1 5.00 Pass 3 9.1 8.8 0.6 18.50

2012 AAU JUNIOR OLYMPICS - T&T COMPETITION

**Event Scores** 

Page 114 of 209

#### DM Intermediate Girls 13 - 14 Year Olds

	Comp	
Name	Team	S C O R E S
1 58.10	0	
BRIAUNA	1653	Judge 1 2 Diff Total
BALTZELL	IL	Pass 1 9.3 9.3 0.7 19.30 Pass 2 9.5 9.5 0.6 19.60 Pass 3 9.4 9.2 0.6 19.20
2 56.40	0	
AIRALESSA	1656	Judge 1 2 Diff Total
BELL	OK	Pass 1       9.2       9.2       0.6       19.00         Pass 2       8.8       9.0       0.7       18.50         Pass 3       9.2       9.2       0.5       18.90
3 55.80	0	
XIONG-NI	1654	Judge 1 2 Diff Total Pass 1 8.7 8.9 0.6 18.20
EUWINS	OK	Pass 2 9.3 9.1 0.7 19.10 Pass 3 8.7 9.3 0.5 18.50
4 55.30	0	
KELSEY	1658	Judge 1 2 Diff Total Pass 1 8.7 8.8 0.6 18.10
PREECE	ОН	Pass 2 9.0 9.0 0.7 18.70 Pass 3 9.1 8.8 0.6 18.50
5 54.90	0	
ANNA	1652	Judge 1 2 Diff Total Pass 1 9.3 9.3 0.5 19.10
FINKELSTEIN	KY	Pass 2 8.9 8.4 0.6 17.90 Pass 3 8.7 8.7 0.5 17.90
6 41.10	0	
<b>*BRIGID</b>	1657	Judge 1 2 Diff Total Pass 1 9.1 8.8 0.5 18.40
ZARRICK*	МО	Pass 2 2.3 1.8 0.6 4.70 Pass 3 8.8 8.6 0.6 18.00
7 35.5	0	
BRIANNA	1651	Judge 1 2 Diff Total Pass 1 0.0 0.0 0.0 0.00
JOHNSON	MI	Pass 2 8.5 8.2 0.6 17.30 Pass 3 8.8 8.8 0.6 18.20
THE FOLLOWING A	RE SCRATCHES	
0.0	0	
CORIN MILLER	1655 OV	* * * * * SCRATCHED * * * * *
	OK	

2012 AAU JUNIOR OLYMPICS - T&T COMPETITION

Page 115 of 209

## **Event Scores** DM Intermediate Girls 15 Year Olds And Over

Name	Comp Team	SCORES
1 55.90		
ERIN DEMA	1671 IL	Judge12DiffTotalPass19.08.90.518.40Pass29.29.30.619.10Pass38.88.90.718.40
2 55.80	)	
JASMINE SANDORA	1669 IL	Judge 1 2 Diff Total Pass 1 9.3 9.3 0.5 19.10 Pass 2 8.9 8.7 0.6 18.20 Pass 3 9.0 9.0 0.5 18.50
3 55.50		
SADIE STOVER	1673 ОН	Judge 1 2 Diff Total Pass 1 9.1 9.4 0.5 19.00 Pass 2 8.5 8.8 0.6 17.90 Pass 3 9.0 9.0 0.6 18.60
4 55.20	)	
CORIE SEMBACH	1672 IL	Judge 1 2 Diff Total Pass 1 8.9 9.0 0.6 18.50 Pass 2 8.7 8.6 0.6 17.90 Pass 3 9.0 9.3 0.5 18.80
5 55.00	)	
AMY HUBBARD	1670 TN	Judge12DiffTotalPass 19.08.90.518.40Pass 28.68.70.617.90Pass 39.19.00.618.70

2012 AAU JUNIOR OLYMPICS - T&T COMPETITION

Page 116 of 209

# **Event Scores** DM Intermediate Boys 8 Year Olds And Under

Name	Comp Team	SCORES
1 52.	60	
TYSON LOON	EY 1685 OK	Judge 1 2 Diff Total Pass 1 8.3 8.7 0.5 17.50 Pass 2 8.5 8.5 0.6 17.60 Pass 3 8.4 8.4 0.7 17.50
2 43.	00	
DOMINICK HAVERN	1686 OK	Judge12DiffTotalPass19.09.20.518.70Pass22.72.60.05.30Pass39.19.30.619.00
<u>THE FOLLOWIN</u>	<u>G ARE SCRATCHES</u>	
0.	00	
MICHAEL JONES	1684 KY	* * * * * SCRATCHED * * * * *

2012 AAU JUNIOR OLYMPICS - T&T COMPETITION

## **Event Scores**

Page 117 of 209

#### DM Intermediate Boys 9 - 10 Year Olds

Comp		-	
Name		Team	S C O R E S
1	36.5	0	
JONATH	HAN	1697	Judge 1 2 Diff Total Pass 1 8.9 8.5 0.6 18.00
GARVE	Y	MO	Pass 2 0.0 0.0 0.0 0.00 Pass 3 8.9 9.0 0.6 18.50

2012 AAU JUNIOR OLYMPICS - T&T COMPETITION

**Event Scores** 

Page 118 of 209

#### DM Intermediate Boys 11 - 12 Year Olds

Name	Comp Team	SCORES
1 56 DEDDRICK WIGGINS	5.30 1709 MI	Judge 1 2 Diff Total Pass 1 9.0 9.3 0.6 18.90 Pass 2 9.0 8.6 0.6 18.20 Pass 3 9.3 9.2 0.7 19.20
2 55 CALEB STEWART	5 <b>.20</b> 1708 OK	Judge 1 2 Diff Total Pass 1 9.0 8.9 0.5 18.40 Pass 2 9.3 9.2 0.6 19.10 Pass 3 8.5 8.6 0.6 17.70

2012 AAU JUNIOR OLYMPICS - T&T COMPETITION

July 27, 2012 4:09 pm

### **Event Scores**

Page 119 of 209

#### DM Intermediate Boys 15 Year Olds And Over

	Comp	
Name	Team	S C O R E S
1	53.20	
JEFFREY WILLIAM	1720 <b>S</b> ОК	Judge12DiffTotalPass 18.98.90.518.30Pass 28.99.10.718.70Pass 37.77.80.716.20

2012 AAU JUNIOR OLYMPICS - T&T COMPETITION

**Event Scores** 

Page 120 of 209

#### DM Sub Advanced Girls 9 - 10 Year Olds

	Comp	
Name	Team	S C O R E S
1 57.9	0	
DELAYNIE GROVE	1747 IN	Judge12DiffTotalPass 19.18.80.618.50Pass 29.49.21.219.80Pass 39.19.21.319.60
2 57.80	0	
ABIGAIL SMITH	I 1749 TN	Judge12DiffTotalPass 19.39.40.619.30Pass 29.49.40.719.50Pass 38.99.01.119.00
3 57.40	0	
EASTON OTTO	1735 IL	Judge12DiffTotalPass 18.88.81.118.70Pass 29.49.30.719.40Pass 39.39.40.619.30
4 57.10	0	
JOZIE GREGG	1733 IN	Judge12DiffTotalPass 18.78.40.617.70Pass 29.39.01.219.50Pass 39.49.31.219.90
5 56.8	0	
KAILYN STUFFINGS	1734 IL	Judge12DiffTotalPass 18.88.61.118.50Pass 29.39.30.719.30Pass 39.18.71.219.00
6 56.5	0	
LYNNAE THOMAS	1736 IL	Judge12DiffTotalPass 18.98.81.218.90Pass 28.88.81.018.60Pass 39.39.10.619.00
7 55.4	0	
KASIDY HINCH	1752 OK	Judge12DiffTotalPass 18.17.80.816.70Pass 28.78.71.118.50Pass 39.49.61.220.20
8 55.10	0	
HANNAH GREEN	N 1748 TN	Judge12DiffTotalPass 19.18.60.618.30Pass 28.38.61.017.90Pass 39.39.00.618.90
9 54.7	0	
EMILY BURKE	1751 KY	Judge12DiffTotalPass 18.88.91.018.70Pass 29.29.10.719.00Pass 38.18.20.717.00

2012 AAU JUNIOR OLYMPICS - T&T COMPETITION

**Event Scores** 

Page 121 of 209

#### DM Sub Advanced Girls 9 - 10 Year Olds

Name	Comp Team	SCORES
10	43.40	
AMBER	<b>PRUITT</b> 1731 OK	Judge12DiffTotalPass 12.52.80.65.90Pass 28.88.61.118.50Pass 39.09.30.719.00
11	43.10	
RYLEE HORNSB	1732 BY KY	Judge12DiffTotalPass 12.82.70.05.50Pass 29.19.11.219.40Pass 38.88.70.718.20
12	42.20	
KATELY BARNET		Judge12DiffTotalPass 12.62.40.05.00Pass 28.58.61.118.20Pass 39.19.30.619.00

2012 AAU JUNIOR OLYMPICS - T&T COMPETITION

**Event Scores** 

Page 122 of 209

#### DM Sub Advanced Girls 11 - 12 Year Olds

Comp	
Team	S C O R E S
)	
1767 OH	Judge 1 2 Diff Total Pass 1 9.3 9.4 1.3 20.00 Pass 2 9.3 9.4 0.7 19.40
	Pass 3 9.5 9.5 1.2 20.20
)	
1764	Judge 1 2 Diff Total Pass 1 9.2 9.2 1.1 19.50
FL	Pass 2 9.6 9.5 1.2 20.30 Pass 3 9.6 9.4 0.6 19.60
)	
1765	Judge 1 2 Diff Total Pass 1 9.5 9.7 0.6 19.80
IN	Pass 2 9.0 9.0 1.2 19.20 Pass 3 9.4 9.7 1.2 20.30
)	
1768	Judge 1 2 Diff Total Pass 1 9.5 9.7 0.6 19.80
ОН	Pass 2 9.5 9.3 1.0 19.80 Pass 3 9.1 9.4 0.8 19.30
)	
1763	Judge 1 2 Diff Total Pass 1 9.3 9.3 0.8 19.40
KY	Pass 2 8.8 9.0 1.3 19.10 Pass 3 9.5 9.5 1.2 20.20
)	
1766	Judge 1 2 Diff Total Pass 1 8.5 9.0 1.0 18.50
ОК	Pass 2 9.5 9.6 1.2 20.30 Pass 3 9.3 9.6 0.6 19.50
)	
1769	Judge 1 2 Diff Total Pass 1 9.0 9.3 1.1 19.40
ТХ	Pass 2 9.2 9.0 1.2 19.40 Pass 3 9.2 9.3 0.5 19.00
	Теат 1767 ОН 1764 FL 1765 IN 1765 IN 1768 ОН 1768 ОН 1768 ОН 1768 ОН 1766 ОК

2012 AAU JUNIOR OLYMPICS - T&T COMPETITION

**Event Scores** 

Page 123 of 209

#### DM Sub Advanced Girls 13 - 14 Year Olds

		Comp					
Name		Team		S C	ORES		
1	61.00						
TYLE	R	1801	Judge Pass 1	1 9.6	2 Diff 9.7 1.2	Total 20.50	
LACK	LAND	IL	Pass 2 Pass 3	9.7 9.6	9.8 0.5 9.6 1.3	20.00 20.50	
2	60.00						
			Judge	1	2 Diff	Total	
RACH WOOD		1783 IL	Pass 1 Pass 2	9.4 9.6	9.4 0.8 9.6 1.1	19.60 20.30	
			Pass 3	9.5	9.4 1.2	20.10	
3	59.40						
JENNI		1796	Judge Pass 1	1 9.2	2 Diff 9.5 1.3	Total 20.00	
ELDRI	IDGE	KY	Pass 2 Pass 3	9.4 9.3	9.4 1.2 9.5 0.6	20.00 19.40	
4	58.30						
BROO	KE	1785	Judge Pass 1	1 9.2	2 Diff 9.2 1.1	Total 19.50	
BAILE		OK	Pass 2 Pass 3	9.0 9.4	9.2 1.2 9.4 0.6	19.40 19.40	
JOAN	NA	1780	Judge Pass 1	1 9.2	2 Diff 9.4 1.1	Total 19.70	
RUSSE	ELL	GA	Pass 2 Pass 3	9.4 9.3	9.0 0.5 9.2 1.2	18.90 19.70	
5	58.00						
JULIA		1782	Judge	1	2 Diff	Total	
RAMS		IL	Pass 1 Pass 2 Pass 3	9.5 9.1 9.3	9.0 0.7 9.3 1.0 9.0 1.1	19.20 19.40 19.40	
6	57.60						
-		1799	Judge	1	2 Diff	Total	
KYLIF CRAW		TN	Pass 1 Pass 2 Pass 3	9.3 9.4 8.7	9.4 0.6 9.3 1.1 8.7 1.1	19.30 19.80 18.50	
7	57.50		rass J	0.7	0.7 1.1	10.30	
7	57.50		- 1	1			
REBE	CCA GOOD	1781 IL	Judge Pass 1 Pass 2	1 9.4 9.5	2 Diff 9.3 0.6 9.2 0.6	Total 19.30 19.30	
			Pass 3	8.8	8.9 1.2	18.90	
8	56.80						
ALLIS	ON	1800	Judge Pass 1	1 9.1	2 Diff 8.8 0.7	Total 18.60	
NORD	VALL	IL	Pass 2 Pass 3	9.0 9.1	9.2 1.2 8.6 1.1	19.40 18.80	
9	56.10						
-	~						

2012 AAU JUNIOR OLYMPICS - T&T COMPETITION

Page 124 of 209

# **Event Scores**

DM Sub Advanced Gir	ls 13 - 14 Year Olds
---------------------	----------------------

Name KATIE ISLER	Comp Team 1802 IN	S         C         O         R         E         S           Judge         1         2         Diff         Total           Pass 1         9.4         9.3         0.6         19.30           Pass 2         9.3         9.0         1.2         19.50           Pass 3         8.5         8.1         0.7         17.30
10 53.50	0	
CHLOE WRIGHT	Г 1784 GA	Judge 1 2 Diff Total Pass 1 8.4 8.9 1.1 18.40 Pass 2 8.9 9.0 0.7 18.60 Pass 3 7.6 7.9 1.0 16.50
11 44.40	0	
SYDNEY ISLER	1798 IN	Judge12DiffTotalPass 18.98.80.618.30Pass 22.82.60.66.00Pass 39.49.51.220.10
12 0.00	0	
CALYSTA GUZMAN	1797 TX	

2012 AAU JUNIOR OLYMPICS - T&T COMPETITION

**Event Scores** 

Page 125 of 209

#### DM Sub Advanced Girls 15 - 16 Year Olds

	Comp	
Name	Team	S C O R E S
1 58.	.60	
ELLECIA BITTNER	1813 IL	Judge         1         2         Diff         Total           Pass 1         9.6         9.6         0.6         19.80           Pass 2         9.3         9.3         1.1         19.70           Pass 3         9.3         9.1         0.7         19.10
2 58.	.30	
HALEY CRUM	[ 1815 ОК	Judge 1 2 Diff Total Pass 1 9.5 9.3 1.2 20.00 Pass 2 9.3 9.3 1.2 19.80 Pass 3 8.9 9.1 0.5 18.50
3 57.	80	
COURTNEY CAITHAMER	1814 IL	Judge         1         2         Diff         Total           Pass 1         9.2         9.3         0.6         19.10           Pass 2         9.1         9.2         1.1         19.40           Pass 3         9.4         9.3         0.6         19.30
4 57.	.00	
HAILEY LAUGHLIN	1818 IL	Judge 1 2 Diff Total Pass 1 9.4 9.6 0.6 19.60 Pass 2 8.7 9.1 1.1 18.90 Pass 3 8.9 8.8 0.8 18.50
5 56.	80	
HALEY NEWTON	1816 OH	Judge         1         2         Diff         Total           Pass 1         9.1         9.3         1.3         19.70           Pass 2         8.3         8.4         0.7         17.40           Pass 3         9.3         9.2         1.2         19.70
6 54.	40	
MADISON MARTIN	1817 OK	Judge 1 2 Diff Total Pass 1 8.6 8.4 1.1 18.10 Pass 2 8.5 8.3 0.6 17.40 Pass 3 9.3 8.9 0.7 18.90
<u>THE FOLLOWING</u>	<u>G ARE SCRATCHES</u>	
0.	00	
*EMILY HOLMES*	1819 OK	* * * * * SCRATCHED * * * * *

2012 AAU JUNIOR OLYMPICS - T&T COMPETITION

**Event Scores** 

Page 126 of 209

DM Sub Advanced Girls 17 Year Olds And Over

	Comp	
Name	Team	S C O R E S
1 59	.80	
LANI SIEMS	1830 IL	Judge12DiffTotalPass 19.59.41.120.00Pass 29.49.31.119.80Pass 39.79.70.620.00
<u>THE FOLLOWIN</u>	IG ARE SCRATCHES	<u>S</u>
0	.00	
KENDRA KINNAMON	1831 OK	* * * * * SCRATCHED * * * * *

2012 AAU JUNIOR OLYMPICS - T&T COMPETITION

**Event Scores** 

Page 127 of 209

#### DM Sub Advanced Boys 9 - 10 Year Olds

	(	Comp	
Name		Геат	S C O R E S
1	22.50		
BRODIE	PIERCY	1842 OK	Judge12DiffTotalPass 18.78.20.617.50Pass 22.52.50.05.00Pass 30.00.00.000.00

2012 AAU JUNIOR OLYMPICS - T&T COMPETITION

**Event Scores** 

Page 128 of 209

#### DM Sub Advanced Boys 11 - 12 Year Olds

Name	Comp Team	SCORES
1 57.4	40	
NATHAN SANCHEZ	1854 FL	Judge12DiffTotalPass 18.89.01.319.10Pass 29.39.20.619.10Pass 39.09.11.119.20
2 57.2	20	
CORBAN MORRIS	1855 OK	Judge12DiffTotalPass 19.39.00.618.90Pass 29.19.01.119.20Pass 38.99.01.219.10
3 45.	70	
JACOB NEEL	1853 FL	Judge12DiffTotalPass 19.19.21.219.50Pass 22.72.70.66.00Pass 39.49.51.320.20

2012 AAU JUNIOR OLYMPICS - T&T COMPETITION

**Event Scores** 

Page 129 of 209

#### DM Sub Advanced Boys 13 - 14 Year Olds

	Comp	
Name	Team	S C O R E S
1	55.10	
MICK BRAMLE	1866 C <b>TT</b> IL	Judge12DiffTotalPass 19.18.80.518.40Pass 28.78.31.118.10Pass 38.88.71.118.60

2012 AAU JUNIOR OLYMPICS - T&T COMPETITION

**Event Scores** 

Page 130 of 209

#### DM Sub Advanced Boys 15 - 16 Year Olds

Name	Comp Team	SCODES
		S C O R E S
1 4	55.20	
FRANKLIN	<b>1</b> 877	Judge 1 2 Diff Total Pass 1 8.2 8.1 1.2 17.50
GROVER	ОК	Pass 2 8.9 9.3 1.1 19.30 Pass 3 8.9 8.8 0.7 18.40
2	54.80	
EUGENE	1878	Judge 1 2 Diff Total Pass 1 8.6 8.2 1.2 18.00
WEATHER N	SPOO IL	Pass 2 9.0 9.1 1.1 19.20 Pass 3 8.5 8.4 0.7 17.60

2012 AAU JUNIOR OLYMPICS - T&T COMPETITION

## **Event Scores**

Page 131 of 209

#### DM Advanced Girls 8 Year Olds And Under

	Comp								
Name	Team	SCORES							
1 44	.20								
KEAGHAN OTTO	1889 IL	Judge Pass 1 Pass 2 Pass 3	1 9.3 1.9 9.2	2 9.3 2.0 9.0	3 9.4 1.8 9.2	4 9.3 1.9 9.1	Diff 1.4 0.8 1.3	Total 20.00 4.60 19.60	

2012 AAU JUNIOR OLYMPICS - T&T COMPETITION

## **Event Scores**

Page 132 of 209

#### DM Advanced Girls 9 - 10 Year Olds

	Comp								
Name	Team	S C O R E S							
1	57.90								
OLIVIA DRAGUIC	1900 <b>CEVICH</b> TX	Judge Pass 1 Pass 2 Pass 3	1 8.9 9.2 8.6	2 9.0 9.3 8.7	3 9.0 9.1 8.6	4 9.0 9.3 8.4	Diff 1.3 1.3 1.6	Total 19.30 19.80 18.80	

2012 AAU JUNIOR OLYMPICS - T&T COMPETITION

**Event Scores** 

Page 133 of 209

#### DM Advanced Girls 11 - 12 Year Olds

	Comp						
Name	Team			S C	O R	ES	
1 59.9	0						
NOELLE	1918	Judge Pass 1	1 8.8	2 8.9	3 9.0	4 Diff 8.9 1.8	Total 19.60
COWAN	FL	Pass 2 Pass 3	9.0 9.3	9.3 9.4	9.1 9.4	9.1 1.7 9.3 1.7	19.90 20.40
2 59.6	0						
KATLYN	1915	Judge Pass 1	1 9.5	2 9.4	3 9.7	4 Diff 9.4 1.1	Total 20.00
BARBER	OH	Pass 2 Pass 3	9.2 9.2	9.3 9.2	9.3 9.2	9.2 1.4 9.2 1.3	19.90 19.70
3 59.30	0						
KAYLEY	1912	Judge Pass 1	1 8.9	2 9.1	3 8.9	4 Diff 9.0 1.4	Total 19.30
HALBROOK	FL	Pass 2 Pass 3	9.4 9.3	9.4 9.4	9.5 9.4	9.5 1.3 9.2 1.1	20.20 19.80
4 59.00	0						
<b>AVERY MILLS</b>	1913	Judge Pass 1	1 9.4	2 9.1	3 9.5	4 Diff 9.1 1.5	Total 20.00
	OH	Pass 2 Pass 3	8.9 9.2	8.9 9.2	9.0 9.3	9.1 1.4 9.1 1.3	19.30 19.70
5 58.40	0						
SIERRA BECK	1917	Judge Pass 1	1 9.0	2 9.0	3 9.0	4 Diff 9.2 1.4	Total 19.40
	IL	Pass 2 Pass 3	9.2 9.3	8.9 9.2	8.8 9.1	9.2 1.3 9.2 1.2	19.40 19.60
6 58.10	0						
ALANA	1916	Judge Pass 1	1 9.4	2 9.3	3 9.2	4 Diff 9.3 1.2	Total 19.80
WILKERSON	MO	Pass 2 Pass 3	8.4 9.6	8.7 9.4	8.6 9.4	8.3 1.3 9.4 1.2	18.30 20.00
7 56.8	0						
KARSYN	1911	Judge Pass 1	1 9.1	2 9.1	3 9.1	4 Diff 9.1 1.2	Total 19.40
GARRISON	IL	Pass 2 Pass 3	8.9	8.9		9.0 1.1	18.90 18.50
8 55.8	0						
ALEXIS SCHALL	1914	Judge Pass 1		2 8.8	3 9.0	4 Diff 8.8 1.1	Total 18.70
	IL	Pass 2 Pass 3	8.6	8.8 8.6	8.6 8.8	8.9 1.2 8.6 1.2	18.60 18.50

2012 AAU JUNIOR OLYMPICS - T&T COMPETITION

**Event Scores** 

Page 134 of 209

#### DM Advanced Girls 13 - 14 Year Olds

N	Comp	
Name 60.4	Team	S C O R E S
McKENDRA BARTHELME	1933 IL	Judge1234DiffTotalPass 19.49.39.29.41.520.20Pass 29.19.19.28.91.820.00Pass 38.79.19.39.21.920.20
2 59.6	0	
MOLLY STOBO	1947 FL	Judge1234DiffTotalPass19.49.59.49.31.520.30Pass29.09.19.29.11.419.60Pass39.29.29.29.21.319.70
3 58.8	0	
MORGAN BURGESS	1932 KY	Judge1234DiffTotalPass 19.18.99.29.01.619.70Pass 28.79.08.88.91.319.00Pass 39.19.49.39.41.420.10
4 58.7	0	
ANNA YOUNG	1946 GA	Judge1234DiffTotalPass18.99.09.18.91.519.40Pass28.99.09.29.01.719.70Pass38.79.09.19.01.619.60
5 57.5	0	
TAYLER THORNE	1949 IN	Judge1234DiffTotalPass19.39.49.39.41.119.80Pass28.48.88.68.81.418.80Pass38.98.99.08.91.118.90
BROOKE MENSING	1929 IA	Judge1234DiffTotalPass 19.49.39.39.11.119.70Pass 29.29.09.09.21.319.50Pass 38.58.68.58.51.318.30
6 53.5	0	
EMILE VINSON	1948 IA	Judge1234DiffTotalPass19.29.49.29.31.219.70Pass27.98.07.98.21.517.40Pass37.68.07.88.00.616.40
7 44.7	0	
CEYLAN CETINDAG	1944 GA	Judge1234DiffTotalPass19.39.19.29.21.119.50Pass29.19.09.11.419.50Pass32.62.72.52.50.65.70
8 44.1	0	
KATIE MICKELSEN	1930 FL	Judge1234DiffTotalPass 19.09.08.98.91.819.70Pass 28.78.98.98.71.719.30Pass 32.72.52.60.05.10
9 42.3	0	

2012 AAU JUNIOR OLYMPICS - T&T COMPETITION

**Event Scores** 

Page 135 of 209

#### DM Advanced Girls 13 - 14 Year Olds

	Comp							
Name	Team			S C	O R	ΕS		
CAYLA DOMAGALA	1931 IL	Judge Pass 1 Pass 2 Pass 3	1 8.5 2.0 8.8	2 8.4 2.1 9.0	3 8.3 1.9 9.0	4 8.2 2.0 9.2	Diff 1.6 0.6 1.4	Total 18.30 4.60 19.40
THE FOLLOWING	ARE SCRATCHES							

Q	0.00																		
KEYLA COOMER	1945 KY	*	*	*	* *	' S	С	R	A	Т	С	Η	Ε	D	*	*	*	*	*

2012 AAU JUNIOR OLYMPICS - T&T COMPETITION

**Event Scores** 

Page 136 of 209

#### DM Advanced Girls 15 - 16 Year Olds

	Comp	
Name	Team	S C O R E S
1 61.00		
MEIKA LACEY	1963 IL	Judge 1 2 3 4 Diff Total Pass 1 9.6 9.6 9.7 9.6 1.2 20.40 Pass 2 9.6 9.6 9.6 9.4 1.1 20.30 Pass 3 9.5 9.5 9.5 9.5 1.3 20.30
2 60.80		
KARIS KOVACS	1962 IL	Judge1234DiffTotalPass 19.39.29.49.21.820.30Pass 29.69.49.59.51.820.80Pass 39.19.39.19.01.519.70
3 60.20		
RACHAEL BARNETTE	1960 IL	Judge1234DiffTotalPass 19.29.29.49.12.020.40Pass 29.29.29.19.11.619.90Pass 39.39.39.19.11.519.90
4 58.20		
JORDAN PHODES	1967 OK	Judge1234DiffTotalPass 19.59.39.09.21.119.60Pass 29.38.98.89.01.219.10Pass 39.49.09.29.11.219.50
5 57.10		
SHELBY CHEW	1961 TX	Judge1234DiffTotalPass 18.78.79.08.81.318.80Pass 29.19.09.08.91.219.20Pass 38.78.88.68.81.619.10
NICHOLE MACIEJEWSKI	1965 IL	Judge1234DiffTotalPass 19.09.19.19.11.719.90Pass 28.07.87.88.01.817.60Pass 39.29.29.09.11.319.60
6 42.80		
TYARA GREEN	1966 MI	Judge1234DiffTotalPass 19.29.29.19.21.419.80Pass 21.71.71.61.50.53.80Pass 39.09.09.08.81.219.20
THE FOLLOWING A	<u>RE SCRATCHES</u>	
0.00		
HALEY SCHMITT	1968 TX	* * * * * SCRATCHED * * * * *
AMANDA BOSCH	1964 IA	* * * * * SCRATCHED * * * * *

2012 AAU JUNIOR OLYMPICS - T&T COMPETITION

**Event Scores** 

Page 137 of 209

#### DM Advanced Girls 17 Year Olds And Over


	Comp	
Name	Team	S C O R E S
1 59.00		
CHELSEA VAN DUYNE	1983 MO	Judge1234DiffTotalPass 19.69.39.49.31.119.80Pass 29.49.29.39.41.219.90Pass 39.09.09.01.319.30
2 58.90		
ILENIA HAILS	1979 IL	Judge1234DiffTotalPass19.39.09.29.41.219.70Pass29.19.19.31.519.70Pass38.99.09.19.11.419.50
*ARIEL BEAM*	1982 TN	Judge1234DiffTotalPass 18.78.88.88.91.519.10Pass 29.59.19.29.21.319.70Pass 39.49.39.39.41.420.10
3 58.20		
AMANDA JARVIS	1984 OH	Judge 1 2 3 4 Diff Total Pass 1 9.1 8.9 9.0 8.9 1.3 19.20 Pass 2 9.1 9.1 9.1 9.1 1.4 19.60 Pass 3 9.0 9.1 9.0 9.1 1.3 19.40
4 58.10		
KELSEY HYATT	1981 MO	Judge1234DiffTotalPass18.99.18.91.118.90Pass29.49.39.09.21.219.70Pass39.19.18.99.11.319.50
NICOLE SOUDER	1980 IL	Judge1234DiffTotalPass 19.29.49.39.31.319.90Pass 28.68.69.48.71.518.80Pass 39.09.38.99.21.219.40

2012 AAU JUNIOR OLYMPICS - T&T COMPETITION

**Event Scores** 

Page 138 of 209

DM Advanced Boys 11 - 12 Year Olds



2012 AAU JUNIOR OLYMPICS - T&T COMPETITION

**Event Scores** 

Page 139 of 209

#### DM Advanced Boys 13 - 14 Year Olds

Name	Comp Team	SCORES
<i>1</i> <b>59.4</b> CHRISTOPHER	<b>0</b> 2006	Judge 1 2 3 4 Diff Total Pass 1 9.1 9.0 9.2 9.0 1.6 19.70
PALMER 2 58.8	FL	Pass 2       9.2       9.3       9.1       9.3       1.5       20.00         Pass 3       9.1       9.3       9.0       9.1       1.5       19.70
Z 50.0 DYLAN BOHN	2007 IL	Judge1234DiffTotalPass19.29.29.01.620.00Pass28.38.48.38.41.518.20Pass39.59.49.59.41.720.60

2012 AAU JUNIOR OLYMPICS - T&T COMPETITION

**Event Scores** 

Page 140 of 209

#### DM Advanced Boys 15 - 16 Year Olds

Name	Comp Team	SCORES
	.20	5 C O K E 5
KEYE MATTHEWS	2021 TN	Judge1234DiffTotalPass 19.09.19.19.21.519.70Pass 29.19.49.39.21.520.00Pass 39.09.49.09.11.419.50
2 57	.20	
JERRICK BRECKENRII	2018 DGE MI	Judge1234DiffTotalPass 18.88.98.98.81.218.90Pass 29.09.18.99.11.219.30Pass 38.78.78.98.61.619.00
3 56	.10	
JEREMY GIBSON	2019 GA	Judge1234DiffTotalPass 18.78.78.81.819.20Pass 27.98.07.58.01.717.60Pass 38.98.78.61.719.30
<u>THE FOLLOWIN</u>	GARE SCRATCHES	
0	.00	
EDWARD COOMER	2020 KY	* * * * * SCRATCHED * * * * *

2012 AAU JUNIOR OLYMPICS - T&T COMPETITION

July 27, 2012 4:09 pm

### **Event Scores**

Page 141 of 209

#### DM Advanced Boys 17 Year Olds And Over

	Co	omp									
Name	Te	am	S C O R E S								
1 55	5.10										
DERRICK W	EISS	2032 KY	Judge Pass 1 Pass 2 Pass 3	1 7.9 8.9 8.4	2 7.7 9.1 8.3	3 7.7 9.0 8.2		Diff 1.6 1.7 1.6	Total 17.10 19.80 18.20		

2012 AAU JUNIOR OLYMPICS - T&T COMPETITION

**Event Scores** 

Page 142 of 209

**TRAMP Beginner Girls 4 Year Olds And Under** 

	Comp	
Name	Team	S C O R E S
1 7.60		
SOFIA MARTINEZ	2043 MO	Judge 1 2 Total Pass 1 3.4 4.2 7.60
2 7.30		
JOURNEY WALDEN	2049 OK	Judge 1 2 Total Pass 1 3.2 4.1 7.30
3 3.50		
LANIE GUYNES	2044 OK	Judge 1 2 Total Pass 1 1.9 1.6 3.50
4 0.00		
<b>ROBBIE OLIVER</b>	2046 TX	Judge 1 2 Total Pass 1 0.0 0.0 0.00
NYLA REED	2048 OH	Judge 1 2 Total Pass 1 0.0 0.0 0.00
THE FOLLOWING A	<u>RE SCRATCHES</u>	
0.00		
AWBREY CLEERE	2045 OK	* * * * * S C R A T C H E D * * * * *
LILLY MOONEY	2047 OK	* * * * * SCRATCHED * * * * *

2012 AAU JUNIOR OLYMPICS - T&T COMPETITION

**Event Scores** 

Page 143 of 209

**TRAMP Beginner Girls 5 Year Olds** 

	Comp	
Name	Team	S C O R E S
1 16.1	.0	
KRYSTIN WEILER	2065 IL	Judge 1 2 Total Pass 1 8.3 7.8 16.10
2 14.8	<b>SO</b>	
CLARA McNEW	2062 IL	Judge 1 2 Total Pass 1 7.1 7.7 14.80
3 14.2	20	
LIZZIE McNEW	2060 IL	Judge 1 2 Total Pass 1 7.0 7.2 14.20
4 11.0	0	
DEZMOND LEWIS	2063 OK	Judge 1 2 Total Pass 1 5.4 5.6 11.00
5 6.5	50	
JA'LA DAVIS	2064 MI	Judge 1 2 Total Pass 1 3.4 3.1 6.50
6 2.0	0	
LENZIE MERRIMAN	2061 IL	Judge 1 2 Total Pass 1 1.1 0.9 2.00

2012 AAU JUNIOR OLYMPICS - T&T COMPETITION

**Event Scores** 

Page 144 of 209

#### **TRAMP Beginner Girls 6 Year Olds**

Name         Team         S C O R E S           1         16.60           ALEXIS SCHULDT         2082 IL           2         15.10           MOLLY BARKER         2077 KY           MOLLY BARKER         2077 KY           MOLLY BARKER         2077 KY           Judge Pass 1         1.2. 7.5         7.6           3         14.20           CHAISE BARDSHER         2076 K           Judge BARDSHER         0K           4         13.20           LAUREL FREDA         2078 OH           Judge BAS 1         6.5           5         12.00           TIMBER CARTER         2081 OK           Judge Pass 1         6.2         5.8           6         9.30           JESSICA WILSON         2080 OK         Judge Pass 1         1.2.2           THE FOLLOWING ARE SCRATCHES         7.3         5.0         9.30		Comp	
ALEXIS SCHULDT       2082 IL       Judge Pass 1       1       2       Total 16.60         2       15.10       Judge Pass 1       1       2       Total 16.60         MOLLY BARKER       2077 KY       Judge Pass 1       1       2       Total 15.10         3       14.20 CHAISE BARDSHER       2076 OK       Judge Pass 1       1       2       Total 15.10         4       13.20 DH       Judge Pass 1       1       2       Total 15.10         5       12.00 OH       Judge Pass 1       1       2       Total 13.20         5       12.00 OH       Judge Pass 1       1       2       Total 13.20         6       9.30 OH       Judge Pass 1       1       2       Total 13.20         6       9.30 OH       Judge Pass 1       1       2       Total 13.20         6       9.30 OK       Judge Pass 1       1       2       Total 200         6       9.30 OK       Judge Pass 1       1       2       Total 200         7       10.00       10.00       10.00       2       10.00         7       0.00       1	Name	Team	S C O R E S
ALEARS       2002       Pass 1       8.2       8.4       16.60         SCHULDT       IL       Pass 1       8.2       8.4       16.60         MOLLY       2077       Judge       1       2       Total         MOLLY       2077       Judge       1       2       Total         BARKER       KY       Judge       1       2       Total         Guides       OK       Pass 1       7.5       7.6       15.10         Guides       1       2       Total       Total         Judge       1       2       Total       Total         ARDSHER       OK       Pass 1       6.5       6.7       Total         Judge       1       2       Total       Oth       Oth         Judge       1       2       Total       Oth       Oth         Judge       1       2       Total       Oth       Oth         Judge       1       2       S       1       2.0         Judge       1       2       S       1       2.00         Judge       1       2       S       1       1.00         G       9.30	1 1	6.60	
SCHULDT       IL         2       15.10         MOLLY BARKER       2077 KY       Judge Pass 1       1       2       Total 15.10         3       14.20         CHAISE BARDSHER       2076 OK       Judge Pass 1       1       2       Total 14.20         4       13.20       Judge OH       1       2       Total 14.20         5       12.00       Judge OH       1       2       Total 13.20         5       12.00       Judge OH       1       2       2       Total 13.20         6       9.30       Judge OK       1       2       2       Total 12.00         6       9.30       Judge Pass 1       1       2       Total 12.00       Total 12.00         6       9.30       Judge Pass 1       1       2       Total 12.00       Total 12.00         6       9.30       Judge Pass 1       1       2       Total 12.00       Total 12.00         6       9.30       Judge Pass 1       1       2       Total 9.30       Total 9.30         IHE FOLLOWING ARE SCRATCHES       Judge Pass 1       1       2       Total 9.30	ALEXIS	2082	
MOLLY BARKER       2077 KY       Judge Pass 1       1       2       Total 15.10         3       14.20         CHAISE BARDSHER       2076 OK       Judge Pass 1       1       2       Total 14.20         4       13.20       Judge OH       1       2       Total 14.20         4       13.20       Judge OH       1       2       Total 14.20         5       12.00       Judge OH       1       2       Total 13.20         5       12.00       Judge OH       1       2       Total 13.20         6       9.30       Judge OK       1       2       Total 12.00         6       9.30       Judge OK       1       2       Total 9.30         JESSICA WILSON       2080 OK       Judge Pass 1       1       2       Total 9.30	SCHULDT	IL	
MOLLY       207       Pass 1       7.5       7.6       15.10         BARKER       KY       Pass 1       7.5       7.6       15.10         Judge       1       2       Total       Total         Generation       OK       Judge       1       2       Total         Judge       1       2       Total       Judge       1       2       Total         Judge       1       2       S       1       2.00       Judge       1       2       Total         JESSICA       2080       Judge       1       2       Total       2.00         JESSICA       2080       Judge       1       2       Total       2.00         JESSICA       2080       Judge       1       2       Total<	2 1:	5.10	
BARKER       KY         3       14.20         CHAISE BARDSHER       2076 OK       Judge Pass 1       1       2       Total 14.20         4       13.20       Judge OH       1       2       Total 14.20         4       13.20       Judge OH       1       2       Total 13.20         5       12.00       Judge OH       1       2       Total 13.20         5       12.00       Judge OH       1       2       Total 12.00         6       9.30       Judge OK       1       2       Total 12.00         6       9.30       Judge Pass 1       1       2       Total 9.30         JESSICA WILSON       2080 OK       Judge Pass 1       1       2       Total 9.30         THE FOLLOWING ARE SCRATCHES       1       2       Total 9.30	MOLLY	2077	
CHAISE BARDSHER       2076 OK       Judge Pass 1       1 7.3       2 6.9       Total 14.20         4       13.20       Judge OH       1 Pass 1       2 6.5       Total 6.7       Total 13.20         5       12.00       Judge OH       1 Pass 1       2 6.5       Total 6.7       Total 13.20         6       9.30       Judge OK       1 Pass 1       2 6.2       Total 5.8       Total 12.00         6       9.30       Judge OK       1 Pass 1       2 6.3       Total 5.0       Total 9.30         JESSICA WILSON       2080 OK       Judge Pass 1       1 6.3       2 5.0       Total 9.30         THE FOLLOWING ARE SCRATCHES       Judge       1 6.3       2 5.0       Total 9.30	BARKER	KY	
CHAISE       2010       Pass 1       7.3       6.9       14.20         A       13.20       Judge       1       2       Total         LAUREL FREDA       2078       Judge       1       2       Total         5       12.00       Judge       1       2       Total         MBER       2081       Judge       1       2       Total         6       9.30       Judge       1       2       Total         JESSICA       2080       Judge       1       2       Total         MILSON       OK       Judge       1       2       Total         HE FOLLOWING ARE SCRATCHES       Judge       1       2       Total	3 14	4.20	
BARDSHER         OK           4         13.20           LAUREL FREDA         2078 OH         Judge Pass 1         1 6.5         2 6.7         Total 13.20           5         12.00         Judge OK         1 2081         Judge Pass 1         1 6.2         2 5.8         Total 12.00           6         9.30         Judge Pass 1         1 6.2         2 5.8         Total 12.00           6         9.30         Judge Pass 1         1 4.3         2 5.0         Total 9.30           JESSICA WILSON         2080 OK         Judge Pass 1         1 4.3         2 5.0         Total 9.30 <i>THE FOLLOWING ARE SCRATCHES</i> Judge Pass 1         1 4.3         2 5.0         Total 9.30	CHAISE	2076	
LAUREL FREDA2078 OHJudge Pass 11 6.52 6.7Total 13.20512.00TIMBER CARTER2081 OKJudge Pass 11 6.22 5.8Total 12.0069.30JESSICA WILSON2080 OKJudge Pass 11 4.32 5.0Total 9.30 <i>IHE FOLLOWING ARE SCRATCHES</i>	BARDSHER	ОК	
LAUREL FREDA       2073 OH       Pass 1       6.5       6.7       13.20         5       12.00         TIMBER CARTER       2081 OK       Judge Pass 1       1       2       Total 12.00         6       9.30         JESSICA WILSON       2080 OK       Judge Pass 1       1       2       Total 12.00 <i>Image</i> 1       2       Total 12.00       1       1       1       1 <i>Image</i> 0K       9.30       Judge Pass 1       1       2       Total 9.30 <i>Image</i> 1       2       Total 9.30       1       1       2       Total 9.30	4 1.	3.20	
5       12.00         TIMBER CARTER       2081 OK         6       9.30         JESSICA WILSON       2080 OK         JHE FOLLOWING ARE SCRATCHES	LAUREL FR	<b>EDA</b> 2078	
TIMBER CARTER2081 OKJudge Pass 11 6.22 5.8Total 12.0069.30JESSICA WILSON2080 OKJudge Pass 11 4.32 5.0Total 9.30 <i>THE FOLLOWING ARE SCRATCHES</i>		ОН	
Inviber     2081 OK     Pass 1     6.2     5.8     12.00       6     9.30       JESSICA WILSON     2080 OK     Judge Pass 1     1     2     Total 9.30       THE FOLLOWING ARE SCRATCHES	5 12	2.00	
6       9.30         JESSICA       2080         WILSON       OK         THE FOLLOWING ARE SCRATCHES	TIMBER	2081	
JESSICA WILSON2080Judge OK12Total 9.30 <i>THE FOLLOWING ARE SCRATCHES</i>	CARTER	ОК	
JESSICA     2030     Pass 1     4.3     5.0     9.30       WILSON     OK       THE FOLLOWING ARE SCRATCHES	6	9.30	
WILSONOKTHE FOLLOWING ARE SCRATCHES	JESSICA	2080	
	WILSON	OK	
0.00	<u>THE FOLLOWI</u>	NG ARE SCRATCHES	<u>S</u>
<b>U.UU</b>		0.00	
MADELYN 2079 **** SCRATCHED ****	MADELYN		* * * * * S C R A T C H E D * * * * *
<b>IDLEMAN</b> OK	IDLEMAN	OK	

2012 AAU JUNIOR OLYMPICS - T&T COMPETITION

**Event Scores** 

Page 145 of 209

#### **TRAMP Beginner Girls 7 Year Olds**

	Comp	
Name	Team	S C O R E S
1 16.40	0	
OLIVIA	2098	Judge 1 2 Total Pass 1 8.3 8.1 16.40
HOLBROOK	KY	
2 14.50	)	
ALEXIS	2093	Judge 1 2 Total Pass 1 7.6 6.9 14.50
THOMPSON	OK	1433 1 7.0 0.3 14.30
3 14.20	)	
*SARAH	2094	Judge 1 2 Total Pass 1 7.0 7.2 14.20
CAMPBELL*	KY	F855 1 7.0 7.2 14.20
4 13.00	)	
FAITH LONDON	2097	Judge 1 2 Total Pass 1 6.3 6.7 13.00
	ОК	
5 12.30	)	
HOLLY	2096	Judge 1 2 Total Pass 1 6.2 6.1 12.30
<b>BERMAN-</b>	МО	
CARTER		
6 1.20	)	
ELIZABETH	2099	Judge 1 2 Total Pass 1 0.5 0.7 1.20
CORNETT	KY	
7 0.90	)	
SERENA HOUSE	2095	Judge 1 2 Total Pass 1 0.6 0.3 0.90
	МО	

2012 AAU JUNIOR OLYMPICS - T&T COMPETITION

Page 146 of 209

# **Event Scores** TRAMP Beginner Girls 8 Year Olds

	Comp	
Name	Team	S C O R E S
1 15.8	0	
HALEY FEIGEL	2112	Judge 1 2 Total Pass 1 7.7 8.1 15.80
	KY	
2 15.6	0	
MACY	2110	Judge 1 2 Total Pass 1 7.4 8.2 15.60
METCALF	KY	
3 15.3	0	
JORDAN	2114	Judge 1 2 Total Pass 1 7.6 7.7 15.30
PITTMAN	ОК	
4 14.4	0	
HAILEY ELAM	2116	Judge 1 2 Total Pass 1 7.1 7.3 14.40
	ОК	
5 10.4	0	
ISABELLA	2113	Judge 1 2 Total Pass 1 5.6 4.8 10.40
WEBSTER	MI	
6 8.5	0	
MICAH	2115	Judge 1 2 Total Pass 1 3.9 4.6 8.50
WILLIAMS	MI	
<u>THE FOLLOWING A</u>	ARE SCRATCHES	
0.0	0	
<b>BE'AJAH</b>	2111	* * * * * S C R A T C H E D * * * * *
COOPER	MI	

2012 AAU JUNIOR OLYMPICS - T&T COMPETITION

**Event Scores** 

Page 147 of 209

**TRAMP Beginner Girls 9 Year Olds** 

	Comp	
Name	Team	SCORES
1 17.7	0	
GRACE EPPERSON	2128 KY	Judge 1 2 Total Pass 1 8.8 8.9 17.70
2 17.2	0	
KATLYN BILINSKY	2147 IL	Judge 1 2 Total Pass 1 8.4 8.8 17.20
3 16.9	0	
JORDYN BLAIR	2146 KY	Judge 1 2 Total Pass 1 8.2 8.7 16.90
4 15.8	0	
SOFIA TUBBS	2130 FL	Judge 1 2 Total Pass 1 7.9 7.9 15.80
5 15.7	0	
ZARA COMBS	2129 OK	Judge 1 2 Total Pass 1 8.3 7.4 15.70
6 15.6	0	
*NATALEY FUGATE*	2142 KY	Judge 1 2 Total Pass 1 8.0 7.6 15.60
7 14.1	0	
MARY ABRAMS	2145 OH	Judge 1 2 Total Pass 1 7.3 6.8 14.10
8 13.1	0	
ALLISON BAUM	2144 KY	Judge 1 2 Total Pass 1 6.6 6.5 13.10
9 12.4	0	
EMILY STOCKHOLM	2131 OK	Judge 1 2 Total Pass 1 6.2 6.2 12.40
10 10.9	0	

2012 AAU JUNIOR OLYMPICS - T&T COMPETITION

July 27, 2012 4:09 pm

# **Event Scores**

Page 148 of 209

#### **TRAMP Beginner Girls 9 Year Olds**

	Comp	
Name	Team	SCORES
JOSELYN	2143	Judge 1 2 Total Pass 1 5.8 5.1 10.90
WATSON	MI	
11 4	.90	
TANA KORB	2127	Judge 1 2 Total Pass 1 2.2 2.7 4.90
	ОК	

2012 AAU JUNIOR OLYMPICS - T&T COMPETITION

**Event Scores** 

Page 149 of 209

#### **TRAMP Beginner Girls 10 Year Olds**

Name 18.	Comp Team 10	S C O R E S
CEDAR STEWART	2160 OK	Judge 1 2 Total Pass 1 8.9 9.2 18.10
2 13. KAILYNN WEATHERSPO N	2158	Judge 1 2 Total Pass 1 6.5 7.2 13.70
3 13. HALEY GLASS		Judge 1 2 Total Pass 1 6.7 6.9 13.60

2012 AAU JUNIOR OLYMPICS - T&T COMPETITION

**Event Scores** 

Page 150 of 209

#### **TRAMP Beginner Girls 11 Year Olds**

Name	Comp Team	S C O R E S
1 17	<b>.80</b>	
RACHEL STOCKER	2171 OH	Judge 1 2 Total Pass 1 9.0 8.8 17.80
2 17	.50	
ALEXIS JAMISON	2172 KY	Judge 1 2 Total Pass 1 8.9 8.6 17.50
<u>THE FOLLOWIN</u>	GARE SCRATCHES	
0	.00	
TAJAH JONE	S 2173 MI	* * * * * SCRATCHED * * * * *

2012 AAU JUNIOR OLYMPICS - T&T COMPETITION

July 27, 2012 4:09 pm

## **Event Scores**

Page 151 of 209

## **TRAMP Beginner Girls 12 Year Olds And Over**

	Comp	
Name	Team	S C O R E S
ABIGAIL IDLMAN	<b>0.00</b> <sup>2184</sup> OK	

2012 AAU JUNIOR OLYMPICS - T&T COMPETITION

July 27, 2012 4:09 pm

## **Event Scores**

Page 152 of 209

### **TRAMP Beginner Boys 4 Year Olds And Under**

	Comp	
Name	Team	S C O R E S
1 9.	.80	
CALLEN FREI	DA 2195 OH	Judge 1 2 Total Pass 1 4.8 5.0 9.80
2 4.	.70	
BRANDON HOUSE	2196 MO	Judge 1 2 Total Pass 1 2.1 2.6 4.70

2012 AAU JUNIOR OLYMPICS - T&T COMPETITION

# **Event Scores**

Page 153 of 209

### **TRAMP Beginner Boys 7 - 8 Year Olds**

Name	Comp Team	SCORES
1 16	5.00	
JOSHUA HEFFNER	2208 OH	Judge 1 2 Total Pass 1 7.6 8.4 16.00
2 15	5.30	
GUY BAILEY	2207 KY	Judge 1 2 Total Pass 1 7.3 8.0 15.30

2012 AAU JUNIOR OLYMPICS - T&T COMPETITION

July 27, 2012 4:09 pm

## **Event Scores**

Page 154 of 209

### **TRAMP Beginner Boys 11 Year Olds And Over**

		Comp						
Name	Name Team		SCORES					
1	13.00							
D'SEAN	PARKER	2219 MI	Judge Pass 1	1 6.7		Total 13.00		

2012 AAU JUNIOR OLYMPICS - T&T COMPETITION

**Event Scores** 

Page 155 of 209

#### **TRAMP** Novice Girls 6 Year Olds And Under

Name	Comp Team	SCORES
1 16.90	)	
ADDISON OTTO	2230 IL	Judge 1 2 Total Pass 1 8.5 8.4 16.90
2 15.60	)	
*MADISON GIBSON*	2234 KY	Judge 1 2 Total Pass 1 7.7 7.9 15.60
3 14.90	)	
GRACE BURGESS	2231 KY	Judge 1 2 Total Pass 1 7.5 7.4 14.90
4 14.80	)	
ISABELLA HALL MORRIS	- 2233 FL	Judge 1 2 Total Pass 1 7.7 7.1 14.80
5 12.80	)	
ALYSSA SHARP	2235 TX	Judge 1 2 Total Pass 1 6.1 6.7 12.80
6 12.70	)	
JESSICA SMITH	2232 OK	Judge 1 2 Total Pass 1 6.3 6.4 12.70

2012 AAU JUNIOR OLYMPICS - T&T COMPETITION

**Event Scores** 

Page 156 of 209

#### **TRAMP Novice Girls 7 Year Olds**

	Comp	
Name	Team	S C O R E S
1 16.5	50	
RYLEE THOMA	<b>S</b> 2250 IL	Judge 1 2 Total Pass 1 8.4 8.1 16.50
2 15.5	50	
ZOE MERRIMA	N 2247 IL	Judge 1 2 Total Pass 1 7.8 7.7 15.50
3 15.4	•0	
TALIA SMALL	2249 IN	Judge 1 2 Total Pass 1 7.8 7.6 15.40
4 14.9	00	
JAZZLYN SMIT	<b>'H</b> 2246 TX	Judge 1 2 Total Pass 1 7.3 7.6 14.90
5 14.0	)0	
MACKENZIE MARTINEZ	2252 MO	Judge 1 2 Total Pass 1 7.2 6.8 14.00
6 12.9	0	
JENNA NEIL	2251 IL	Judge 1 2 Total Pass 1 6.0 6.9 12.90
7 9.4	40	
OLIVIA RATCLIFF	2254 OH	Judge 1 2 Total Pass 1 4.5 4.9 9.40
8 6.6	<b>50</b>	
MACKENZIE ELDER	2253 TX	Judge 1 2 Total Pass 1 3.4 3.2 6.60
9 2.5	50	
MEGHAN MAHER	2248 KY	Judge 1 2 Total Pass 1 1.3 1.2 2.50

2012 AAU JUNIOR OLYMPICS - T&T COMPETITION

**Event Scores** 

Page 157 of 209

#### **TRAMP Novice Girls 8 Year Olds**

	Comp	
<u>Name</u> 1 18.20	Team	S C O R E S
KENZIE WEILER	2285 IL	Judge 1 2 Total Pass 1 9.0 9.2 18.20
2 17.70		
TATUM OUTLAW	2281 IL	Judge 1 2 Total Pass 1 8.9 8.8 17.70
3 17.50		
ANALESE MARTINEZ	2269 IL	Judge 1 2 Total Pass 1 8.7 8.8 17.50
4 17.30		
JUSTINE GREGG	2287 IN	Judge 1 2 Total Pass 1 8.7 8.6 17.30
5 16.00		
REESE WARCHOL	2266 IL	Judge 1 2 Total Pass 1 8.3 7.7 16.00
6 15.80		
JENNIFER SODE	2284 IL	Judge 1 2 Total Pass 1 7.8 8.0 15.80
7 15.20		
JENNA STREATER	2270 OK	Judge 1 2 Total Pass 1 7.5 7.7 15.20
8 14.80		
AUTUMN McDANIEL	2286 OK	Judge 1 2 Total Pass 1 7.7 7.1 14.80
9 14.70		
REMI DELONG	2282 GA	Judge 1 2 Total Pass 1 7.2 7.5 14.70
10 14.60		

2012 AAU JUNIOR OLYMPICS - T&T COMPETITION

**Event Scores** 

Page 158 of 209

#### **TRAMP Novice Girls 8 Year Olds**

Name SANIYAH ODEN	Comp Team 2268 TN	<b>S C O R E S</b> Judge 1 2 Total Pass 1 7.2 7.4 14.60
11 13.80 RYLEIGH	2265 OH	Judge 1 2 Total Pass 1 7.0 6.8 13.80
JOHNSON 12 13.30		Judge 1 2 Total
EMMA LAROCHE	2267 KY	Judge 1 2 Total Pass 1 6.9 6.4 13.30
<i>13</i> <b>10.80</b> GRACE LONGEY		Judge 1 2 Total Pass 1 5.4 5.4 10.80

2012 AAU JUNIOR OLYMPICS - T&T COMPETITION

Page 159 of 209

## **Event Scores** TRAMP Novice Girls 9 Year Olds

Niemer	Comp Team	S C O D E S
<u>Name</u>	<b>'.70</b>	S C O R E S
I ISABELLA KAYLOR	2316 IL	Judge 1 2 Total Pass 1 9.1 8.6 17.70
NALEA EVAN	<b>NS</b> 2300 IA	Judge 1 2 Total Pass 1 8.8 8.9 17.70
2 17	.50	
RAILEY BLANKENSH	2317 IP OK	Judge 1 2 Total Pass 1 8.7 8.8 17.50
3 17	.40	
LAUREN DEN	IA 2299 IL	Judge 1 2 Total Pass 1 8.6 8.8 17.40
4 17	.30	
*MYRA DAV	I <b>S*</b> 2298 KY	Judge 1 2 Total Pass 1 8.5 8.8 17.30
5 17	.10	
SKYANNE SLONE	2318 KY	Judge 1 2 Total Pass 1 8.7 8.4 17.10
6 16	5.90	
ALLISON YOUNG	2302 OH	Judge 1 2 Total Pass 1 8.4 8.5 16.90
7 16	5.60	
SHANNON McDERMOTT	2315 Г IL	Judge 1 2 Total Pass 1 8.4 8.2 16.60
8 14	.50	
ABIGAIL LADEN'9	2314 OK	Judge 1 2 Total Pass 1 7.1 7.4 14.50
9 0	.00	

2012 AAU JUNIOR OLYMPICS - T&T COMPETITION

**Event Scores** 

Page 160 of 209

#### **TRAMP Novice Girls 9 Year Olds**

	Comp	~	~ ~		~
Name	Team	S	CΟ	RΕ	S
CATIE OERTHER	2301 KY	Judge Pass 1	1 0.0	2 0.0	Total 0.00
KAYLA KUEHN	2313 TX	Judge Pass 1			Total 0.00

2012 AAU JUNIOR OLYMPICS - T&T COMPETITION

Page 161 of 209

## **Event Scores** TRAMP Novice Girls 10 Year Olds

	Comp	
Name	Team	S C O R E S
1 17.9	0	
KATIE GRIER	2334	Judge 1 2 Total Pass 1 8.7 9.2 17.90
	ОН	
2 17.4	0	
*MAKENNA	2332	Judge 1 2 Total Pass 1 8.6 8.8 17.40
ATTEBERRY*	IL	
3 17.1	0	
RILEY	2330	Judge 1 2 Total Pass 1 8.5 8.6 17.10
BLALOCK	OK	
4 16.8	0	
ALEXA WESLEY	2335	Judge 1 2 Total Pass 1 8.5 8.3 16.80
	KY	1433 1 0.5 0.5 10.00
5 16.2	0	
SHANNON	2329	Judge 1 2 Total Pass 1 7.8 8.4 16.20
LONEY	IA	
6 15.8	0	
GRACE	2331	Judge 1 2 Total Pass 1 7.9 7.9 15.80
WILLIAMS	IL	
7 15.6	0	
ALISON HU	2333	Judge 1 2 Total Pass 1 7.7 7.9 15.60
	GA	Fass 1 1.7 7.9 13.00
8 14.8	0	
MACALAH	2336	Judge 1 2 Total Pass 1 7.1 7.7 14.80
TURNER	ОК	
9 10.4	0	
TANIA FLORES	2337	Judge 1 2 Total Pass 1 5.2 5.2 10.40
	TX	Pass 1 5.2 5.2 10.40

2012 AAU JUNIOR OLYMPICS - T&T COMPETITION

**Event Scores** 

Page 162 of 209

**TRAMP Novice Girls 11 Year Olds** 

	C	Comp	
Name	Т	Team	SCORES
1	17.90		
*McCALI		2348	Judge 1 2 Total Pass 1 9.0 8.9 17.90
DAVIS*		KY	
2	17.80		
STEPHAN		2366	Judge 1 2 Total Pass 1 8.8 9.0 17.80
BILINSKY	Y	IL	
3	17.50		
EMMA ST	FEINER	2367	Judge 1 2 Total Pass 1 8.7 8.8 17.50
		IL	
4	17.10		
REAGAN	PETITT	2350 IL	Judge 1 2 Total Pass 1 8.5 8.6 17.10
5	16.80		
EMMA FI		2353	Judge 1 2 Total
	SIILA	KY	Pass 1 8.0 8.8 16.80
6	16.70		
KARLEE		2364	Judge 1 2 Total Pass 1 8.3 8.4 16.70
CAMMAH	RATA	OH	
7	16.50		
<b>*BRITTA</b>	NY	2370	Judge 1 2 Total Pass 1 8.4 8.1 16.50
GILLIAM	[*	KY	
8	16.30		
MARLEN	A	2349	Judge 1 2 Total Pass 1 8.2 8.1 16.30
MORIS		TN	
SKYLAR		2368	Judge 1 2 Total Pass 1 8.1 8.2 16.30
STRUNK		KY	
9	15.00		

2012 AAU JUNIOR OLYMPICS - T&T COMPETITION

**Event Scores** 

Page 163 of 209

#### **TRAMP Novice Girls 11 Year Olds**

Name VANESSA EVANS	Comp Team 2351 OH	<b>S C O R E S</b> Judge 1 2 Total Pass 1 7.4 7.6 15.00
<i>10</i> 12.	.20	
*FAITH ZARRICK*	2369 MO	Judge 1 2 Total Pass 1 6.1 6.1 12.20
<i>11</i> 10.	.90	
KAYLA HANOVER	2365 TX	Judge 1 2 Total Pass 1 5.3 5.6 10.90
12 8.	.90	
KENLEY TAYLOR	2352 OK	Judge 1 2 Total Pass 1 4.5 4.4 8.90

2012 AAU JUNIOR OLYMPICS - T&T COMPETITION

**Event Scores** 

Page 164 of 209

**TRAMP Novice Girls 12 Year Olds** 

	Comp	
Name	Team	S C O R E S
1 17.30	)	
*GRACE CONLEY*	2383 KY	Judge 1 2 Total Pass 1 8.8 8.5 17.30
2 15.10	)	
ABBIE MERRIMAN	2382 IL	Judge 1 2 Total Pass 1 7.7 7.4 15.10
3 13.70	)	
JERRYN PUCKETT	2385 TN	Judge 1 2 Total Pass 1 6.7 7.0 13.70
4 13.50	)	
ASHLEIGH PEVEAR	2386 TX	Judge 1 2 Total Pass 1 7.0 6.5 13.50
5 2.60	)	
TAYLOR KING	2384 MI	Judge 1 2 Total Pass 1 1.4 1.2 2.60
6 0.00	)	
ALLISON CUDD	2381 OK	Judge 1 2 Total Pass 1 0.0 0.0 0.00

2012 AAU JUNIOR OLYMPICS - T&T COMPETITION

**Event Scores** 

Page 165 of 209

#### **TRAMP Novice Girls 13 - 14 Year Olds**

	Comp	
Name	Team	S C O R E S
1 10	5.80	
KATIE ARNI		Judge 1 2 Total Pass 1 8.4 8.4 16.80
	KY	
2 10	5.20	
KIMBERLY QUARY	2397 OK	Judge 1 2 Total Pass 1 8.2 8.0 16.20
3 15	5.70	
ALLISON RHODES	2401 OK	Judge 1 2 Total Pass 1 7.8 7.9 15.70
4 15	5.40	
BRIANNA JOHNSON	2403 MI	Judge 1 2 Total Pass 1 7.7 7.7 15.40
5 15	5.20	
ALEXZANDI IZZARD	REA 2399 IL	Judge 1 2 Total Pass 1 7.8 7.4 15.20
6 14	4.90	
HANNA ZANCHO	2400 IL	Judge 1 2 Total Pass 1 7.7 7.2 14.90
7 14	4.50	
HANNA FLETCHER	2404 OK	Judge 1 2 Total Pass 1 7.5 7.0 14.50
<u>THE FOLLOWI</u>	NG ARE SCRATCHE	<u>S</u>
(	).00	
ANGELA SALVATORE	2402 2 NY	* * * * * SCRATCHED * * * * *

2012 AAU JUNIOR OLYMPICS - T&T COMPETITION

**Event Scores** 

Page 166 of 209

#### **TRAMP** Novice Girls 15 Year Olds And Over

Name	Comp Team	SCORES
1 17	7.20	
ERIN DEMA	2417 IL	Judge 1 2 Total Pass 1 8.5 8.7 17.20
2 10	5.30	
MADISON MARTIN	2415 OK	Judge 1 2 Total Pass 1 8.1 8.2 16.30
3 14	4.90	
LAKEN PUCKETT	2416 TN	Judge 1 2 Total Pass 1 7.2 7.7 14.90

2012 AAU JUNIOR OLYMPICS - T&T COMPETITION

## **Event Scores**

Page 167 of 209

#### **TRAMP** Novice Boys 6 Year Olds And Under

	Comp		
Name	Team	S C O R E S	
1	15.00		
DEVIN WYNGA	2429 ANT FL	Judge 1 2 Total Pass 1 7.4 7.6 15.00	
2	14.50		
DOUGL LACKL		Judge 1 2 Total Pass 1 7.5 7.0 14.50	

2012 AAU JUNIOR OLYMPICS - T&T COMPETITION

July 27, 2012 4:09 pm

### **Event Scores**

Page 168 of 209

#### **TRAMP Novice Boys 7 - 8 Year Olds**



2012 AAU JUNIOR OLYMPICS - T&T COMPETITION

**Event Scores** 

Page 169 of 209

### **TRAMP Novice Boys 9 - 10 Year Olds**

	Comp	
Name	Team	S C O R E S
1 1	15.60	
KADEN HA	<b>YES</b> 2452 OK	Judge 1 2 Total Pass 1 8.0 7.6 15.60
2 1	14.80	
JONATHAN GARVEY	N 2451 MO	Judge 1 2 Total Pass 1 7.5 7.3 14.80

2012 AAU JUNIOR OLYMPICS - T&T COMPETITION

# **Event Scores**

Page 170 of 209

### **TRAMP Novice Boys 11 - 12 Year Olds**

Name	Comp Team	SCORES
1 12.4 DEDDRICK WIGGINS	40 2463 MI	Judge 1 2 Total Pass 1 6.2 6.2 12.40

2012 AAU JUNIOR OLYMPICS - T&T COMPETITION

**Event Scores** 

Page 171 of 209

**TRAMP Intermediate Girls 8 Year Olds And Under** 

		Comp				
Name		Team	S	СО	RE	S
1	16.60					
KIRA F	RICHARDS	2478	Judge Pass 1	1 8.6	2 8.0	Total 16.60
		IL	1000 1	0.0	0.0	10.00
2	16.20					
JAEDY	N	2492	Judge Pass 1	1	2 8.3	Total 16.20
STONE		ОН	1433 1	1.5	0.5	10.20
3	15.90					
KENDA		2476	Judge Pass 1	1	2 8.3	Total 15.90
BURGE		KY	1435 1	7.0	0.5	13.90
4	15.50					
KASSII	<b>DY BURKE</b>	2494	Judge Pass 1	1 7.8	2 7.7	Total 15.50
		KY				
5	14.80					
FAITH		2475	Judge Pass 1	1 7.5	2 7.3	Total 14.80
DEACE	TIS	IL				
6	14.30					
KARSC	N	2493	Judge Pass 1	1 7.3	2 7.0	Total 14.30
LOFTI	N	ТХ				
7	12.60					
ELIZAI	BETH	2474	Judge Pass 1	1 6.5	2 6.1	Total 12.60
BIDEL		ТХ	1000 1	0.0	0.1	12100
8	11.00					
GENNA	CRAFTS	2490	Judge Pass 1	1 5.6		Total 11.00
		TX	rass i	5.0	5.4	11.00
9	10.80					
BRAND	I	2491	Judge Pass 1	1 5.8	2 5.0	Total 10.80
MOLIN	A	ТХ				
10	9.70					
- •						

2012 AAU JUNIOR OLYMPICS - T&T COMPETITION

**Event Scores** 

Page 172 of 209

#### **TRAMP Intermediate Girls 8 Year Olds And Under**

Name ASHLYN TABOR	Comp Team 2479 TX	<b>S C O R E S</b> Judge 1 2 Total Pass 1 5.0 4.7 9.70
11 4.00 ALEXIS SMOTHERMON	2495 TX	Judge 1 2 Total Pass 1 2.6 1.4 4.00
12 3.00 DELANEIGH DODD	2477 TX	Judge 1 2 Total Pass 1 1.8 1.2 3.00

2012 AAU JUNIOR OLYMPICS - T&T COMPETITION

**Event Scores** 

Page 173 of 209

#### **TRAMP Intermediate Girls 9 - 10 Year Olds**

	(	Comp				
Name	r	Геат		SCO	RES	S
1	17.20					
AMBEI RUSSE		2540 OH	Judo Pass 1		2 8.6	Total 17.20
2	16.50					
BROOF ROCHI		2506 KY	Judo Pass 1			Total 16.50
3	15.70					
CHLOP	E SCOTT	2512 OH	Judo Pass 1		2 8.0	Total 15.70
4	15.40					
JADEN	NOBLE	2523 KY	Judo Pass 1			Total 15.40
5	15.20					
ISABEI VINCE		2541 IL	Judo Pass 1		2 7.3	Total 15.20
HALLI	CAUDILL	2509 KY	Judo Pass 1		2 7.4	Total 15.20
6	15.00					
EMILY	BURKE	2546 KY	Judo Pass 1		2 7.3	Total 15.00
7	13.90					
JESSIC MARAI		2524 FL	Judo Pass 1		2 6.6	Total 13.90
8	13.80					
JILLIA KRAW		2545 TX	Judo Pass 1		2 6.9	Total 13.80
NAKIY MOSTI		2507 TN	Judo Pass 1			Total 13.80

2012 AAU JUNIOR OLYMPICS - T&T COMPETITION

**Event Scores** 

Page 174 of 209

#### **TRAMP Intermediate Girls 9 - 10 Year Olds**

	Comp	
Name	Team	S C O R E S
9 13.7	0	
RAVEN FITTS	2510	Judge 1 2 Total Pass 1 7.0 6.7 13.70
	TN	
10 13.3	0	
*ELLIE	2508	Judge 1 2 Total Pass 1 6.8 6.5 13.30
HOUSER*	IL	
11 12.9	0	
MCKENZI	2527	Judge 1 2 Total Pass 1 6.8 6.1 12.90
WHITEHEAD	IL	
CAMERON	2528	Judge 1 2 Total Pass 1 6.7 6.2 12.90
STEWART	OK	
12 10.2	0	
JEAN-MARIE	2543	Judge 1 2 Total Pass 1 5.6 4.6 10.20
MARTIN	TX	
13 2.8	0	
AUBREY	2544	Judge 1 2 Total Pass 1 1.7 1.1 2.80
CARTER	TX	
14 1.6	0	
ASHLEY	2529	Judge 1 2 Total Pass 1 0.9 0.7 1.60
KRESTA	TX	
15 0.1	0	
KIERSTIN	2511	Judge 1 2 Total Pass 1 0.1 0.0 0.10
CARTER	TX	
<i>16</i> 0.0	0	
AMBER CORK	2542	Judge 1 2 Total Pass 1 0.0 0.0 0.00
	TX	
<u>THE FOLLOWING A</u>		
0.0	0	

2012 AAU JUNIOR OLYMPICS - T&T COMPETITION

July 27, 2012 4:09 pm

## **Event Scores**

Page 175 of 209

#### **TRAMP Intermediate Girls 9 - 10 Year Olds**

Name	Comp Team	SCORES
CIERRA	2526	<b>SCORES</b> ***** SCRATCHED ****
COOMER	KY	
EMILIA IDLEMAN	2525 OK	* * * * * S C R A T C H E D * * * * *

2012 AAU JUNIOR OLYMPICS - T&T COMPETITION

**Event Scores** 

Page 176 of 209

#### **TRAMP Intermediate Girls 11 - 12 Year Olds**

	Comp	
Name	Team	S C O R E S
1 17.40	)	
*AMANDA BACK*	2557 KY	Judge 1 2 Total Pass 1 8.6 8.8 17.40
2 17.20	)	
TIFFANY RUSSELL	2579 ОН	Judge 1 2 Total Pass 1 8.6 8.6 17.20
3 16.50	)	
GABRIELLA HALL-PRICE	2558 FL	Judge 1 2 Total Pass 1 8.3 8.2 16.50
4 16.40	)	
ELIVIA GIBSON	2576 KY	Judge 1 2 Total Pass 1 8.2 8.2 16.40
5 16.00	)	
KIMMY HAMMOND	2559 IL	Judge 1 2 Total Pass 1 8.1 7.9 16.00
6 15.90	)	
*MADISON CAMPBELL*	2560 KY	Judge 1 2 Total Pass 1 8.0 7.9 15.90
7 15.50	)	
ALLY LAGUNZAD	2575 ОН	Judge 1 2 Total Pass 1 7.8 7.7 15.50
8 14.90	)	
MADISON HALL	2561 IN	Judge 1 2 Total Pass 1 7.7 7.2 14.90
SARAH GALLIMORE	2578 IL	Judge 1 2 Total Pass 1 7.5 7.4 14.90
KAYLA HYME	2563 ОН	Judge 1 2 Total Pass 1 7.3 7.6 14.90

2012 AAU JUNIOR OLYMPICS - T&T COMPETITION

**Event Scores** 

Page 177 of 209

#### **TRAMP Intermediate Girls 11 - 12 Year Olds**

Name	Comp Team	SCORES
	<b>4.80</b>	
HAILEY HACKER	2562 OH	Judge 1 2 Total Pass 1 7.8 7.0 14.80
10 1	4.00	
KIMBERLY MILLER	2580 ОК	Judge 1 2 Total Pass 1 7.2 6.8 14.00
11 1	3.40	
ALANA PITTMAN	2574 OK	Judge 1 2 Total Pass 1 6.7 6.7 13.40
12 1	1.30	
ASHLEY SH	<b>IARP</b> 2577 TX	Judge 1 2 Total Pass 1 5.9 5.4 11.30

2012 AAU JUNIOR OLYMPICS - T&T COMPETITION

**Event Scores** 

Page 178 of 209

#### **TRAMP Intermediate Girls 13 - 14 Year Olds**

S C O R E S         adge       1       2       Total         1       8.3       8.5       16.80         adge       1       2       Total         1       8.0       8.5       16.50         adge       1       2       Total         1       7.8       7.8       15.60
1 8.3 8.5 16.80 adge 1 2 Total 1 8.0 8.5 16.50
1 8.3 8.5 16.80 adge 1 2 Total 1 8.0 8.5 16.50
udge 1 2 Total 1 8.0 8.5 16.50
1 8.0 8.5 16.50
1 8.0 8.5 16.50
udge 1 2 Total
1 7.8 7.8 15.80
ndge 1 2 Total 1 7.6 7.8 15.40
adge 1 2 Total 1 8.0 7.4 15.40
ndge 1 2 Total 1 7.7 7.1 14.80
ndge 1 2 Total 1 7.1 6.7 13.80
ndge 1 2 Total 1 3.5 2.8 6.30
ndge 1 2 Total 1 2.9 2.8 5.70

0.00

2012 AAU JUNIOR OLYMPICS - T&T COMPETITION

July 27, 2012 4:09 pm

## **Event Scores**

Page 179 of 209

#### **TRAMP Intermediate Girls 13 - 14 Year Olds**

	Comp	
Name	Team	SCORES
KASSIDY	2591	* * * * * SCRATCHED * * * * *
WOODS	TN	

2012 AAU JUNIOR OLYMPICS - T&T COMPETITION

**Event Scores** 

Page 180 of 209

**TRAMP Intermediate Girls 15 Year Olds And Over** 

	Comp	
Name	Team	S C O R E S
1 14	.10	
SADIE STOV	ER 2613 OH	Judge 1 2 Total Pass 1 7.0 7.1 14.10
2 13	3.90	
CORIE SEMBACH	2614 IL	Judge 1 2 Total Pass 1 7.3 6.6 13.90
3 12	2.00	
JASMINE SANDORA	2612 IL	Judge 1 2 Total Pass 1 5.7 6.3 12.00
<u>THE FOLLOWIN</u>	NG ARE SCRATCHES	
0	.00	
*EMILY HOLMES*	2611 OK	* * * * * SCRATCHED * * * * *

July 27, 2012 4:09 pm

### **Event Scores**

Page 181 of 209

### **TRAMP Intermediate Boys 8 Year Olds And Under**

Name	Comp Team	SCORES
THE FOLLOWIN	<u>G ARE SCRATCHES</u>	
0.	.00	
MICHAEL JONES	2625 KY	

2012 AAU JUNIOR OLYMPICS - T&T COMPETITION

**Event Scores** 

Page 182 of 209

### Tramp Sub Advanced Girls 9 - 10 Year Olds

		Comp					
Name	,	Геат		S C	ORES		
1	19.60						
KAILY	YN	2653	Judge Pass 1	1 8.0	2 Diff 7.7 3.9	Total 19.60	
STUF	FINGS	IL					
2	18.80						
DELA	YNIE	2640	Judge Pass 1	1 7.4	2 Diff 7.6 3.8	Total 18.80	
GROV	Έ	IN	1455 1	. 1	,	10.00	
3	18.20						
OLIVI	A HADLEY	2660	Judge Pass 1	1 7.3	2 Diff 7.1 3.8	Total 18.20	
·		IL	1000 1	,	,. <u>.</u> 3.0	13.20	
EAST	ON OTTO	2639	Judge Pass 1	1 7.5	2 Diff 7.9 2.8	Total 18.20	
		IL					
4	18.10						
RYLE	E	2641	Judge Pass 1	1 6.9	2 Diff 7.1 4.1	Total 18.10	
HORN	ISBY	KY					
JACL		2658	Judge Pass 1	1 7.1	2 Diff 7.2 3.8	Total 18.10	
BART	HELME	IL					
5	17.90						
ALEX	IS CLARK	2642	Judge Pass 1	1 7.3	2 Diff 7.5 3.1	Total 17.90	
		IA					
LYNN		2636 IL	Judge Pass 1	1 7.2	2 Diff 7.5 3.2	Total 17.90	
THOM		IL					
6	17.60						
ABIGA	AIL SMITH	2657	Judge Pass 1	1 7.0	2 Diff 7.4 3.2	Total 17.60	
		TN					
7	17.20						
JOZIE	GREGG	2654	Judge Pass 1		2 Diff 6.7 3.2	Total 17.20	
		IN	1455 1		J., J.L		
8	15.90						
~							

2012 AAU JUNIOR OLYMPICS - T&T COMPETITION

# **Event Scores**

Page 183 of 209

### Tramp Sub Advanced Girls 9 - 10 Year Olds

Name HANNAH GREEN	Comp Team V 2656 TN	<b>S C O R E S</b> Judge 1 2 Diff Total Pass 1 6.6 6.1 3.2 15.90
9 15.6	0	
ALLISON BARBER	2655 ОН	Judge 1 2 Diff Total Pass 1 6.0 5.8 3.8 15.60
10 11.10	0	
KATELYNN BARNETT	2637 TX	Judge 1 2 Diff Total Pass 1 4.1 4.5 2.5 11.10
11 10.80	0	
GRACIE PENA	2638 TX	Judge 1 2 Diff Total Pass 1 4.0 4.2 2.6 10.80
12 5.20	0	
JORDYN DODD	2659 TX	Judge 1 2 Diff Total Pass 1 1.1 1.8 2.3 5.20

2012 AAU JUNIOR OLYMPICS - T&T COMPETITION

**Event Scores** 

Page 184 of 209

### Tramp Sub Advanced Girls 11 - 12 Year Olds

	Comp	
Name	Team	S C O R E S
1 21.00		
ELIE FERMANN	2676 OH	Judge 1 2 Diff Total Pass 1 8.0 8.6 4.4 21.00
2 20.20		
AVERY MILLS	2678 OH	Judge 1 2 Diff Total Pass 1 8.5 8.2 3.5 20.20
3 19.90		
ALEXIS SCHALL	2673 IL	Judge 1 2 Diff Total Pass 1 7.8 7.7 4.4 19.90
4 19.40		
KARSYN GARRISON	2679 IL	Judge 1 2 Diff Total Pass 1 7.7 8.0 3.7 19.40
5 17.90		
ABBEY WILSON	2674 ОН	Judge 1 2 Diff Total Pass 1 7.1 7.4 3.4 17.90
6 17.80		
HALEY ROBINSON	2672 KY	Judge 1 2 Diff Total Pass 1 7.2 6.7 3.9 17.80
7 17.50		
CHYLYNN BARNES	2671 TN	Judge 1 2 Diff Total Pass 1 6.9 7.4 3.2 17.50
8 17.30		
RACHEL NEWTON	2675 ОН	Judge 1 2 Diff Total Pass 1 6.5 6.9 3.9 17.30
9 1.80		
ELLIE BARMES	2677 IN	Judge 1 2 Diff Total Pass 1 0.0 0.0 1.8 1.80

2012 AAU JUNIOR OLYMPICS - T&T COMPETITION

**Event Scores** 

Page 185 of 209

### Tramp Sub Advanced Girls 13 - 14 Year Olds

	Comp			
Name	Team		SCORES	
1 20.70				
CALYSTA	2690	Judge	1 2 Diff	Total
GUZMAN	TX	Pass 1	8.2 8.1 4.4	20.70
2 20.60				
SYDNEY ISLER	2692	Judge	1 2 Diff	Total
	IN	Pass 1	8.4 8.4 3.8	20.60
3 20.00				
MAKAYELA	2691	Judge	1 2 Diff	Total
BANKS	KY	Pass 1	7.9 7.6 4.5	20.00
4 19.30				
JENNIE	2698	Judge	1 2 Diff	Total
ELDRIDGE	KY	Pass 1	7.5 7.4 4.4	19.30
5 18.80				
KATIE ISLER	2694	Judge	1 2 Diff	Total
	IN	Pass 1	7.2 7.8 3.8	18.80
EMILE VINSON	2695	Judge	1 2 Diff	Total
	IA	Pass 1	7.2 7.3 4.3	18.80
6 18.70				
JOANNA	2693	Judge	1 2 Diff	Total
RUSSELL	GA	Pass 1	7.3 7.6 3.8	18.70
ALLISON	2696	Judge	1 2 Diff	Total
NORDVALL	IL	Pass 1	6.8 7.3 4.6	18.70
7 17.80				
KYLIE	2697	Judge	1 2 Diff	Total
CRAWFORD	TN	Pass 1	7.0 7.0 3.8	17.80
8 17.20				
CHLOE WRIGHT	2699	Judge	1 2 Diff	Total
	GA	Pass 1	6.8 6.6 3.8	17.20

2012 AAU JUNIOR OLYMPICS - T&T COMPETITION

**Event Scores** 

Page 186 of 209

### Tramp Sub Advanced Girls 15 - 16 Year Olds

	C	omp							
Name	Т	eam			S C	O R	ΕS		
1	18.70								
HAILEY LAUGHLI	N	2713 IL	P	Judge ass 1	1 7.3		Diff 3.4	Total 18.70	
2	18.30								
HALEY NEWTON		2711 OH	P	Judge ass 1	1 7.2	2 7.1	Diff 4.0	Total 18.30	
3	17.20								
AMY HUB	BARD	2710 TN	Р	Judge ass 1	1 6.6	2 6.8	Diff 3.8	Total 17.20	
4	15.80								
ELLECIA BITTNER		2712 IL	P	Judge ass 1	1 5.9		Diff 3.9	Total 15.80	
5	14.90								
COURTNE CAITHAM		2714 IL	Ρ	Judge ass 1	1 6.0		Diff 3.1	Total 14.90	

2012 AAU JUNIOR OLYMPICS - T&T COMPETITION

**Event Scores** 

Page 187 of 209

Tramp Sub Advanced Girls 17 Year Olds And Over

	Comp	
Name	Team	S C O R E S
<i>1</i> 19.1	10	
LANI SIEMS	2725 IL	Judge 1 2 Diff Total Pass 1 7.4 7.8 3.9 19.10
2 19.0	00	
CHELSEA VAN DUYNE	2726 MO	Judge 1 2 Diff Total Pass 1 7.4 7.4 4.2 19.00
3 17.	00	
KELSEY HYAT	T 2728 MO	Judge 1 2 Diff Total Pass 1 6.1 6.3 4.6 17.00
<u>THE FOLLOWING</u>	ARE SCRATCHES	
0.	00	
KENDRA KINNAMON	2727 OK	* * * * * SCRATCHED * * * * *

July 27, 2012 4:09 pm

### **Event Scores**

Page 188 of 209

### Tramp Sub Advanced Boys 8 Year Olds And Under

Nama	Comp Team	SCODES
Name <b>1</b>	<b>14.40</b>	S C O R E S
I DOMINI HAVERN	<b>CK</b> 2739	Judge 1 2 Diff Total Pass 1 5.6 5.7 3.1 14.40

2012 AAU JUNIOR OLYMPICS - T&T COMPETITION

## **Event Scores**

Page 189 of 209

### Tramp Sub Advanced Boys 11 - 12 Year Olds

Name	Comp Team	S C O R E S
1 20.9	0	
JACOB NEEL	2750 FL	Judge 1 2 Diff Total Pass 1 8.1 8.2 4.6 20.90
2 19.4	10	
NATHAN SANCHEZ	2751 FL	Judge 1 2 Diff Total Pass 1 7.4 7.4 4.6 19.40
3 15.5	50	
CORBAN MORRIS	2752 OK	Judge 1 2 Diff Total Pass 1 5.7 6.0 3.8 15.50

July 27, 2012 4:09 pm

### **Event Scores**

Page 190 of 209

#### Tramp Sub Advanced Boys 15 - 16 Year Olds



July 27, 2012 4:09 pm

### **Event Scores**

Page 191 of 209

#### **TRAMP Advanced Girls 8 Year Olds And Under**

Name	Comp Team	SCORES	
1	<b>22.10</b>	<b>BCOKES</b>	
- KEAGHA OTTO		Judge 1 2 3 4 Diff Total Pass 1 8.1 8.0 8.4 8.4 5.6 22.10	

2012 AAU JUNIOR OLYMPICS - T&T COMPETITION

# **Event Scores**

Page 192 of 209

#### **TRAMP Advanced Girls 9 - 10 Year Olds**

	Comp		
Name	Team	S C O R E S	
1	21.70		
OLIVIA DRAGUI(	2785 C <b>EVICH</b> TX	Judge 1 2 3 4 Diff Total Pass 1 8.3 8.3 8.4 8.5 5.0 21.70	

2012 AAU JUNIOR OLYMPICS - T&T COMPETITION

**Event Scores** 

Page 193 of 209

#### **TRAMP Advanced Girls 11 - 12 Year Olds**

Name	Comp Team	SCORES
1 23.2		
NOELLE COWAN	2801 FL	Judge 1 2 3 4 Diff Total Pass 1 7.2 7.6 7.5 7.2 8.5 23.20
2 22.6	0	
KATLYN BARBER	2800 OH	Judge 1 2 3 4 Diff Total Pass 1 8.5 8.0 8.5 8.0 6.1 22.60
3 22.2	0	
KAYLEY HALBROOK	2797 FL	Judge 1 2 3 4 Diff Total Pass 1 8.1 8.1 7.9 8.5 6.0 22.20
4 22.1	0	
KATIE LAMBERT	2796 OH	Judge 1 2 3 4 Diff Total Pass 1 8.0 8.6 8.3 8.2 5.6 22.10
5 21.4	0	
SIERRA BECK	2803 IL	Judge 1 2 3 4 Diff Total Pass 1 7.3 7.1 7.8 7.0 7.0 21.40
6 20.8	0	
MARY JO McGRATH	2802 FL	Judge 1 2 3 4 Diff Total Pass 1 7.4 7.5 7.8 7.2 5.9 20.80
7 15.7	0	
ANNA COPE	2798 TX	Judge 1 2 3 4 Diff Total Pass 1 5.8 5.3 5.8 4.8 4.6 15.70
8 7.1	0	
ALANA WILKERSON	2799 MO	Judge 1 2 3 4 Diff Total Pass 1 1.9 1.7 1.6 1.7 3.7 7.10

2012 AAU JUNIOR OLYMPICS - T&T COMPETITION

**Event Scores** 

Page 194 of 209

### **TRAMP Advanced Girls 13 - 14 Year Olds**

	Comp	
Name	Team	S C O R E S
1 23.6	<b>50</b>	
CAYLA DOMAGALA	2817 IL	Judge 1 2 3 4 Diff Total Pass 1 7.6 8.1 8.3 8.0 7.5 23.60
MORGAN BURGESS	2830 KY	Judge 1 2 3 4 Diff Total Pass 1 8.5 8.5 8.6 6.6 23.60
2 22.7	70	
ANNA YOUNG	2819 GA	Judge 1 2 3 4 Diff Total Pass 1 7.7 7.6 7.1 7.5 7.6 22.70
3 21.7	70	
McKENDRA BARTHELME	2832 IL	Judge 1 2 3 4 Diff Total Pass 1 8.0 8.1 8.1 8.1 5.5 21.70
4 21.5	50	
MOLLY STOBO	2814 FL	Judge 1 2 3 4 Diff Total Pass 1 7.7 7.9 8.1 7.6 5.9 21.50
5 20.9	)0	
BROOKE MENSING	2815 IA	Judge 1 2 3 4 Diff Total Pass 1 7.6 7.8 8.0 7.2 5.5 20.90
6 20.5	50	
TYLER LACKLAND	2816 IL	Judge 1 2 3 4 Diff Total Pass 1 6.1 6.6 6.8 6.3 7.6 20.50
7 19.9	)0	
REBECCA GOO	D 2831 IL	Judge 1 2 3 4 Diff Total Pass 1 7.7 7.1 7.4 7.2 5.3 19.90
8 19.5	50	
CEYLAN CETINDAG	2834 GA	Judge 1 2 3 4 Diff Total Pass 1 7.0 7.0 7.4 7.1 5.4 19.50
9 18.5	50	

2012 AAU JUNIOR OLYMPICS - T&T COMPETITION

**Event Scores** 

Page 195 of 209

#### **TRAMP Advanced Girls 13 - 14 Year Olds**

	Comp								
Name	Team	SCORES							
KATIE	2818	Judge Pass 1	1 6.5	2 6.6	3 6.6	4 6.7	Diff 5.3	Total 18.50	
MICKELSEN	FL								
10 2.	80								
TAYLER THORNE	2833 IN	Judge Pass 1	1 0.6	2 0.9	3 0.4	4 0.8	Diff 1.4	Total 2.80	
<u>THE FOLLOWIN</u>	<u>G ARE SCRATCHES</u>								
0.	00								
KEYLA COOMER	2835 KY	* * ;	* * *	SCR	АТС	ΗΕD	, * * *	* *	

2012 AAU JUNIOR OLYMPICS - T&T COMPETITION

**Event Scores** 

Page 196 of 209

#### **TRAMP Advanced Girls 15 - 16 Year Olds**

	Comp	
Name	Team	S C O R E S
1 23.4	0	
NICHOLE MACIEJEWSKI	2846 IL	Judge 1 2 3 4 Diff Total Pass 1 7.6 7.4 7.6 7.3 8.4 23.40
2 23.10	0	
KARIS KOVACS	2852 IL	Judge 1 2 3 4 Diff Total Pass 1 7.6 7.5 7.9 7.6 7.9 23.10
3 19.20	0	
SHELBY CHEW	2849 TX	Judge 1 2 3 4 Diff Total Pass 1 7.5 7.4 7.0 7.1 4.7 19.20
4 17.7	0	
MEIKA LACEY	2848 IL	Judge 1 2 3 4 Diff Total Pass 1 6.2 6.5 6.9 6.6 4.6 17.70
5 15.6	0	
JORDAN PHODES	2847 OK	Judge 1 2 3 4 Diff Total Pass 1 5.9 5.8 6.0 6.3 3.7 15.60
6 7.0	0	
TYARA GREEN	2850 MI	Judge 1 2 3 4 Diff Total Pass 1 1.4 2.6 1.6 1.8 3.6 7.00
THE FOLLOWING A		ES
0.0	0	
AMANDA BOSCH	2851 IA	* * * * * SCRATCHED * * * * *

2012 AAU JUNIOR OLYMPICS - T&T COMPETITION

**Event Scores** 

Page 197 of 209

### TRAMP Advanced Girls 17 Year Olds And Over

Name	Comp Team SCORES							
1 22.7 AMANDA JARVIS	0 2863 ОН	Judge 1 2 3 4 Diff Total Pass 1 8.2 8.0 8.5 8.2 6.3 22.70						
2 22.3 ILENIA HAILS	0 2864 IL	Judge 1 2 3 4 Diff Total Pass 1 8.0 7.8 8.0 7.7 6.5 22.30						
<b>3 21.6</b> *ARIEL BEAM*	0 2866 TN	Judge 1 2 3 4 Diff Total Pass 1 7.3 7.6 7.7 7.5 6.5 21.60						
4 20.7 NICOLE SOUDER	0 2865 IL	Judge 1 2 3 4 Diff Total Pass 1 7.4 7.0 7.1 7.4 6.2 20.70						

July 27, 2012 4:09 pm

### **Event Scores**

Page 198 of 209

### **TRAMP Advanced Boys 11 - 12 Year Olds**

	Comp					
Name	Team	SCORES				
THE FOLLOWING ARE SCRATCHES						
0.0	0					
JOEY KEIZER	2877					
0	TN					

2012 AAU JUNIOR OLYMPICS - T&T COMPETITION

# **Event Scores**

Page 199 of 209

### **TRAMP Advanced Boys 13 - 14 Year Olds**

Name	Comp Team	SCORES	
1 22	2.90		
CHRISTOPH PALMER	ER 2888 FL	Judge 1 2 3 4 Diff Total Pass 1 8.2 7.8 7.9 7.2 7.2 22.90	
2 21	1.20		
DYLAN BOH	IN 2889 IL	Judge 1 2 3 4 Diff Total Pass 1 7.2 7.0 7.5 7.5 6.5 21.20	

2012 AAU JUNIOR OLYMPICS - T&T COMPETITION

# **Event Scores**

Page 200 of 209

### **TRAMP Advanced Boys 15 - 16 Year Olds**

	Comp		
Name	Team	S C O R E S	
1	23.10		
JEREMY GIBSON	2901 GA	Judge 1 2 3 4 Diff Total Pass 1 7.1 7.5 7.7 7.5 8.1 23.10	
2	20.30		
KEYE MATTHE	2900 EWS TN	Judge 1 2 3 4 Diff Total Pass 1 7.2 7.7 7.3 7.2 5.8 20.30	

July 27, 2012 4:09 pm

### **Event Scores**

Page 201 of 209

**TRAMP Advanced Boys 17 Year Olds And Over** 

	Comp	2								
Name	Team	1	S C O R E S					 		
1 2	1.90									
DERRICK V	VEISS 291 K		Judge Pass 1	1 7.5	2 7.3	3 8.3	4 7.3	Diff 7.1	Total 21.90	

2012 AAU JUNIOR OLYMPICS - T&T COMPETITION

**Event Scores** 

Page 202 of 209

### SYNC TRAMP Sub-Advanced Girls 9 - 10 Year Olds

	Comp		
Name	Team	S C O R E S	
1	50.60		
JOZIE GREGG/I IE GROV		Judge 1 2 3 4 Diff Sync Total Pass 1 7.9 7.5 7.5 7.5 3.8 8.2 50.60	

Page 203 of 209

#### SYNC TRAMP Sub-Advanced Girls 11 - 12 Year Olds

Name	Comp Team			S	со	RE	S			
1 25.20	0									
ALEXIS SCHALL/KAILYN STUFFINGS	2924 N IL	Judge Pass 1	1 2.6	2 2.8	3 2.5	4 I 2.4	Diff S 2.9	Sync 6.0	Total 25.20	
2 23.10	0									
KARSYN GARRISON/LYN AE THOMAS	2923 N IL	Judge Pass 1	1 2.7	2 2.5	3 2.0	4 I 1.9	Diff S 2.2	Sync 5.9	Total 23.10	
<u>THE FOLLOWING A</u>	RE SCRATCHES									
0.0	0									
JOZIE GREGG/DELAYN IE GROVE	2925 J IN	*	* * *	* S (	CRAI	ГСНЕ	D * *	* * * :	*	

### **Event Scores**

Page 204 of 209

#### SYNC TRAMP Sub-Advanced Girls 13 - 14 Year Olds

	Comp	
Name	Team	S C O R E S
1 53. SYDNEY ISLER/KATIE ISLER	90 2936 IN	Judge 1 2 3 4 Diff Sync Total Pass 1 7.9 8.0 7.3 8.3 3.8 9.3 53.90

## **Event Scores**

Page 205 of 209

#### SYNC TRAMP Sub-Advanced Girls 17 Year Olds And Over

	Comp								
Name	Team			S	<b>C O</b>	RE	S		
1	33.60								
KELSEY HYATT/C A VAN DU		Judge Pass 1	1 5.2		3 5.5			Total 33.60	

2012 AAU JUNIOR OLYMPICS - T&T COMPETITION

# **Event Scores**

Page 206 of 209

### SYNC TRAMP Advanced Girls 11 - 12 Year Olds

	Comp								
Name	Team	SCORES							
1 55	5.60								
KAYLEY	2958	Judge Pass 1					iff Sync 5.9 9.9	Total 55.60	
HALBROOK/	MA FL								
RY JO McGR	ATH								

2012 AAU JUNIOR OLYMPICS - T&T COMPETITION

**Event Scores** 

Page 207 of 209

#### SYNC TRAMP Advanced Girls 13 - 14 Year Olds

	Comp	
Name	Team	S C O R E S
1 43.50		
CEYLAN CETINDAG/ANN A YOUNG	2969 GA	Judge 1 2 3 4 Diff Sync Total Pass 1 5.9 6.1 5.6 5.8 4.7 7.7 43.50
<u>THE FOLLOWING A</u>	RE SCRATCHES	
0.00		
MORGAN BURGESS/KEYLA COOMER	2970 KY	* * * * * SCRATCHED * * * * *

2012 AAU JUNIOR OLYMPICS - T&T COMPETITION

**Event Scores** 

Page 208 of 209

### SYNC TRAMP Advanced Girls 15 - 16 Year Olds

Name	Comp Team	S C O R E S							
<i>1</i> 52.90 SIERRA BECK/KARIS KOVACS	2981 IL	Judge 1 2 3 4 Diff Sync Total Pass 1 6.9 7.0 7.3 7.1 6.2 9.2 52.90							
2 13.60 NICHOLE MACIEJEWSKI/C AYLA DOMAGALA	2982	Judge 1 2 3 4 Diff Sync Total Pass 1 1.0 1.1 0.6 0.8 3.1 3.5 13.60							

Page 209 of 209

### SYNC TRAMP Advanced Girls 17 Year Olds And Over

<u>Name</u>		Comp Feam	SCORES							
KATLY BARBE A JARV	R/AMAND	2993 OH	Judge Pass 1	1 7.7	2 7.8	3 7.5	4 Diff 7.9 6.1		Total 56.40	
2	56.20									
McKEN BARTH NIA HA	ELME/ILE	2994 IL	Judge Pass 1	1 7.6	2 7.4	3 7.5	4 Diff 8.4 5.5		Total 56.20	