2016 AAU JUNIOR OLYMPIC GAMES Flight Scores

Page 1 of 273

TUMB Sub Beginner Girls 4 Year Olds Flight 1 Of 1

	Comp #	
Name	Team	S C O R E S
1 1	19.80	
PASILEY J WITT	ANE 12 TX	Judge 1 2 Diff Total Pass 1 1.3 1.3 0.0 2.60 Pass 2 8.7 8.5 0.0 17.20
<u>THE FOLLOW</u>	VING ARE SCRATCHES	<u>S</u>
	0.00	
JORDAN BURTON	11 MI	* * * * * SCRATCHED * * * * *

2016 AAU JUNIOR OLYMPIC GAMES

Flight Scores

Page 2 of 273

TUMB Sub Beginner Girls 5 Year Olds Flight 1 Of 1

	Comp #	
Name	Team	S C O R E S
1 31.	.90	
JORDYN CLA	RK 26 OK	Judge 1 2 Diff Total Pass 1 8.4 7.9 0.0 16.30 Pass 2 7.8 7.8 0.0 15.60
2 31.	.40	
OKTOBER MAYBIN	23 TX	Judge 1 2 Diff Total Pass 1 8.3 8.5 0.0 16.80 Pass 2 7.1 7.5 0.0 14.60
3 26.	.60	
HEATHER WAGNER	24 OK	Judge 1 2 Diff Total Pass 1 6.5 6.3 0.0 12.80 Pass 2 6.9 6.9 0.0 13.80
4 22.	.40	
IZZI LINDSAY	25 ОК	Judge 1 2 Diff Total Pass 1 3.5 3.4 0.0 6.90 Pass 2 7.8 7.7 0.0 15.50

2016 AAU JUNIOR OLYMPIC GAMES

Flight Scores

Page 3 of 273

TUMB Sub Beginner Girls 6 Year Olds Flight 1 Of 1

Name	Comp # Team	S C O R E S
1	32.50	
ZORIA WALK		Judge 1 2 Diff Total Pass 1 8.5 8.0 0.0 16.50 Pass 2 8.1 7.9 0.0 16.00

2016 AAU JUNIOR OLYMPIC GAMES

Flight Scores

Page 4 of 273

TUMB Sub Beginner Boys 4 Year Olds Flight 1 Of 1

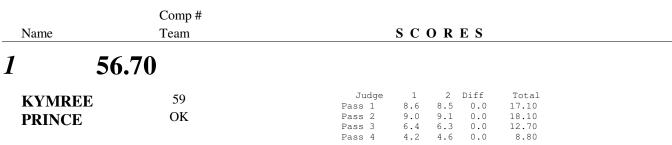
Name	Comp # Team	SCORES
1	26.40	
JAXIN PARKH		Judge 1 2 Diff Total Pass 1 7.6 7.8 0.0 15.40 Pass 2 5.5 5.5 0.0 11.00

2016 AAU JUNIOR OLYMPIC GAMES

Flight Scores

Page 5 of 273

TUMB Beginner Girls 5 Year Olds Flight 1 Of 1



PRINZ

2016 AAU JUNIOR OLYMPIC GAMES Flight Scores

Page 6 of 273

TUMB Beginner Girls 6 Year Olds Flight 1 Of 1

	Comp #	
Name	Team	S C O R E S
1 6	54.60	
MCKENNA	70	Judge 1 2 Diff Total
KOCH	IA	Pass 1 8.5 8.2 0.0 16.70 Pass 2 9.0 8.5 0.4 17.90 Pass 3 7.3 7.5 0.0 14.80 Pass 4 7.3 7.5 0.4 15.20
<u>THE FOLLOW</u>	VING ARE SCRATCHES	
	0.00	
KENNADE	E 71	* * * * * S C R A T C H E D * * * * *

ΤХ

The numbering, program, scoring and coaches reports have been provided by
MASTER SCORER 3.2 ©2008 Caleb Foster (815) 922-7537

2016 AAU JUNIOR OLYMPIC GAMES

Page 7 of 273

Flight Scores TUMB Beginner Girls 7 Year Olds Flight 1 Of 1

85 IA 82 TX 81 TX	Judge Pass 1 Pass 2 Pass 3 Pass 4 Pass 1 Pass 2 Pass 3 Pass 4 Vass 4 Pass 1 Pass 4 Pass 1 Pass 1 Pass 1 Pass 1 Pass 2 Pass 3 Pass 4	1 9.3 9.0 8.6 8.3 1 8.7 9.5 8.5 7.7	2 Diff 8.8 0.0 8.7 0.0 8.5 0.0 8.7 0.0 8.7 0.0 8.7 0.0 8.6 0.0 9.0 0.0 8.2 0.0 7.8 0.0 2 Diff 8.7 0.0 8.6 0.3 7.0 0.0	Total 18.10 17.70 17.10 17.00 Total 17.30 18.50 16.70 15.50 Total 17.80 17.50 14.00
IA 82 TX 81	Pass 1 Pass 2 Pass 3 Pass 4 Pass 1 Pass 2 Pass 2 Pass 3 Pass 4 Pass 1 Pass 1 Pass 1 Pass 1 Pass 2 Pass 3	9.3 9.0 8.6 8.3 1 8.7 9.5 8.5 7.7 1 9.1 8.6 7.0	8.8 0.0 8.7 0.0 8.5 0.0 8.7 0.0 2 Diff 8.6 0.0 9.0 0.0 8.2 0.0 7.8 0.0 7.8 0.0 2 Diff 8.7 0.0 8.6 0.3	18.10 17.70 17.10 17.00 17.00 17.00 17.00 15.50 Total 17.80 17.50
IA 82 TX 81	Pass 1 Pass 2 Pass 3 Pass 4 Pass 1 Pass 2 Pass 2 Pass 3 Pass 4 Pass 1 Pass 1 Pass 1 Pass 1 Pass 2 Pass 3	9.3 9.0 8.6 8.3 1 8.7 9.5 8.5 7.7 1 9.1 8.6 7.0	8.8 0.0 8.7 0.0 8.5 0.0 8.7 0.0 2 Diff 8.6 0.0 9.0 0.0 8.2 0.0 7.8 0.0 7.8 0.0 2 Diff 8.7 0.0 8.6 0.3	18.10 17.70 17.10 17.00 17.00 17.00 17.00 15.50 Total 17.80 17.50
IA 82 TX 81	Pass 2 Pass 3 Pass 4 Pass 1 Pass 2 Pass 3 Pass 4 Pass 1 Pass 1 Pass 1 Pass 1 Pass 2 Pass 3	9.0 8.6 8.3 1 8.7 9.5 8.5 7.7 1 9.1 8.6 7.0	8.7 0.0 8.5 0.0 8.7 0.0 2 Diff 8.6 0.0 9.0 0.0 8.2 0.0 7.8 0.0 7.8 0.0 2 Diff 8.7 0.0 8.6 0.3	17.70 17.10 17.00 17.00 17.30 18.50 16.70 15.50 Total 17.80 17.50
TX 81	Pass 4 Judge Pass 1 Pass 2 Pass 3 Pass 4 Judge Pass 1 Pass 1 Pass 2 Pass 3	1 8.7 9.5 8.5 7.7 1 9.1 8.6 7.0	8.7 0.0 2 Diff 8.6 0.0 9.0 0.0 8.2 0.0 7.8 0.0 2 Diff 8.7 0.0 8.6 0.3	Total 17.00 18.50 16.70 15.50 Total 17.80 17.50
TX 81	Pass 1 Pass 2 Pass 3 Pass 4 Pass 1 Pass 1 Pass 2 Pass 3	8.7 9.5 8.5 7.7 1 9.1 8.6 7.0	8.6 0.0 9.0 0.0 8.2 0.0 7.8 0.0 2 Diff 8.7 0.0 8.6 0.3	17.30 18.50 16.70 15.50 Total 17.80 17.50
TX 81	Pass 1 Pass 2 Pass 3 Pass 4 Pass 1 Pass 1 Pass 2 Pass 3	8.7 9.5 8.5 7.7 1 9.1 8.6 7.0	8.6 0.0 9.0 0.0 8.2 0.0 7.8 0.0 2 Diff 8.7 0.0 8.6 0.3	17.30 18.50 16.70 15.50 Total 17.80 17.50
81	Pass 2 Pass 3 Pass 4 Pass 1 Pass 1 Pass 2 Pass 3	9.5 8.5 7.7 1 9.1 8.6 7.0	9.0 0.0 8.2 0.0 7.8 0.0 2 Diff 8.7 0.0 8.6 0.3	18.50 16.70 15.50 Total 17.80 17.50
	Pass 4 Judge Pass 1 Pass 2 Pass 3	1 9.1 8.6 7.0	7.8 0.0 2 Diff 8.7 0.0 8.6 0.3	Total 17.80 17.50
	Pass 1 Pass 2 Pass 3	9.1 8.6 7.0	8.7 0.0 8.6 0.3	17.80 17.50
	Pass 1 Pass 2 Pass 3	9.1 8.6 7.0	8.7 0.0 8.6 0.3	17.80 17.50
TX	Pass 2 Pass 3	8.6 7.0	8.6 0.3	17.50
	Pass 4			
			7.0 0.3	14.20
86	Judge Pass 1	1 8.5	2 Diff 8.4 0.0	Total 16.90
IA	Pass 2 Pass 3	6.2 0.1	6.1 0.0 0.1 0.0	12.30 0.20
	Pass 4	8.2	8.7 0.0	16.90
87	Judge Pass 1	1 0.1	2 Diff 0.1 0.0	Total 0.20
MI	Pass 2 Pass 3	8.0 7.5	8.0 0.0 7.2 0.0	16.00 14.70
	Pass 4	7.6	7.7 0.0	15.30
84	Judge Pass 1	1 6.5	2 Diff 6.8 0.0	Total 13.30
OK	Pass 2 Pass 3	1.5	1.5 0.2 5.0 0.0	3.20
	Pass 4	6.4	6.4 0.3	13.10
<u>SCRATCHES</u>				
	* * * * *	SCRA	АТСНЕД	* * * * *
	ок <u>E SCRATCHES</u> 83	OK Pass 1 OK Pass 2 Pass 3 Pass 4	Pass 1 6.5 Pass 2 1.5 Pass 3 5.2 Pass 4 6.4 E SCRATCHES 83	04 Pass 1 6.5 6.8 0.0 OK Pass 2 1.5 1.5 0.2 Pass 3 5.2 5.0 0.0 Pass 4 6.4 6.4 0.3 83 * * * * * SCRATCHED

The numbering, program, scoring and coaches reports have been provided by MASTER SCORER 3.2 ©2008 Caleb Foster (815) 922-7537

2016 AAU JUNIOR OLYMPIC GAMES

Flight Scores

Page 8 of 273

TUMB Beginner Girls 8 Year Olds Flight 1 Of 1

		Comp #	
Name		Team	S C O R E S
1	69.20		
KAELF FLORA	-	99 OH	Judge12DiffTotalPass 18.68.60.017.20Pass 29.09.00.018.00Pass 38.88.20.017.00Pass 48.58.50.017.00
2	53.40		
ELYCE THOM		100 OK	Judge12DiffTotalPass 16.46.20.312.90Pass 28.18.40.016.50Pass 35.65.30.311.20Pass 46.36.20.312.80
3	48.60		
AUBRE	CY SMITH	98 TX	Judge12DiffTotalPass 18.28.10.016.30Pass 28.68.60.017.20Pass 30.10.10.00.20Pass 47.47.50.014.90

2016 AAU JUNIOR OLYMPIC GAMES Flight Scores

Page 9 of 273

TUMB Beginner Girls 10 Year Olds Flight 1 Of 1

Name	Comp # Team	S C O R E S
1 69.4	10	
KELSI ULLOM	114 ОН	Judge12DiffTotalPass 19.18.70.017.80Pass 28.88.60.017.40Pass 39.08.40.017.40Pass 48.58.30.016.80
2 62.4	10	
HANNAH KOCH	H 112 IA	Judge12DiffTotalPass 18.68.50.017.10Pass 26.66.40.513.50Pass 38.07.60.015.60Pass 47.68.10.516.20
3 51.7	' 0	
ASHLEE JOHNSON	113 TX	Judge12DiffTotalPass 15.95.70.011.60Pass 27.87.70.015.50Pass 35.04.90.09.90Pass 47.37.40.014.70
4 32.0	00	
ALYSSA L BUTLER	111 OK	Judge12DiffTotalPass 10.10.10.10.30Pass 27.77.70.015.40Pass 33.12.60.36.00Pass 45.14.90.310.30

2016 AAU JUNIOR OLYMPIC GAMES

Page 10 of 273

Flight Scores

TUMB Beginner Girls 11 Year Olds And Over Flight 1 Of 1

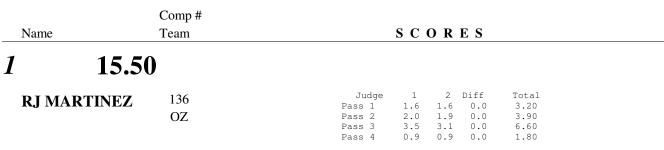
Name		Comp # Team	SCORES	
1	15.50)		
HALE	I PRUITT	125 OK	Judge 1 2 Diff Total Pass 1 6.0 6.1 0.0 12.10 Pass 2 1.6 1.7 0.1 3.40	

2016 AAU JUNIOR OLYMPIC GAMES

Flight Scores

Page 11 of 273

TUMB Beginner Boys 5 - 6 Year Olds Flight 1 Of 1



2016 AAU JUNIOR OLYMPIC GAMES Flight Scores

Page 12 of 273

TUMB Beginner Boys 7 - 8 Year Olds Flight 1 Of 1

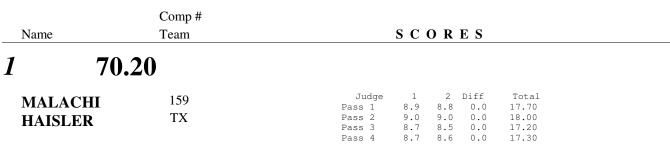
Name	Comp # Team	SCORES
1 34	1.40	
DAVIN LOGSDON THE FOLLOWI	148 KY NG ARE SCRATCHES	Judge 1 2 Diff Total Pass 1 8.6 8.6 0.0 17.20 Pass 2 8.5 8.6 0.1 17.20
).00	
MICHAEL BULLARA	147 TX	* * * * * SCRATCHED * * * * *

2016 AAU JUNIOR OLYMPIC GAMES

Flight Scores

Page 13 of 273

TUMB Beginner Boys 9 - 10 Year Olds Flight 1 Of 1

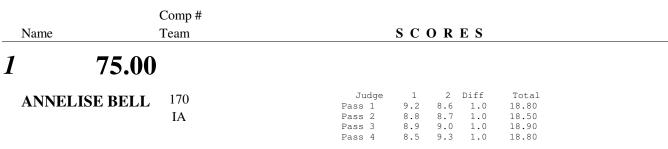


2016 AAU JUNIOR OLYMPIC GAMES

Flight Scores

Page 14 of 273

TUMB Advanced Beginner Girls 6 Year Olds Flight 1 Of 1



2016 AAU JUNIOR OLYMPIC GAMES

Flight Scores

Page 15 of 273

TUMB Advanced Beginner Girls 7 Year Olds Flight 1 Of 1

	Comp #	
Name	Team	S C O R E S
1 4	9.20	
ALIVIA MA	YBIN 181 TX	Judge12DiffTotalPass 13.43.40.27.00Pass 27.06.80.013.80Pass 37.78.00.215.90Pass 46.56.00.012.50
2 4	8.80	
KYNDALL KRAUSE	182 TX	Judge12DiffTotalPass 18.38.30.216.80Pass 20.50.50.01.00Pass 37.67.40.215.20Pass 47.77.90.215.80
3 3	1.70	
SOFIA MARTINEZ	183 OZ	Judge12DiffTotalPass 13.93.80.07.70Pass 24.64.30.29.10Pass 33.94.30.08.20Pass 43.53.20.06.70

2016 AAU JUNIOR OLYMPIC GAMES Flight Scores

Page 16 of 273

TUMB Advanced Beginner Girls 8 Year Olds Flight 1 Of 1

N	Comp #	
Name	Team	S C O R E S
1 7.	5.00	
JADA WASHINGT(195 ON TX	Judge12DiffTotalPass 19.09.01.019.00Pass 28.89.01.018.80Pass 38.78.91.018.60Pass 48.78.91.018.60
2 70	0.60	
KEELY WILKINSON	194 TX	Judge12DiffTotalPass 18.78.91.018.60Pass 28.48.00.416.80Pass 38.98.71.018.60Pass 48.18.10.416.60
3 70	0.00	
ABBY MOOI	RE 196 TX	Judge12DiffTotalPass 18.98.81.018.70Pass 28.48.40.217.00Pass 38.58.41.017.90Pass 47.98.30.216.40

2016 AAU JUNIOR OLYMPIC GAMES

Flight Scores

Page 17 of 273

TUMB Advanced Beginner Girls 9 Year Olds Flight 1 Of 1

Name	Comp # Team	SCORES
1 71.80		
KAYLA F GIBSON	207 MI	Judge12DiffTotalPass 19.29.31.019.50Pass 28.98.50.618.00Pass 38.08.71.017.70Pass 48.08.00.616.60
2 70.90		
ALYSA R BAKER	210 OZ	Judge12DiffTotalPass 18.48.51.017.90Pass 28.38.61.017.90Pass 38.48.31.017.70Pass 48.28.21.017.40
3 68.90		
MAELYNN BAILEY	209 TX	Judge12DiffTotalPass 18.38.41.017.70Pass 28.88.50.217.50Pass 37.97.71.016.60Pass 48.58.40.217.10
THE FOLLOWING A	<u>RE SCRATCHES</u>	
0.00		
AMYAH DAYS	208 MI	* * * * * SCRATCHED * * * * *

2016 AAU JUNIOR OLYMPIC GAMES Flight Scores

Page 18 of 273

TUMB Advanced Beginner Girls 10 Year Olds Flight 1 Of 1

Name	Comp # Team	SCORES
1 75.8	0	
CAELY LAUTZ	221 IA	Judge12DiffTotalPass19.19.21.019.30Pass28.89.01.018.80Pass39.09.01.019.00Pass48.98.81.018.70
2 68.4	0	
RILEY INMAN	223 TX	Judge12DiffTotalPass18.68.51.018.10Pass28.88.70.217.70Pass37.37.01.015.30Pass48.68.50.217.30
3 64.5	0	
ELIZABETH LILLY	222 TX	Judge12DiffTotalPass 19.29.21.019.40Pass 29.08.70.718.40Pass 39.18.81.018.90Pass 44.03.80.07.80
THE FOLLOWING	ARE SCRATCHES	
0.0	0	
MOLLY BARKER	224 KY	* * * * * S C R A T C H E D * * * * *

2016 AAU JUNIOR OLYMPIC GAMES

Flight Scores

Page 19 of 273

TUMB Advanced Beginner Girls 11 Year Olds Flight 1 Of 1

Name	Comp # Team	SCORES
1 70.	.10	
ELLIE LEWIS	236 TX	Judge12DiffTotalPass 18.68.71.018.30Pass 28.07.91.016.90Pass 38.38.01.017.30Pass 48.48.21.017.60
2 51.	.70	
MEKENZIE FLORA	235 ОН	Judge12DiffTotalPass 10.10.10.00.20Pass 29.08.90.418.30Pass 38.58.20.617.30Pass 48.17.40.415.90

2016 AAU JUNIOR OLYMPIC GAMES

Page 20 of 273

Flight Scores

TUMB Advanced Beginner Girls 12 Year Olds Flight 1 Of 1

Name		Comp # Team		S C	O R	ES		
1	55.70	l de la constante de						
TAIA J	OHNSON	247 MI	Judge Pass 1 Pass 2 Pass 3 Pass 4	1 8.8 8.3 9.0 0.1	2 9.0 8.4 9.0 0.1	Diff 1.0 1.0 1.0 0.0	Total 18.80 17.70 19.00 0.20	

2016 AAU JUNIOR OLYMPIC GAMES

Flight Scores

Page 21 of 273

TUMB Advanced Beginner Boys 7 - 8 Year Olds Flight 1 Of 1

Name		Comp # Team		S C	O R	ES		
1	21.6	0						
OLIVE	CR BELL	258 IA	Judge Pass 1 Pass 2	1 8.2 2.3	2 8.4 2.5	Diff 0.2 0.0	Total 16.80 4.80	

2016 AAU JUNIOR OLYMPIC GAMES Flight Scores

Page 22 of 273

TUMB Sub Novice 1 Girls 6 Year Olds And Under Flight 1 Of 1

	Comp #	
Name	Team	S C O R E S
1 38.	.50	
HELEN HESS	271 OZ	Judge 1 2 Diff Total Pass 1 9.2 9.3 0.4 18.90 Pass 2 9.6 9.6 0.4 19.60
2 37.	.40	
AVA SMOTHERMO	269 N TX	Judge 1 2 Diff Total Pass 1 8.9 9.2 0.4 18.50 Pass 2 9.2 9.3 0.4 18.90
3 36.	50	
EDEN HAISLF	CR 270 TX	Judge 1 2 Diff Total Pass 1 9.0 9.1 0.4 18.50 Pass 2 8.8 8.8 0.4 18.00
4 30.	90	
ELLYSON FOGLE	272 TN	Judge 1 2 Diff Total Pass 1 5.8 5.7 0.2 11.70 Pass 2 9.3 9.5 0.4 19.20
THE FOLLOWIN	<u>G ARE SCRATCHES</u>	<u> </u>
0.	.00	
WHITLEY BOTTOMS	273 TN	

2016 AAU JUNIOR OLYMPIC GAMES

Flight Scores

Page 23 of 273

TUMB Sub Novice 1 Girls 7 Year Olds Flight 1 Of 1

Name		Comp # Team		S C	O R	ES		
1	39.1	0						
HAYLI WENZ		284 TX	Judge Pass 1 Pass 2	1 9.6 9.6	2 9.6 9.5	Diff 0.4 0.4	Total 19.60 19.50	

2016 AAU JUNIOR OLYMPIC GAMES

Flight Scores

Page 24 of 273

TUMB Sub Novice 1 Girls 8 Year Olds Flight 1 Of 1

Name	Comp = Team	#	SCORES
1	38.70		
HANNAH	BIGGS 296 OZ	Judge Pass 1 Pass 2	e 1 2 Diff Total 9.3 9.5 0.4 19.20 9.5 9.6 0.4 19.50
2	38.10		
SARAH F	RENCH 299 IN	Judge Pass 1 Pass 2	e 1 2 Diff Total 9.3 9.3 0.4 19.00 9.3 9.4 0.4 19.10
3	37.70		
CHLOE R ALLISON		Judge Pass 1 Pass 2	e 1 2 Diff Total 9.2 9.3 0.4 18.90 9.1 9.3 0.4 18.80
4	37.30		
NOEMI GUERRE	295 RO OZ	Judge Pass 1 Pass 2	e 1 2 Diff Total 9.1 9.2 0.4 18.70 9.0 9.2 0.4 18.60
5	21.90		
BROOKL BINGHAN		Judge Pass 1 Pass 2	e 1 2 Diff Total 5.1 5.0 0.2 10.30 5.8 5.6 0.2 11.60

2016 AAU JUNIOR OLYMPIC GAMES Flight Scores

Page 25 of 273

TUMB Sub Novice 1 Girls 9 Year Olds Flight 1 Of 1

	Comp #		
Name	Team	SCORES	
1 38.6	0		
DARIGAN N BROWN	314 OZ	Judge 1 2 Diff Total Pass 1 9.3 9.4 0.4 19.10 Pass 2 9.5 9.6 0.4 19.50	
2 37.9	0		
REESE THOMAS	311 TX	Judge 1 2 Diff Total Pass 1 9.3 9.3 0.4 19.00 Pass 2 9.2 9.3 0.4 18.90	
3 37.8	0		
LAUREN FAIRBANKS	312 OK	Judge 1 2 Diff Total Pass 1 9.3 9.2 0.4 18.90 Pass 2 9.3 9.2 0.4 18.90	
4 36.5	0		
JADYN HENSIEK	313 OZ	Judge 1 2 Diff Total Pass 1 8.5 8.6 0.4 17.50 Pass 2 9.3 9.3 0.4 19.00	
THE FOLLOWING A	RE SCRATCHES		
0.0	0		
JALA DAVIS	310 MI		

2016 AAU JUNIOR OLYMPIC GAMES

Flight Scores

Page 26 of 273

TUMB Sub Novice 1 Girls 10 Year Olds Flight 1 Of 1

Name	Comp # Team	SCORES
1 39.0	0	
RAYGAN L LEE	326 OK	Judge 1 2 Diff Total Pass 1 9.7 9.6 0.4 19.70 Pass 2 9.4 9.5 0.4 19.30
JAZLYN RICHARDSON	329 TX	Judge 1 2 Diff Total Pass 1 9.6 9.5 0.4 19.50 Pass 2 9.6 9.5 0.4 19.50
2 38.8	0	
ARLENA ENGLAND	327 OK	Judge 1 2 Diff Total Pass 1 9.6 9.5 0.4 19.50 Pass 2 9.5 9.4 0.4 19.30
3 37.5	0	
SHAYLA TODEE	2 328 TX	Judge 1 2 Diff Total Pass 1 9.2 9.2 0.4 18.80 Pass 2 9.2 9.1 0.4 18.70
4 37.4	0	
KENZEE STATEN	325 ОК	Judge 1 2 Diff Total Pass 1 9.0 9.1 0.4 18.50 Pass 2 9.2 9.3 0.4 18.90

2016 AAU JUNIOR OLYMPIC GAMES

Page 27 of 273

Flight Scores

TUMB Sub Novice 1 Girls 11 Year Olds Flight 1 Of 1

	Comp #	
Name	Team	S C O R E S
1 3	8.60	
KAYLI A C	OKER 340 OK	Judge 1 2 Diff Total Pass 1 9.4 9.4 0.4 19.20 Pass 2 9.6 9.4 0.4 19.40
2 3	8.10	
DEVON SEI	LLS 341 TX	Judge 1 2 Diff Total Pass 1 9.3 9.4 0.4 19.10 Pass 2 9.2 9.4 0.4 19.00
3 3	7.40	
HEATHER BARNETT	342 KY	Judge 1 2 Diff Total Pass 1 9.0 9.4 0.4 18.80 Pass 2 9.0 9.2 0.4 18.60

2016 AAU JUNIOR OLYMPIC GAMES

Flight Scores

Page 28 of 273

TUMB Sub Novice 1 Girls 12 Year Olds Flight 1 Of 1

Name	Com Tear	-		S C	O R	ΕS		
1	38.50							
JENNA MANN			Judge Pass 1 Pass 2	1 9.5 9.4	2 9.4 9.4	Diff 0.4 0.4	Total 19.30 19.20	

2016 AAU JUNIOR OLYMPIC GAMES Flight Scores

Page 29 of 273

TUMB Novice Girls 6 Year Olds And Under Flight 1 Of 1

Name	Comp # Team	SCORES
1	69.50	
LILLY J GENTRY	364 OK	Judge12DiffTotalPass 18.68.71.018.30Pass 27.98.01.617.50Pass 37.67.81.016.40Pass 48.07.71.617.30

2016 AAU JUNIOR OLYMPIC GAMES

Flight Scores

Page 30 of 273

TUMB Novice Girls 7 Year Olds Flight 1 Of 1

	Comp #	
Name	Team	S C O R E S
1 72.10	0	
TAYLER HERKLOTZ	377 TX	Judge12DiffTotalPass 18.78.51.018.20Pass 27.97.71.617.20Pass 39.18.91.019.00Pass 48.08.11.617.70
2 72.00	0	
KENNEDI A WALLS	375 OZ	Judge12DiffTotalPass 18.78.91.018.60Pass 28.18.31.618.00Pass 38.98.81.018.70Pass 47.77.41.616.70
3 67.9	0	
BRILEY SRALLA	376 TX	Judge12DiffTotalPass 18.38.51.017.80Pass 27.27.31.616.10Pass 38.68.21.017.80Pass 47.67.01.616.20

2016 AAU JUNIOR OLYMPIC GAMES

Page 31 of 273

Flight Scores TUMB Novice Girls 8 Year Olds Flight 1 Of 1

		Comp #						
Name		Team	S C O R E S					
1	76.4	0						
	ISON R LINGHAM	388 OK	Judge12DiffTotalPass 19.09.01.019.00Pass 28.78.51.618.80Pass 39.39.01.019.30Pass 48.88.91.619.30					
2	71.9	0						
TIFF	ANY BOOP	391 OH	Judge12DiffTotalPass 18.58.61.018.10Pass 27.97.91.617.40Pass 38.88.81.018.60Pass 47.88.41.617.80					
3	69.9	0						
OLIV	'IA JOSEPH	389 OZ	Judge12DiffTotalPass 18.58.61.018.10Pass 27.67.81.617.00Pass 38.68.41.018.00Pass 47.67.61.616.80					
4	69.6	0						
SKYI VICK		390 CE	Judge12DiffTotalPass 18.48.51.017.90Pass 27.97.81.617.30Pass 38.68.21.017.80Pass 47.57.51.616.60					

2016 AAU JUNIOR OLYMPIC GAMES

Flight Scores

Page 32 of 273

TUMB Novice Girls 9 Year Olds Flight 1 Of 1

N.	Comp #	
Name	Team	S C O R E S
1 75.	30	
CASSIDY FOLE	К 404 ОН	Judge12DiffTotalPass 19.28.91.019.10Pass 28.58.21.618.30Pass 39.19.21.019.30Pass 48.48.61.618.60
2 71.	50	
ADDISON TISH	405 OZ	Judge12DiffTotalPass 18.58.81.018.30Pass 27.87.71.617.10Pass 38.98.81.018.70Pass 48.17.71.617.40
3 67.	30	
ERIELLE RODGES	402 MI	Judge12DiffTotalPass 18.38.51.017.80Pass 27.17.31.616.00Pass 38.28.41.017.60Pass 47.46.91.615.90
4 62.7	70	
GRACI WILLIAMS	403 KY	Judge12DiffTotalPass 17.77.91.016.60Pass 26.56.71.614.80Pass 37.68.11.016.70Pass 46.76.31.614.60

2016 AAU JUNIOR OLYMPIC GAMES

Flight Scores

Page 33 of 273

TUMB Novice Girls 10 Year Olds Flight 1 Of 1

Name	Comp # Team	SCORES
1 75	.40	
JOCELYN R WHITNEY	416 OK	Judge12DiffTotalPass 19.29.01.019.20Pass 28.28.21.618.00Pass 39.29.21.019.40Pass 48.58.71.618.80
2 70	.80	
GRACE BONI) 417 OK	Judge12DiffTotalPass 18.48.41.017.80Pass 27.98.01.617.50Pass 38.68.41.018.00Pass 47.88.11.617.50

2016 AAU JUNIOR OLYMPIC GAMES

Flight Scores

Page 34 of 273

TUMB Novice Girls 11 Year Olds Flight 1 Of 1

		Comp #					
Name	,	Геат		SC	ORES		
1 7	73.90						
MADISON COURTNE	Y	431 TX	Judge Pass 1 Pass 2 Pass 3 Pass 4	1 9.1 8.7 8.8 7.5	2 Diff 9.0 1.0 8.7 1.6 8.9 1.0 8.0 1.6	Total 19.10 19.00 18.70 17.10	
2	70.00						
HALEY REDNOUR		428 OZ	Judge Pass 1 Pass 2 Pass 3 Pass 4	1 8.4 7.9 8.8 7.6	2 Diff 8.6 1.0 8.0 1.6 8.3 1.0 7.2 1.6	Total 18.00 17.50 18.10 16.40	
3	69.60						
MIKENNA CHAMBLI		432 TX	Judge Pass 1 Pass 2 Pass 3 Pass 4	1 8.7 7.7 8.6 7.1	2 Diff 8.7 1.0 7.9 1.6 8.8 1.0 6.9 1.6	Total 18.40 17.20 18.40 15.60	
4	69.00						
CALLIE LANGERM	IAN	430 OK	Judge Pass 1 Pass 2 Pass 3 Pass 4	1 8.5 7.6 8.6 7.4	2 Diff 8.7 1.0 7.6 1.6 8.4 1.0 7.0 1.6	Total 18.20 16.80 18.00 16.00	
5	67.10						
EMILY RH	IODES	429 OK	Judge Pass 1 Pass 2 Pass 3 Pass 4	1 8.6 5.9 8.4 7.8	2 Diff 8.7 1.0 6.1 1.4 8.7 1.0 7.9 1.6	Total 18.30 13.40 18.10 17.30	

2016 AAU JUNIOR OLYMPIC GAMES

Flight Scores

Page 35 of 273

TUMB Novice Girls 12 Year Olds Flight 1 Of 1

	Comp #	
Name	Team	S C O R E S
1 70	.10	
KRYSTIAN ROBINSON	444 OK	Judge12DiffTotalPass 18.58.61.018.10Pass 27.47.71.616.70Pass 38.78.81.018.50Pass 47.57.71.616.80
2 70	.00	
SYDNI M BAK	KER 443 OZ	Judge12DiffTotalPass 18.58.71.018.20Pass 27.77.81.617.10Pass 38.68.51.018.10Pass 47.67.41.616.60
3 56	.50	
BRIELLE MCDUFFEY	445 OK	Judge12DiffTotalPass 18.58.71.018.20Pass 27.47.31.616.30Pass 32.62.40.25.20Pass 47.87.41.616.80

2016 AAU JUNIOR OLYMPIC GAMES Flight Scores

Page 36 of 273

TUMB Novice Girls 13 - 14 Year Olds Flight 1 Of 1

	Comp #	
Name	Team	S C O R E S
1 73.	70	
TYLER HUFFMAN	457 OK	Judge12DiffTotalPass 19.19.01.019.10Pass 28.38.31.618.20Pass 38.58.91.018.40Pass 47.88.61.618.00
2 71.	00	
DANA WOOD	456 OK	Judge12DiffTotalPass 18.58.31.017.80Pass 27.87.81.617.20Pass 38.78.81.018.50Pass 47.98.01.617.50
3 64.	.20	
SAMANTHA CARREL	458 OK	Judge12DiffTotalPass 18.48.61.018.00Pass 27.47.51.616.50Pass 38.58.41.017.90Pass 45.45.01.411.80

Name

2016 AAU JUNIOR OLYMPIC GAMES

Flight Scores

Page 37 of 273

TUMB Novice Boys 9 - 10 Year Olds Flight 1 Of 1

Comp # Team

SCORES

THE FOLLOWING ARE SCRATCHES

0.00

KIP KIEBLES

469 OZ

2016 AAU JUNIOR OLYMPIC GAMES

Flight Scores

Page 38 of 273

TUMB Novice Boys 11 - 12 Year Olds Flight 1 Of 1

Name		Comp # Team	SCORES
1	37.0	0	
LEIGH SNYDI		480 KY	Judge 1 2 Diff Total Pass 1 9.1 9.0 1.0 19.10 Pass 2 8.1 8.2 1.6 17.90

2016 AAU JUNIOR OLYMPIC GAMES

Page 39 of 273

Flight Scores

TUMB Intermediate Girls 8 Year Olds And Under Flight 1 Of 1

	Comp #	
Name	Team	S C O R E S
0.00		
JAYDYN	496	
GOSSELIN	TX	
KASSIDI R	492	
WATKINS	OK	
PAISLEY AKERS	497	
	KY	
EMILIE N	491	
ECHELLE	OK	
OLYVIAH J	493	
HERNDON	OK	
DELAINEY M	494	
BAILEY	OK	
ALLYSON	495	
DIVELEY	OZ	

2016 AAU JUNIOR OLYMPIC GAMES

Flight Scores

Page 40 of 273

TUMB Intermediate Girls 9 - 10 Year Olds Flight 1 Of 2

Name	Comp # Team	SCORES	
MADISON	507		
HINKLE	OK		
0.00)		
ABBY WEBB	508 OK		
CAROLINE	510		
FLURRY	OK		
BAILEY	509		
SEYMOUR	ОК		
ALEXIS	513		
SMOTHERMON	TX		
BRIANNA	511		
FRENCH	IN		
RHEA BRUCE	512		
	MI		

2016 AAU JUNIOR OLYMPIC GAMES

Page 41 of 273

Flight Scores

TUMB Intermediate Girls 9 - 10 Year Olds Flight 2 Of 2

Name	Comp # Team	S C O R E S
0.00)	
ABBIE RANDOL	526 OK	
LUCY WEBB	524 OK	
FAITH CARPENTER	527 OK	
PIPER SUMMERS	525 OK	
EMERSYN MACISAAC	529 CE	
KOLBI MOELL	528 OH	

2016 AAU JUNIOR OLYMPIC GAMES

Flight Scores

Page 42 of 273

TUMB Intermediate Girls 11 - 12 Year Olds Flight 1 Of 2

Name	Comp # Team	SCORES
0.	00	
MAKENZIE FISCHER	541 IA	
TEAGAN ATKINSON	544 OK	
ALLI BORDWINE	543 OK	
CAITLYN BOWMAN	540 KY	
LAURA K ROLLINS	545 FL	
KAYLEIGH SHORTT	542 OK	

2016 AAU JUNIOR OLYMPIC GAMES Flight Scores

Page 43 of 273

TUMB Intermediate Girls 11 - 12 Year Olds Flight 2 Of 2

Name 0.00	Comp # Team	SCORES
RILEY RICHARDSON	556 KY	
NEVAEH L ROSS	561 FL	
GENEVIEVE WALZ	558 OK	
KYLIE L KRAMER	559 OK	
EMMA TATE	557 TN	
JALIN BARRY	560 OK	
KALEE MARSHALL	562 OZ	

2016 AAU JUNIOR OLYMPIC GAMES Flight Scores

Page 44 of 273

TUMB Intermediate Girls 13 - 14 Year Olds Flight 1 Of 1

		0
	Comp #	
Name	Team	S C O R E S
0.00)	
ALLISON YOUNG	581 OH	
GABRIELLE I KNIEPKAMP	578 OZ	
JULIA R PARCHER	576 IA	
RILEY SCOTT	573 OK	
MARY ABRAMS	580 OH	
LEANNE HAGGERTY	582 FL	
NATALIE POLARINE	577 OZ	
KATHERINE G EPPERSON	579 KY	
KESLEY J CARMAN	575 OK	
EMILY IDLEMAN	574 OK	

2016 AAU JUNIOR OLYMPIC GAMES

Flight Scores

Page 45 of 273

TUMB Intermediate Girls 15 Year Olds And Over Flight 1 Of 1

Name	Comp # Team	SCORES
0.0)0	
NADIA N ZUNIGA	594 OZ	
ALANA PITTMAN	593 OK	
TIFFANY ABERNATHY	596 TX	
LOREN DELAROSA	595 TX	

2016 AAU JUNIOR OLYMPIC GAMES

Page 46 of 273

Flight Scores

TUMB Intermediate Boys 9 - 10 Year Olds Flight 1 Of 1

Name	Comp # Team	SCORES
0.00		
IAN MONTGOMERY	607 KY	
CAMERON J LANG	608 OK	

2016 AAU JUNIOR OLYMPIC GAMES

Flight Scores

Page 47 of 273

TUMB Intermediate Boys 11 - 12 Year Olds Flight 1 Of 1

	Comp #		
Name	Team	SCORES	
	0.00		
JAYDEN PI	IERCE 619 CE		

2016 AAU JUNIOR OLYMPIC GAMES

Page 48 of 273

Flight Scores


TUMB Intermediate Boys 13 - 14 Year Olds Flight 1 Of 1

Name	Comp # Team	SCORES
0.00		
JOSEPH P DEUANEPHENH	630 OZ	
GARRETT WHITMORE	631 IA	

2016 AAU JUNIOR OLYMPIC GAMES Flight Scores

Page 49 of 273

TUMB Intermediate Boys 15 Year Olds And Over Flight 1 Of 1



2016 AAU JUNIOR OLYMPIC GAMES

Page 50 of 273

⁶ Flight Scores ^{Pag} TUMB Sub Advanced Girls 8 Year Olds And Under Flight 1 Of 1

	Comp #	_
Name	Team	SCORES
0.0	0	
EDEN PETERS	654 OZ	
GREER A DELEON	653 OK	
JALAYA LOVELACE	656 MI	
GRINESYS HYDER	655 TX	

2016 AAU JUNIOR OLYMPIC GAMES

Flight Scores

Page 51 of 273

TUMB Sub Advanced Girls 9 - 10 Year Olds Flight 1 Of 1

Name	Comp # Team	SCORES
0.00)	
KINSLEY E PULIDO	670 OK	
KEIHANA PALMARES	674 TX	
MEGAN HOLDER	667 CE	
ARIASIA BOYD	673 TN	
HANA J GOWER	668 OK	
SIENNA S SMITHSON	669 OK	
TALIA LEE	672 OZ	
ASHLYN BRUCE	671 OK	

2016 AAU JUNIOR OLYMPIC GAMES

Page 52 of 273

Flight Scores TUMB Sub Advanced Girls 11 - 12 Year Olds Flight 1 Of 1

Name Comp # Team S C O R E S O.00 S C O R E S EMILY GILLAN 689 OZ AUDREY GOOD 686 OK KENDALL 692	
0.00 EMILY GILLAN 689 OZ AUDREY GOOD 686 OK	
EMILY GILLAN689 OZAUDREY GOOD686 OK	
AUDREY GOOD 686 OK	
AUDREY GOOD 686 OK	
OK	
KENDALL 692	
BURGESS KY	
DELIAH FOLK 691	
OH	
KASSIDY 690	
NAFZIGER OH	
MEGAN LEVIN ⁶⁸⁸	
OZ	
CERA 685	
MLOTKOWSKI ^{MI}	
MACKENZIE 687	
MARTINEZ OZ	

2016 AAU JUNIOR OLYMPIC GAMES

Page 53 of 273

Flight Scores

TUMB Sub Advanced Girls 13 - 14 Year Olds Flight 1 Of 1

Name	Comp # Team	SCORES	
0.00			
RAILEY BLANKENSHIP	706 OK		
SYDNEY L RICKER	703 OK		
NATALEE CRESWELL	705 OK		
AMBER RUSSELL	708 OH		
CHLOE RICHARDSON	707 KY		
LILIE J CALLOW	709 IA		
ABIGAIL LADEN	704 OK		

2016 AAU JUNIOR OLYMPIC GAMES

Page 54 of 273

Flight Scores

TUMB Sub Advanced Girls 15 - 16 Year Olds Flight 1 Of 1

Name	Comp # Team	S C O R E S
0.0	0	
HAILEY HACKER	722 OH	
AMBER KUCK	721 OH	
TAYLOR KING	723 MI	
SKYLAR STRUNK	724 KY	
MADISON L MULLINS	720 OK	

2016 AAU JUNIOR OLYMPIC GAMES

Flight Scores

Page 55 of 273

TUMB Sub Advanced Girls 17 Year Olds And Over Flight 1 Of 1

	Comp #		
Name	Team	S C O R E S	
0.	00		
XIONG-NI	735		
EUWINS	OK		
DAIJAH	736		
SAUNDERS	MI		

2016 AAU JUNIOR OLYMPIC GAMES

Flight Scores

Page 56 of 273

TUMB Sub Advanced Boys 11 - 12 Year Olds Flight 1 Of 1

	Comp #		
Name	Team	S C O R E S	
0.00)		
COLTON PAYNE	748 OK		
JAYDEN L SNOW	747 OK		

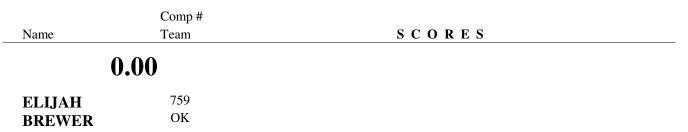
The numbering, program, scoring and coaches reports have been provided by MASTER SCORER 3.2 ©2008 Caleb Foster (815) 922-7537

2016 AAU JUNIOR OLYMPIC GAMES

Flight Scores

Page 57 of 273

TUMB Sub Advanced Boys 13 - 14 Year Olds Flight 1 Of 1



2016 AAU JUNIOR OLYMPIC GAMES

Flight Scores

Page 58 of 273

TUMB Sub Advanced Boys 15 - 16 Year Olds Flight 1 Of 1

Name	Comp # Team	SCORES	
	0.00		
CAMERON SMILEY	B 770 OK		

2016 AAU JUNIOR OLYMPIC GAMES

Flight Scores

Page 59 of 273

TUMB Advanced Girls 9 - 10 Year Olds Flight 1 Of 1

Name	Comp # Team	SCORES
0.00		
MORGAN VANDYEK	783 CE	
MACEY N MCFARLANE	782 OK	
GENNA CRAFTS	781 TX	
FINLEY MERKER	784 CE	

2016 AAU JUNIOR OLYMPIC GAMES

Page 60 of 273

Flight Scores

TUMB Advanced Girls 11 - 12 Year Olds Flight 1 Of 1

Name	Comp # Team	S C O R E S
0.00)	
LEXI E HOLMAN	797 OK	
NOELANI K MATTSON	799 IA	
BRANDI MOLINA	795 TX	
SANIYAH ODEN	798 TN	
REAGAN M LANIER	796 OK	

2016 AAU JUNIOR OLYMPIC GAMES

Page 61 of 273

Flight Scores

TUMB Advanced Girls 13 - 14 Year Olds Flight 1 Of 1

Name	Comp # Team	SCORES
0.00		
HAILEY WHITE	810 OZ	
ALEXA WESLEY	815 KY	
NAKIYA MOSTELLA	811 TN	
AMBER J PRUITT	814 OK	
KATIE GEIER	813 OH	
KATELYNN BARNETT	812 TX	

2016 AAU JUNIOR OLYMPIC GAMES

Page 62 of 273

Flight Scores

TUMB Advanced Girls 15 - 16 Year Olds Flight 1 Of 1

Name	Comp # Team	S C O R E S
0.0	0	
MAKAYLA ONEIL	826 MI	
BROOKE BEINHART	830 IA	
MADISON MORAN	828 OK	
KATIE LAMBERT	827 OH	
MARY JO MCGRATH	831 FL	
EMILY FROST	829 OK	

2016 AAU JUNIOR OLYMPIC GAMES

Page 63 of 273

Flight Scores

TUMB Advanced Girls 17 Year Olds And Over Flight 1 Of 1

Name	Comp # Team	S C O R E S
0.00		
TYARA GREEN	842 MI	
ABBY GROMEK	844 OH	
ALANNA K BADER	845 CE	
EMILY WHELAN	843 OZ	

2016 AAU JUNIOR OLYMPIC GAMES

Flight Scores

Page 64 of 273

TUMB Advanced Boys 11 - 12 Year Olds Flight 1 Of 1

 Name
 Comp # Team
 S C O R E S

 0.00

BAYLEY PIERCE 856 CE

The numbering, program, scoring and coaches reports have been provided by MASTER SCORER 3.2 ©2008 Caleb Foster (815) 922-7537

2016 AAU JUNIOR OLYMPIC GAMES

Page 65 of 273

Flight Scores

TUMB Advanced Boys 13 - 14 Year Olds Flight 1 Of 1

Name	Comp # Team	S C O R E S
0.00		
MARQUISE KINLEY	868 KY	
MICAH PETERS	869 OZ	
BENJAMIN THOMPSON	867 MI	
CAMERON MERKER	870 CE	
CAEDMON MEISENHEIMER	871 CE	

2016 AAU JUNIOR OLYMPIC GAMES

Page 66 of 273

Flight Scores

TUMB Advanced Boys 15 - 16 Year Olds Flight 1 Of 1


	Comp #		
Name	Team	SCORES	
0.	00		
CORBAN MORRIS	882 OK		
DEDDRICK WIGGINS	883 MI		

2016 AAU JUNIOR OLYMPIC GAMES

Page 67 of 273

Flight Scores

TUMB Advanced Boys 17 Year Olds And Over Flight 1 Of 1



2016 AAU JUNIOR OLYMPIC GAMES

Flight Scores

Page 68 of 273

TUMB Elite Girls All Ages Flight 1 Of 1

	Comp #		
Name	Team	SCORES	
MOLLEE	904		
MCCLARY	ОК		
0.00)		
TYARA GREEN	905		
	MI		

2016 AAU JUNIOR OLYMPIC GAMES

Flight Scores

Page 69 of 273

TUMB Elite Boys All Ages Flight 1 Of 1

	Comp #		
Name	Team	SCORES	
	0.00		
MARREON	N 916		

MARREON WASHINGTON

MI

The numbering, program, scoring and coaches reports have been provided by MASTER SCORER 3.2 ©2008 Caleb Foster (815) 922-7537

2016 AAU JUNIOR OLYMPIC GAMES

Flight Scores

Page 70 of 273

TUMB Sub Novice Girls 7 Year Olds Flight 1 Of 1

Name	Comp # Team	S C O R E S
0.00)	
SOFIA LANDON	941 KY	
CARSYN GRISSOM	944 OZ	
EMILIA TALARSKI	943 OZ	
ELLA MIAZGA	942 MI	

2016 AAU JUNIOR OLYMPIC GAMES

Flight Scores

Page 71 of 273

TUMB Sub Novice Girls 8 Year Olds Flight 1 Of 1

		8
	Comp #	
Name	Team	S C O R E S
0.0	0	
KENZIE	961	
JOHNSTON	TX	
MARLEE	960	
CEDILLO	ОК	
KAYLEE	959	
FERRELL	ОК	
CAITLYNN	962	
JOHNSON	TX	
MCKINLEY	957	
PRINCE	OK	
ALIVIA	955	
GOURLEY	OZ	
ASHLIN M	958	
MILES	OK	
ARIELLE PIKE	964	
	FL	
DANIKA HAZEL		
	TX	
ABIGAIL ERNI	956	
	OZ	

2016 AAU JUNIOR OLYMPIC GAMES

Flight Scores

Page 72 of 273

TUMB Sub Novice Girls 9 Year Olds Flight 1 Of 1

	Comp #	
Name	Team	S C O R E S
0.00		
KAYLA M BORDONI	980 OZ	
RACHEL FRY	982 TX	
CARLY SAVAGE	976 OK	
KELSEY WHITECOTTON	978 OZ	
GIANNA HOOD	981 MI	
KYNLIE LANGERMAN	977 OK	
MIKENZIE SLUSSER	979 OZ	
SARAH BANKHEAD	983 TX	
VICTORIA KARATZAS	975 FL	

2016 AAU JUNIOR OLYMPIC GAMES

Flight Scores

Page 73 of 273

TUMB Sub Novice Girls 10 Year Olds Flight 1 Of 1

	Comp #	
Name	Team	S C O R E S
0.00		
ALEXA FACELLA	996 FL	
ISABELLA HALL- MORRIS	994 FL	
TRINITY ATKINSON	999 OK	
SOPHIA GRESHAM	1000 MI	
STELLA SAGE	997 OK	
HARPER SAGE	998 OK	
BRIANNA GODFELLOW	995 FL	

2016 AAU JUNIOR OLYMPIC GAMES

Flight Scores

Page 74 of 273

TUMB Sub Novice Girls 11 Year Olds Flight 1 Of 1

Name	Comp # Team	SCORES
0.00		
SADIE LANDON	1012 KY	
SAMANTHA BANKHEAD	1011 TX	
KATIE HENKES	1015 IA	
ELAAN T BADER	1014 CE	
EBEN WATASHE	1016 OK	
JOI LANDER	1013 KY	

2016 AAU JUNIOR OLYMPIC GAMES

Flight Scores

Page 75 of 273

TUMB Sub Novice Girls 12 Year Olds Flight 1 Of 1

Name	Comp # Team	SCORES
0.0		
SARAH DRISCOLL	1029 OH	
MADISON ZWIBEL	1027 FL	
KIERA BLANKENSHIP	1028 OK	

2016 AAU JUNIOR OLYMPIC GAMES

Flight Scores

Page 76 of 273

TUMB Sub Novice Girls 13 - 14 Year Olds Flight 1 Of 1

Nama	Comp #	SCORES
Name	Team	S C O K E S
0.0)0	
NEVAEH	1042	
HAYGOOD	MI	
SALOME	1041	
KIRICHU	MI	
LAUREN	1040	
HACKWORTH	OK	
ELLIE	1043	
HOFFMAN	OZ	

2016 AAU JUNIOR OLYMPIC GAMES

Flight Scores

Page 77 of 273

TUMB Sub Novice Girls 15 Year Olds And Over Flight 1 Of 1

Name	Comp # Team	SCORES
1	0.00	
KATLYN WOOTEN	1054 OH	
HALEY DE	С АL 1055 ОН	
GABRIELI HALL-PRI		

2016 AAU JUNIOR OLYMPIC GAMES

Page 78 of 273

Flight Scores

TUMB Sub Novice Boys 9 - 10 Year Olds Flight 1 Of 1

Name	Comp # Team	SCORES
0.00		
TYSON LOONEY	1080 OK	
DAWSON MCDANIEL	1079 OK	
LANE D RODENBURGH	1078 IA	

2016 AAU JUNIOR OLYMPIC GAMES

Page 79 of 273

Flight Scores

TUMB Sub Novice Boys 11 - 12 Year Olds Flight 1 Of 1

	Comp #		
Name	Team	S C O R E S	
0.0)		
LUKE DAFLER	1092 TX		
JOHN PARKER	1091 OK		

2016 AAU JUNIOR OLYMPIC GAMES

Page 80 of 273

Flight Scores

TUMB Sub Novice Boys 13 Year Olds And Over Flight 1 Of 1

	Comp #		
Name	Team	SCORES	
0	.00		
KADEN HAY	ES 1103 OK		

2016 AAU JUNIOR OLYMPIC GAMES

Flight Scores

Page 81 of 273

TUMB SUB NOVICE Girls 6 Year Olds And Under Flight 1 Of 0

	Comp #	
Name	Team	S C O R E S
0.0	0	
KAYLEE L	930	
DOWNING	ОК	
HAYDEN	929	
MAYFIELD	OK	
AINA M ALLEN	928	
	OZ	
ELIZABETH	927	
STACHELEK	MI	

2016 AAU JUNIOR OLYMPIC GAMES

Flight Scores

Page 82 of 273

TUMB SUB NOVICE Boys 7 - 8 Year Olds Flight 1 Of 0

Name	Comp # Team	SCORES
1	0.00	
HUNTER REYMAN	1067 OK	

2016 AAU JUNIOR OLYMPIC GAMES Flight Scores

Page 83 of 273

DM Beginner Girls 4 Year Olds And Under Flight 1 Of 1

Name	Comp # Team	SCORES
1 33.3	0	
PASILEY JANE WITT	1114 TX	Judge 1 2 Diff Total Pass 1 8.2 8.2 0.0 16.40 Pass 2 8.5 8.4 0.0 16.90
2 0.4	0	
KINLEE ROUNSAVILLE	1115 ОК	Judge12DiffTotalPass 10.10.10.00.20Pass 20.10.10.00.20
<u>THE FOLLOWING A</u>	ARE SCRATCHES	
0.0	0	
JORDAN BURTON	1116 MI	* * * * * SCRATCHED * * * * *

2016 AAU JUNIOR OLYMPIC GAMES Flight Scores

Page 84 of 273

DM Beginner Girls 5 Year Olds Flight 1 Of 1

	_	
Name	Comp # Team	SCORES
1 37.	40	
	10	
DELAINEY M BAILEY	1134 OK	Judge 1 2 Diff Total Pass 1 9.4 9.2 0.0 18.60 Pass 2 9.4 9.4 0.0 18.80
2 37.	20	
ELLYSON	1128	Judge 1 2 Diff Total
FOGLE	TN	Pass 1 9.3 9.3 0.0 18.60 Pass 2 9.3 9.3 0.0 18.60
3 36.	60	
HEATHER	1129	Judge 1 2 Diff Total
WAGNER	ОК	Pass 1 9.1 8.9 0.0 18.00 Pass 2 9.3 9.3 0.0 18.60
4 36.	50	
HAYDEN	1131	Judge 1 2 Diff Total Pass 1 8.7 8.7 0.2 17.60
MAYFIELD	ОК	Pass 1 8.7 8.7 0.2 17.00 Pass 2 9.4 9.5 0.0 18.90
5 36.	00	
KYMREE	1130	Judge 1 2 Diff Total
PRINCE	ОК	Pass 1 9.0 9.1 0.0 18.10 Pass 2 9.0 8.9 0.0 17.90
6 33.	60	
JORDYN CLAH	RK 1133	Judge 1 2 Diff Total
	OK	Pass 1 8.5 8.4 0.2 17.10 Pass 2 8.1 8.0 0.4 16.50
7 0.4	40	
OKTOBER	1127	Judge 1 2 Diff Total Pass 1 0.1 0.1 0.0 0.20
MAYBIN	TX	Pass 2 0.1 0.1 0.0 0.20
IZZI LINDSAY	1132	Judge 1 2 Diff Total Pass 1 0.1 0.1 0.0 0.20
	ОК	Pass 2 0.1 0.1 0.0 0.20

The numbering, program, scoring and coaches reports have been provided by MASTER SCORER 3.2 ©2008 Caleb Foster (815) 922-7537

2016 AAU JUNIOR OLYMPIC GAMES

Page 85 of 273

Flight Scores DM Beginner Girls 6 Year Olds Flight 1 Of 1

	_	
Name	Comp # Team	SCORES
1 .	37.50	
LILLY J GENTRY	1146 OK	Judge 1 2 Diff Total Pass 1 9.4 9.3 0.0 18.70 Pass 2 9.4 9.4 0.0 18.80
2	36.20	
ZORIAN WALKER	1145 TX	Judge 1 2 Diff Total Pass 1 9.2 9.1 0.0 18.30 Pass 2 9.0 8.9 0.0 17.90
<u>THE FOLLOV</u>	<u>VING ARE SCRATCHES</u>	
	0.00	
WHITLEY BOTTOMS		* * * * * SCRATCHED * * * * *

2016 AAU JUNIOR OLYMPIC GAMES

Page 86 of 273

Flight Scores DM Beginner Girls 7 Year Olds Flight 1 Of 1

	Divi Degimer	onis / i cui olus i light i ol i		
Name	Comp # Team SCORES			
1 37.4(
CHLOE HOWSE	1163 TX	Judge 1 2 Diff Total Pass 1 9.5 9.4 0.0 18.90 Pass 2 9.3 9.2 0.0 18.50		
2 36.90)			
AUTUMN SERTTERH	1159 IA	Judge 1 2 Diff Total Pass 1 9.1 9.1 0.0 18.20 Pass 2 9.4 9.3 0.0 18.70		
3 36.60)			
KYNDALL KRAUSE	1162 TX	Judge 1 2 Diff Total Pass 1 8.7 9.0 0.0 17.70 Pass 2 9.3 9.6 0.0 18.90		
EMILIE N ECHELLE	1165 ОК	Judge 1 2 Diff Total Pass 1 9.3 9.4 0.0 18.70 Pass 2 8.9 9.0 0.0 17.90		
4 36.50)			
KENNA KIRKPATRICK	1160 IA	Judge 1 2 Diff Total Pass 1 9.1 9.1 0.0 18.20 Pass 2 9.1 9.2 0.0 18.30		
5 34.60)			
ALIVIA MAYBIN	1161 TX	Judge 1 2 Diff Total Pass 1 9.3 9.0 0.0 18.30 Pass 2 8.2 8.1 0.0 16.30		
6 19.90)			
KAILEI JOHNSON	1158 MI	Judge 1 2 Diff Total Pass 1 8.1 8.2 0.0 16.30 Pass 2 1.9 1.7 0.0 3.60		
7 0.00)			
KAYDENCE CARNLINE	1164 TX			

2016 AAU JUNIOR OLYMPIC GAMES

Page 87 of 273

Flight Scores DM Beginner Girls 8 Year Olds Flight 1 Of 1

8	0
Comp #	
Team	S C O R E S
0	
1178	Judge 1 2 Diff Total
OK	Pass 1 9.4 9.1 0.0 18.50 Pass 2 9.7 9.5 0.0 19.20
0	
1183	Judge 1 2 Diff Total
KY	Pass 1 9.4 9.4 0.0 18.80 Pass 2 9.4 9.3 0.0 18.70
n	
U	
1180	Judge 1 2 Diff Total Pass 1 9.5 9.2 0.0 18.70
TX	Pass 2 9.4 9.3 0.0 18.70
n	
0	
1177 OV	Judge 1 2 Diff Total Pass 1 9.3 9.2 0.0 18.50 Pass 2 9.4 9.3 0.0 18.70
0K	Fass 2 9.4 9.5 0.0 10.70
0	
	Judge 1 2 Diff Total
TX	Pass 1 9.4 9.2 0.0 18.60 Pass 2 9.2 9.3 0.0 18.50
n	
U	
1181	Judge 1 2 Diff Total Pass 1 9.2 9.4 0.0 18.60
TX	Pass 2 9.1 9.3 0.0 18.40
0	
	Judge 1 2 Diff Total
OK	Pass 1 9.0 9.2 0.0 18.20 Pass 2 8.8 8.9 0.0 17.70
0	
1176	Judge 1 2 Diff Total Pass 1 9.2 9.2 0.0 18.40
IA	Pass 1 9.2 9.2 0.0 18.40 Pass 2 8.6 8.7 0.0 17.30
	Comp # Team 1178 OK 1178 OK 1178 OK 1183 KY 1180 TX 1180 TX 1180 TX 1180 TX 1180 TX 1180 TX 1180 TX 1180 TX 1180 TX 1180 TX 1180 TX 1177 OK 1182 TX 1182 TX 1183 N 1182 TX 1183 1183 N 1177 OK 1182 TX 1183 1182 TX 1183 1182 TX 1183 1183 1182 TX 1183 1182 TX 1182 TX 1182 TX 1183 1182 TX 1182 TX 1182 TX 1182 TX 1182 TX 1182 TX 1182 TX 1182 TX 1182 TX 1182 TX 1177 OK

The numbering, program, scoring and coaches reports have been provided by MASTER SCORER 3.2 ©2008 Caleb Foster (815) 922-7537

2016 AAU JUNIOR OLYMPIC GAMES

Page 88 of 273

Flight Scores DM Beginner Girls 9 Year Olds Flight 1 Of 1

	-	15 / Teur Olus Inght I Ol I	
Name	Comp # Team	SCORES	
1 37.8	0		
REESE THOMAS	5 1194	Judge 1 2 Diff Total Pass 1 9.6 9.4 0.0 19.00	
	TX	Pass 2 9.5 9.3 0.0 18.80	
2 37.4	0		
LAUREN	1196	Judge 1 2 Diff Total	
FAIRBANKS	ОК	Pass 1 9.3 9.2 0.0 18.50 Pass 2 9.5 9.4 0.0 18.90	
3 37.3	0		
MAELYNN	1195	Judge 1 2 Diff Total	
BAILEY	TX	Pass 1 9.2 9.3 0.0 18.50 Pass 2 9.3 9.5 0.0 18.80	
4 37.0	0		
KAYLA F	1198	Judge 1 2 Diff Total	
GIBSON	MI	Pass 1 9.4 9.3 0.0 18.70 Pass 2 9.2 9.1 0.0 18.30	
5 36.6	0		
GIANNA HOOD	1197	Judge 1 2 Diff Total Pass 1 9.1 8.9 0.0 18.00	
	MI	Pass 2 9.3 9.3 0.0 18.60	
<u>THE FOLLOWING</u> A	ARE SCRATCHES		
0.0	0		
AMYAH DAYS	1199	* * * * * SCRATCHED * * * * *	
	MI		

2016 AAU JUNIOR OLYMPIC GAMES

Page 89 of 273

Flight Scores DM Beginner Girls 10 Year Olds Flight 1 Of 1

	Comp #				
Name	Team	S C O R E S			
1 37.8	0				
ELIZABETH LILLY	1212 TX	Judge 1 2 Diff Total Pass 1 9.6 9.5 0.0 19.10 Pass 2 9.5 9.2 0.0 18.70			
2 37.5	0				
RILEY INMAN	1214 TX	Judge 1 2 Diff Total Pass 1 9.5 9.5 0.0 19.00 Pass 2 9.2 9.3 0.0 18.50			
3 37.4	0				
RAYGAN L LEE	1215 OK	Judge 1 2 Diff Total Pass 1 9.4 9.4 0.0 18.80 Pass 2 9.4 9.2 0.0 18.60			
4 37.1	0				
MADISON HINKLE	1209 OK	Judge 1 2 Diff Total Pass 1 9.4 9.2 0.0 18.60 Pass 2 9.3 9.2 0.0 18.50			
5 36.9	0				
SHAYLA TODEE	E 1211 TX	Judge 1 2 Diff Total Pass 1 9.3 9.3 0.0 18.60 Pass 2 9.1 9.2 0.0 18.30			
6 36.5	0				
KELSI ULLOM	1210 OH	Judge 1 2 Diff Total Pass 1 9.3 8.9 0.0 18.20 Pass 2 9.3 9.0 0.0 18.30			
7 36.3	0				
ARLENA ENGLAND	1216 OK	Judge 1 2 Diff Total Pass 1 9.2 9.2 0.0 18.40 Pass 2 8.9 9.0 0.0 17.90			
8 36.2	0				
ASHLEE JOHNSON	1213 TX	Judge 1 2 Diff Total Pass 1 9.3 9.2 0.0 18.50 Pass 2 9.0 8.7 0.0 17.70			

The numbering, program, scoring and coaches reports have been provided by MASTER SCORER 3.2 ©2008 Caleb Foster (815) 922-7537

2016 AAU JUNIOR OLYMPIC GAMES

Flight Scores

Page 90 of 273

DM Beginner Girls 10 Year Olds Flight 1 Of 1

Name		Comp # Team	S C O R E S	
9	35.2	20		
ALYSS BUTLE		1217 OK	Judge 1 2 Diff Total Pass 1 8.8 8.9 0.0 17.70 Pass 2 8.9 8.6 0.0 17.50	

2016 AAU JUNIOR OLYMPIC GAMES Flight Scores

Page 91 of 273

DM Beginner Girls 11 Year Olds And Over Flight 1 Of 1

Name		Comp # Team		5 C	ORES		
1	27 00			50	OKES		
1	37.80						
KAYLI A	COKER	1229	Judge Pass 1		2 Diff 9.4 0.0	Total 18.90	
		OK	Pass 2	9.5	9.4 0.0	18.90	
2	37.30						
CLARE		1231	Judge		2 Diff 9.2 0.0	Total	
GALLOV	VAY	OK	Pass 1 Pass 2	9.2 9.4	9.2 0.0 9.3 0.2	18.40 18.90	
3	37.20						
TRINITY		1230	Judge Pass 1		2 Diff 9.3 0.0	Total 18.50	
LUTHER		ОК	Pass 1 Pass 2	9.2	9.3 0.0	18.30	
4	36.30						
HALEI P	RUITT	1228	Judge Pass 1	e 1 9.5	2 Diff 9.3 0.0	Total 18.80	
		OK	Pass 1 Pass 2	9.5	8.7 0.0	17.50	

2016 AAU JUNIOR OLYMPIC GAMES

Flight Scores

Page 92 of 273

DM Beginner Boys 4 Year Olds And Under Flight 1 Of 1

Name	Comp # Team	SCORES	_
1	33.60		
JAXIN PARKH	1242 HILL TX	Judge 1 2 Diff Total Pass 1 8.2 8.4 0.0 16.60 Pass 2 8.6 8.4 0.0 17.00	

2016 AAU JUNIOR OLYMPIC GAMES

Page 93 of 273

Flight Scores DM Beginner Boys 5 - 6 Year Olds Flight 1 Of 1

Name		Comp # Team		S C	ORES		
1	37.40)					
OWEN MONTG	OMERY	1253 KY	Judge Pass 1 Pass 2	1 9.4 9.4	2 Diff 9.3 0.0 9.3 0.0	Total 18.70 18.70	
2	35.60)					
RJ MAR	TINEZ	1255 OZ	Judge Pass 1 Pass 2	1 8.9 8.7	2 Diff 9.1 0.0 8.9 0.0	Total 18.00 17.60	
3	32.30						
KONNE	R HAYES	1254 OK	Judge Pass 1 Pass 2	1 8.2 7.9	2 Diff 8.3 0.0 7.7 0.2	Total 16.50 15.80	

2016 AAU JUNIOR OLYMPIC GAMES Flight Scores

Page 94 of 273

DM Beginner Boys 7 - 8 Year Olds Flight 1 Of 1

Name	Comp # Team	SCORES
1 5.	70	
DAVIN LOGSDON	1266 KY	Judge 1 2 Diff Total Pass 1 0.1 0.1 0.0 0.20 Pass 2 2.8 2.7 0.0 5.50
<u>THE FOLLOWING</u>	<u>GARE SCRATCHES</u>	
0.	00	
MICHAEL BULLARA	1267 TX	* * * * S C R A T C H E D * * * * *

2016 AAU JUNIOR OLYMPIC GAMES Flight Scores

Page 95 of 273

DM Novice Girls 6 Year Olds And Under Flight 1 Of 1

		_	
	Comp #		
Name	Team	SCORES	
1 55 (0			
1 55.60			
ANNELISE BELL	1281	Judge 1 2 Diff Total Pass 1 9.2 9.1 0.5 18.80	
	IA	Pass 2 8.5 8.5 0.6 17.60	
		Pass 3 9.7 9.5 0.0 19.20	
2 54.80			
2 54.00			
AVA	1278	Judge 1 2 Diff Total	
SMOTHERMON	ТХ	Pass 1 8.9 8.7 0.6 18.20 Pass 2 8.6 9.1 0.5 18.20	
SMUTHERMUN	171	Pass 3 9.1 9.3 0.0 18.40	
3 54.70)		
	1000	Judge 1 2 Diff Total	
EDEN HAISLER	1280	Pass 1 8.8 8.8 0.5 18.10	
	TX	Pass 2 9.3 9.2 0.7 19.20 Pass 3 8.7 8.7 0.0 17.40	
THE FOLLOWING AI	RE SCRATCHES		
0.00	1		
KENNADEE	1279	* * * * * S C R A T C H E D * * * * *	
	TX		
PRINZ	14		

2016 AAU JUNIOR OLYMPIC GAMES

Page 96 of 273

Flight Scores DM Novice Girls 7 Year Olds Flight 1 Of 1

	Comp #			•
Name	Team	S C O R E S		
1 57.00	0			
SOFIA LANDON	1298 KY	Pass 2	1 2 Diff 9.4 9.5 0.5 9.3 9.3 0.6 9.2 9.2 0.0	Total 19.40 19.20 18.40
2 56.90	0			
BRILEY SRALLA	1294 TX	Pass 2	1 2 Diff 9.4 9.4 0.5 9.0 8.9 0.7 9.6 9.4 0.0	Total 19.30 18.60 19.00
3 56.70	0			
TAYLER HERKLOTZ	1295 TX	Pass 2	1 2 Diff 8.8 8.8 0.5 9.4 9.3 0.8 9.6 9.5 0.0	Total 18.10 19.50 19.10
4 56.50	0			
BRIANNE CORNELL	1297 IA	Pass 2	1 2 Diff 9.2 9.0 0.0 9.2 9.2 0.7 9.3 9.4 0.5	Total 18.20 19.10 19.20
5 56.10	0			
KENNADEE PRINZ	1291 TX	Pass 2	1 2 Diff 9.2 9.2 0.5 9.1 9.0 0.6 9.3 9.2 0.0	Total 18.90 18.70 18.50
6 53.60	0			
BETH LINDSAY	1296 OK	Pass 2	1 2 Diff 8.5 8.2 0.5 8.9 8.8 0.6 9.0 9.1 0.0	Total 17.20 18.30 18.10
7 51.90	0			
SOFIA MARTINEZ	1293 OZ	Pass 1 Pass 2	1 2 Diff 8.2 8.2 0.5 8.3 8.5 0.2 9.0 9.0 0.0	Total 16.90 17.00 18.00
8 42.20	n			

8 42.20

The numbering, program, scoring and coaches reports have been provided by MASTER SCORER 3.2 ©2008 Caleb Foster (815) 922-7537 2016 AAU JUNIOR OLYMPIC GAMES

July 29, 2016 6:27 pm

Flight Scores

Page 97 of 273

DM Novice Girls 7 Year Olds Flight 1 Of 1

	Comp #	
Name	Team	SCORES
EMILIA	1292	Judge 1 2 Diff Total Pass 1 8.9 8.9 0.5 18.30
TALARSKI	OZ	Pass 2 2.6 2.6 0.2 5.40 Pass 3 9.1 9.4 0.0 18.50

2016 AAU JUNIOR OLYMPIC GAMES Flight Scores

Page 98 of 273

DM Novice Girls 8 Year Olds Flight 1 Of 1

		5
	Comp #	
Name	Team	S C O R E S
1 57.5	0	
	•	
KENZIE	1311	Judge 1 2 Diff Total Pass 1 9.1 9.3 0.5 18.90
JOHNSTON	TX	Pass 2 9.4 9.4 0.8 19.60
0 () ()		Pass 3 9.5 9.5 0.0 19.00
2 57.20	n	
	0	
CAITLYNN	1312	Judge 1 2 Diff Total Pass 1 8.9 9.1 0.5 18.50
JOHNSON	TX	Pass 2 9.3 9.5 0.8 19.60
JOHNOON		Pass 3 9.5 9.6 0.0 19.10
3 57.00	0	
	-	
OLYVIAH J	1309	Judge 1 2 Diff Total Pass 1 9.4 9.3 0.6 19.30
HERNDON	OK	Pass 2 9.0 9.2 0.2 18.40
HERIDON		Pass 3 9.2 9.3 0.8 19.30
4 56.4	0	
		Judge 1 2 Diff Total
BROOKLYN	1310	Pass 1 9.3 9.4 0.6 19.30
BINGHAM	OK	Pass 2 9.2 9.4 0.2 18.80 Pass 3 9.0 9.3 0.0 18.30
	1015	Judge 1 2 Diff Total
KAELEIGH	1315	Pass 1 9.4 9.4 0.0 18.80
FLORA	OH	Pass 2 9.1 9.1 0.5 18.70 Pass 3 9.1 9.2 0.6 18.90
		1455 5 5.1 5.2 6.6 10.56
5 54.50	0	
NOEMI	1314	Judge 1 2 Diff Total
	OZ	Pass 1 8.5 8.6 0.5 17.60 Pass 2 9.2 9.1 0.2 18.50
GUERRERO	UL	Pass 3 9.2 9.2 0.0 18.40
6 38.0	0	
	1212	Judge 1 2 Diff Total
DANIKA HAZEL		Pass 1 0.1 0.1 0.0 0.20
	TX	Pass 2 9.2 9.2 0.6 19.00 Pass 3 9.3 9.3 0.2 18.80

2016 AAU JUNIOR OLYMPIC GAMES

Flight Scores

Page 99 of 273

DM Novice Girls 9 Year Olds Flight 1 Of 1

	Comp #	
Name	Team	S C O R E S
1 57	7.20	
JALA DAVIS	1327 MI	Judge 1 2 Diff Total Pass 1 9.5 9.4 0.0 18.90 Pass 2 9.3 9.1 0.5 18.90 Pass 3 9.4 9.4 0.6 19.40
2 55	5.10	
JESSICA R CLARK	1326 OK	Judge 1 2 Diff Total Pass 1 9.1 8.9 0.5 18.50 Pass 2 9.1 8.8 0.6 18.50 Pass 3 9.2 8.9 0.0 18.10
3 39	0.50	
ERIELLE RODGES	1328 MI	Judge12DiffTotalPass 12.72.70.05.40Pass 28.07.70.215.90Pass 38.88.90.518.20

2016 AAU JUNIOR OLYMPIC GAMES

Page 100 of 273

Flight Scores

DM Novice Girls 10 Year Olds Flight 1 Of 1

	Comp #	
Name	Team	S C O R E S
1 5	6.00	
JAZLYN RICHARDS	1341 DN TX	Judge12DiffTotalPass 19.49.20.819.40Pass 28.98.80.518.20Pass 39.39.10.018.40
2 5	5.50	
CAELY LAU	J TZ 1340 IA	Judge12DiffTotalPass 19.18.90.518.50Pass 29.49.30.018.70Pass 39.19.00.218.30
3 3	8.60	
SOPHIA GRESHAM	1339 MI	Judge12DiffTotalPass 19.39.30.018.60Pass 22.62.50.05.10Pass 37.27.20.514.90

2016 AAU JUNIOR OLYMPIC GAMES Flight Scores

Page 101 of 273

DM Novice Girls 11 Year Olds Flight 1 Of 1

8		
Comp #	C C O D E S	
	S C O R E S	
0		
1359	Judge 1 2 Diff Total	
KY	Pass 1 9.5 9.6 0.5 19.60 Pass 2 9.5 9.4 0.6 19.50 Pass 3 9.8 9.9 0.0 19.70	
0		
E 1355	Judge 1 2 Diff Total Pass 1 9.3 9.3 0.0 18.60	
OK	Pass 2 9.4 9.3 0.5 19.20 Pass 3 9.5 9.5 0.7 19.70	
0		
U		
1352	Judge 1 2 Diff Total Pass 1 9.5 9.8 0.0 19.30	
IA	Pass 2 9.2 9.0 0.6 18.80 Pass 3 9.3 9.1 0.5 18.90	
1353	Judge 1 2 Diff Total Pass 1 9.3 9.4 0.5 19.20	
TX	Pass 29.39.30.819.40Pass 39.29.20.018.40	
0		
1360	Judge 1 2 Diff Total Pass 1 9.4 9.3 0.5 19.20	
KY	Pass 1 9.4 9.3 0.5 19.20 Pass 2 9.2 9.3 0.6 19.10 Pass 3 9.2 9.4 0.0 18.60	
0		
	Judge 1 2 Diff Total	
OH	Pass 1 9.5 9.5 0.5 19.50 Pass 2 9.5 9.4 0.0 18.90	
	Pass 3 9.1 9.0 0.2 18.30	
0		
1356	Judge 1 2 Diff Total	
ОК	Pass 1 9.0 9.0 0.5 18.50 Pass 2 9.4 9.4 0.6 19.40 Pass 3 9.3 9.4 0.0 18.70	
0		
U		
1354	Judge 1 2 Diff Total Pass 1 9.4 9.4 0.5 19.30	
TX	Pass 2 8.5 8.5 0.6 17.60 Pass 3 9.5 9.6 0.0 19.10	
	Team 0 1359 KY 0 0 1355 OK 0 1352 1A 1353 TX 0 1360 KY 0 1358 OH 0 1356 0H 1356 0K 1356 0K 1356	


The numbering, program, scoring and coaches reports have been provided by MASTER SCORER 3.2 ©2008 Caleb Foster (815) 922-7537

2016 AAU JUNIOR OLYMPIC GAMES

Flight Scores

Page 102 of 273

DM Novice Girls 11 Year Olds Flight 1 Of 1



2016 AAU JUNIOR OLYMPIC GAMES

Flight Scores

Page 103 of 273

DM Novice Girls 12 Year Olds Flight 1 Of 1

Comp # Team	SCORES
8.10	
1373 ОН	Judge12DiffTotalPass 19.59.30.519.30Pass 29.59.40.619.50Pass 39.79.60.019.30
5.50	
1372 ОК	Judge12DiffTotalPass18.88.70.518.00Pass29.69.40.619.60Pass39.59.40.018.90
7.80	
SON 1371 MI	Judge12DiffTotalPass18.89.10.218.10Pass29.49.20.018.60Pass30.60.50.01.10
	Теат 3.10 1373 ОН 5.50 1372 ОК 7.80 50N 1371

2016 AAU JUNIOR OLYMPIC GAMES

Page 104 of 273

Flight Scores

DM Novice Girls 13 - 14 Year Olds Flight 1 Of 1

	Comp #	
Name	Team	S C O R E S
1 56	.40	
NEVAEH HAYGOOD	1385 MI	Judge12DiffTotalPass 19.39.40.018.70Pass 29.19.10.518.70Pass 39.29.20.619.00
2 56	.30	
NATALIE COMBS	1386 KY	Judge12DiffTotalPass 18.88.60.618.00Pass 29.59.30.819.60Pass 39.09.10.618.70
3 54	.10	
SALOME KIRICHU	1384 MI	Judge12DiffTotalPass 19.29.20.018.40Pass 28.68.50.217.30Pass 39.08.90.518.40

2016 AAU JUNIOR OLYMPIC GAMES Flight Scores

Page 105 of 273

DM Novice Girls 15 Year Olds And Over Flight 1 Of 1


Name	Comp # Team	SCORES
1	8.40	
ANGELA N SALVATOI		Judge12DiffTotalPass 10.10.10.00.20Pass 20.10.10.00.20Pass 34.04.00.08.00

2016 AAU JUNIOR OLYMPIC GAMES

Flight Scores

Page 106 of 273

DM Novice Boys 7 - 8 Year Olds Flight 1 Of 1




2016 AAU JUNIOR OLYMPIC GAMES

Page 107 of 273

Flight Scores

DM Novice Boys 9 - 10 Year Olds Flight 1 Of 1



2016 AAU JUNIOR OLYMPIC GAMES Flight Scores

Page 108 of 273

DM Intermediate Girls 8 Year Olds And Under Flight 1 Of 2

	Comp #	Ũ
Name	Team	SCORES
1 59.6	50	
JAYDYN GOSSELIN	1422 TX	Judge 1 2 Diff Total Pass 1 9.4 9.7 0.7 19.80 Pass 2 9.7 9.8 0.8 20.30 Pass 3 9.5 9.3 0.7 19.50
2 58.0	50	
HAYLEY WENZEL	1421 TX	Judge12DiffTotalPass 19.29.10.719.00Pass 29.59.60.719.80Pass 39.59.50.819.80
3 57.8	30	
TIFFANY BOOI	р 1419 ОН	Judge12DiffTotalPass 19.49.30.519.20Pass 29.49.20.719.30Pass 39.39.30.719.30
4 57.5	50	
MCKINLEY PRINCE	1423 OK	Judge12DiffTotalPass 19.49.40.519.30Pass 29.29.00.618.80Pass 39.39.40.719.40
5 56.7	70	
SARAH FRENC	H 1424 IN	Judge 1 2 Diff Total Pass 1 8.9 8.5 0.5 17.90 Pass 2 9.5 9.5 0.6 19.60 Pass 3 9.3 9.2 0.7 19.20
6 55.2	20	
ARIELLE PIKE	1420 FL	Judge 1 2 Diff Total Pass 1 8.4 8.6 0.5 17.50 Pass 2 9.3 9.2 0.6 19.10 Pass 3 8.9 8.9 0.8 18.60

2016 AAU JUNIOR OLYMPIC GAMES Flight Scores

Page 109 of 273

DM Intermediate Girls 8 Year Olds And Under Flight 2 Of 2

	Comp #	
Name	Team	S C O R E S
1 60.4	40	
PAISLEY AKE	RS 1436 KY	Judge12DiffTotalPass 19.69.70.720.00Pass 29.69.70.820.10Pass 39.89.90.620.30
2 59.9	90	
GRINESYS HYDER	1438 TX	Judge12DiffTotalPass 19.59.70.719.90Pass 29.69.80.720.10Pass 39.69.50.819.90
3 57.9	90	
ABIGAIL ERNI	[1435 OZ	Judge12DiffTotalPass 19.59.50.519.50Pass 29.29.30.519.00Pass 39.59.30.619.40
4 57.	60	
KAYLEE FERRELL	1440 OK	Judge12DiffTotalPass 19.49.20.519.10Pass 29.29.30.619.10Pass 39.49.30.719.40
5 56.'	70	
KEELY WILKINSON	1437 TX	Judge12DiffTotalPass 19.59.50.519.50Pass 28.98.80.818.50Pass 39.19.10.518.70
6 45.0	60	
KASSIDI R WATKINS	1439 OK	Judge 1 2 Diff Total Pass 1 9.1 9.4 0.6 19.10 Pass 2 8.3 8.2 0.5 17.00 Pass 3 4.5 4.4 0.6 9.50

2016 AAU JUNIOR OLYMPIC GAMES Flight Scores

Page 110 of 273

DM Intermediate Girls 9 - 10 Year Olds Flight 1 Of 2

	Comp #	
Name	Team	S C O R E S
1 60.0)0	
SIENNA	1450	Judge 1 2 Diff Total Pass 1 9.7 9.8 0.7 20.20
SMITHSON	ОК	Pass 2 9.5 9.5 0.8 19.80 Pass 3 9.5 9.8 0.7 20.00
2 59.9	0	
BRIANNA	1456	Judge 1 2 Diff Total Pass 1 9.5 9.6 0.7 19.80
FRENCH	IN	Pass 2 9.6 9.6 0.7 19.90 Pass 3 9.9 9.7 0.6 20.20
3 59.6	60	
FAITH	1459	Judge 1 2 Diff Total Pass 1 9.7 9.7 0.7 20.10
CARPENTER	ОК	Pass 2 9.3 9.4 0.8 19.50 Pass 3 9.5 9.8 0.7 20.00
4 59.3	30	
KOLBI MOELL		Judge 1 2 Diff Total Pass 1 9.8 9.6 0.7 20.10
	OH	Pass 2 9.3 9.5 0.7 19.50 Pass 3 9.4 9.5 0.8 19.70
5 59.2	20	
CARLY SAVAG		Judge 1 2 Diff Total Pass 1 9.5 9.6 0.7 19.80
	ОК	Pass 2 9.5 9.3 0.7 19.50 Pass 3 9.7 9.5 0.7 19.90
6 57.2	20	
VICTORIA	1451	Judge 1 2 Diff Total Pass 1 9.0 9.1 0.5 18.60
KARATZAS	FL	Pass 2 9.6 9.4 0.6 19.60 Pass 3 9.1 9.1 0.8 19.00
7 56.9	0	
RACHEL FRY	1455	Judge 1 2 Diff Total Pass 1 9.0 9.2 0.5 18.70
	TX	Pass 2 9.2 9.3 0.8 19.30 Pass 3 9.1 9.1 0.7 18.90
8 56.3	30	

2016 AAU JUNIOR OLYMPIC GAMES

Flight Scores

Page 111 of 273

DM Intermediate Girls 9 - 10 Year Olds Flight 1 Of 2

	Comp #					
Name	Team		S C	O R	ΕS	
KENZEE	1457	Judge Pass 1				Total 18.60
STATEN	OK	Pass 2 Pass 3				19.00 18.70

9 55.90

BRIANNA	1452	Judge Pass 1		Diff 0.5	Total 17.70
GODFELLOW	FL	Pass 2 Pass 3		0.6	

THE FOLLOWING ARE SCRATCHES

0.00

MOLLY	1454	* * * * * SCRATCHED * * * * *
BARKER	KY	

2016 AAU JUNIOR OLYMPIC GAMES Flight Scores

Page 112 of 273

DM Intermediate Girls 9 - 10 Year Olds Flight 2 Of 2

Name	Comp # Team	S C O R E S
1 59.7	70	
ISABELLA HAI MORRIS	L- 1471 FL	Judge12DiffTotalPass 19.49.70.519.60Pass 29.69.70.720.00Pass 39.69.70.820.10
2 58.5	50	
BAILEY SEYMOUR	1477 OK	Judge12DiffTotalPass 19.49.60.519.50Pass 29.19.10.819.00Pass 39.69.70.720.00
3 58.4	40	
FINLEY MERKER	1476 CE	Judge12DiffTotalPass 19.39.40.519.20Pass 29.79.50.619.80Pass 39.39.60.519.40
4 58.3	30	
ALEXIS SMOTHERMON	1474 J TX	Judge 1 2 Diff Total Pass 1 9.1 9.2 0.7 19.00 Pass 2 9.4 9.5 0.7 19.60 Pass 3 9.5 9.4 0.8 19.70
5 58.1	10	
ALEXA FACELLA	1472 FL	Judge12DiffTotalPass 19.49.40.719.50Pass 29.29.30.519.00Pass 39.49.40.819.60
6 57.9	00	
AVA KLAUZA	1470 FL	Judge12DiffTotalPass 19.29.20.819.20Pass 29.29.50.719.40Pass 39.49.30.619.30
7 57.1	10	
KYNLIE LANGERMAN	1478 OK	Judge12DiffTotalPass 19.29.30.619.10Pass 29.29.40.719.30Pass 39.09.00.718.70
8 57 (

8 57.00

2016 AAU JUNIOR OLYMPIC GAMES

Flight Scores

Page 113 of 273

DM Intermediate Girls 9 - 10 Year Olds Flight 2 Of 2

	Comp #	
Name	Team	SCORES
SARAH BANKHEAD	1475 TX	Judge 1 2 Diff Total Pass 1 9.2 9.2 0.5 18.90 Pass 2 8.8 9.2 0.5 18.50 Pass 3 9.5 9.5 0.6 19.60
GRACI WILLIAMS	1473 KY	Judge 1 2 Diff Total Pass 1 9.0 9.4 0.5 18.90 Pass 2 8.7 8.9 0.6 18.20 Pass 3 9.5 9.6 0.8 19.90

9 56.90

AMELIA	1479	Judge Pass 1		Total 19.00
BLANSETT	ОК	Pass 2 Pass 3	 	

2016 AAU JUNIOR OLYMPIC GAMES Flight Scores

Page 114 of 273

DM Intermediate Girls 11 - 12 Year Olds Flight 1 Of 2

		-
	Comp #	
Name	Team	S C O R E S
1 57.	.80	
MADISON COURTNEY	1489 TX	Judge12DiffTotalPass 19.49.40.519.30Pass 29.29.30.619.10Pass 39.39.40.719.40
CALLIE LANGERMAN	1493 OK	Judge12DiffTotalPass 19.39.40.719.40Pass 29.49.20.719.30Pass 39.39.10.719.10
2 56.	.90	
MAKENZIE FISCHER	1490 IA	Judge12DiffTotalPass 19.69.50.519.60Pass 29.49.50.719.60Pass 38.58.50.717.70
3 56.	.30	
MADISON ZWIBEL	1491 FL	Judge12DiffTotalPass19.49.20.719.30Pass29.39.30.819.40Pass38.68.50.517.60
4 56.	.20	
BRIELLE MCDUFFEY	1492 OK	Judge12DiffTotalPass19.49.20.519.10Pass28.58.50.617.60Pass39.59.30.719.50
5 55.	.20	
MIKENNA CHAMBLISS	1494 TX	Judge12DiffTotalPass 19.59.50.819.80Pass 28.58.30.717.50Pass 38.78.70.517.90

2016 AAU JUNIOR OLYMPIC GAMES Flight Scores

Page 115 of 273

DM Intermediate Girls 11 - 12 Year Olds Flight 2 Of 2

	Comp #	
Name	Team	S C O R E S
1 59.	00	
SAMANTHA BANKHEAD	1510 TX	Judge12DiffTotalPass 19.59.70.519.70Pass 29.49.50.619.50Pass 39.59.50.819.80
2 58.	50	
SADIE LANDO	N 1505 KY	Judge12DiffTotalPass 19.69.40.719.70Pass 29.49.40.719.50Pass 39.49.10.819.30
3 58.	40	
KIERA BLANKENSHII	1509 P OK	Judge12DiffTotalPass19.49.60.519.50Pass29.29.30.619.10Pass39.59.60.719.80
JAYDEN KOSSEL	1506 ОН	Judge12DiffTotalPass 19.59.30.719.50Pass 29.39.50.619.40Pass 39.49.40.719.50
4 58.	20	
KRYSTIAN ROBINSON	1507 OK	Judge12DiffTotalPass 19.49.30.519.20Pass 29.39.30.619.20Pass 39.59.60.719.80
5 58.	10	
AUTUMN MCDANIEL	1508 OK	Judge12DiffTotalPass 19.29.00.518.70Pass 29.49.40.619.40Pass 39.69.70.720.00

2016 AAU JUNIOR OLYMPIC GAMES Flight Scores

Page 116 of 273

DM Intermediate Girls 13 - 14 Year Olds Flight 1 Of 1

Name	Comp # Team	SCORES
1 57.6	60	
LAUREN HACKWORTH	1523 OK	Judge12DiffTotalPass 19.39.20.519.00Pass 29.49.30.619.30Pass 39.49.20.719.30
2 57.2	20	
RILEY SCOTT	1522 OK	Judge 1 2 Diff Total Pass 1 9.1 9.0 0.5 18.60 Pass 2 9.2 9.3 0.6 19.10 Pass 3 9.4 9.4 0.7 19.50
3 56.6	50	
SAMANTHA CARREL	1524 OK	Judge12DiffTotalPass 19.49.20.519.10Pass 29.19.00.618.70Pass 39.28.90.718.80
4 55.7	'0	
DANA WOOD	1521 OK	Judge 1 2 Diff Total Pass 1 9.3 9.0 0.7 19.00 Pass 2 9.1 9.1 0.6 18.80 Pass 3 8.7 8.7 0.5 17.90

2016 AAU JUNIOR OLYMPIC GAMES Flight Scores

Page 117 of 273

DM Intermediate Girls 15 Year Olds And Over Flight 1 Of 1

	Comp #	
Name	Team	S C O R E S
1 58.4	10	
XIONG-NI EUWINS	1536 OK	Judge 1 2 Diff Total Pass 1 9.5 9.4 0.7 19.60 Pass 2 9.6 9.4 0.8 19.80 Pass 3 9.2 9.2 0.6 19.00
2 58.1	0	
HALEY DEAL	1539 OH	Judge12DiffTotalPass 19.69.50.819.90Pass 29.09.00.618.60Pass 39.59.40.719.60
3 57.8	80	
DAIJAH SAUNDERS	1535 MI	Judge12DiffTotalPass 19.59.40.619.50Pass 29.29.20.619.00Pass 39.49.30.619.30
4 47.0	0	
KATLYN WOOTEN	1538 OH	Judge 1 2 Diff Total Pass 1 9.4 9.2 0.6 19.20 Pass 2 4.3 4.1 0.5 8.90 Pass 3 9.1 9.0 0.8 18.90
<u>THE FOLLOWING</u>	ARE SCRATCHES	
0.0	0	
ANGELA M SALVATORE	1537 NY	* * * * * SCRATCHED * * * * *

2016 AAU JUNIOR OLYMPIC GAMES

Page 118 of 273

Flight ScoresPdDM Intermediate Boys 8 Year Olds And Under Flight 1 Of 1

Name	Comp # Team	S C O R E S
1	51.90	
HUNTER REYMAN	1550 OK	Judge12DiffTotalPass 19.29.10.819.10Pass 28.58.60.517.60Pass 37.27.40.615.20

2016 AAU JUNIOR OLYMPIC GAMES

Page 119 of 273

Flight Scores DM Intermediate Boys 9 - 10 Year Olds Flight 1 Of 1

Name	Comp # Team	S C O R E S
1 59	9.80	
IAN MONTGOM	1562 ERY KY	Judge12DiffTotalPass 19.59.70.719.90Pass 29.59.30.819.60Pass 39.89.80.720.30
2 5:	5.40	
LANE D RODENBUR	1561 GH IA	Judge12DiffTotalPass 18.58.70.517.70Pass 28.99.00.718.60Pass 39.39.20.619.10
3 3	8.30	
DAWSON MCDANIEL	1563 OK	Judge12DiffTotalPass 10.10.10.00.20Pass 29.29.20.518.90Pass 39.39.20.719.20

2016 AAU JUNIOR OLYMPIC GAMES Flight Scores

Page 120 of 273

DM Intermediate Boys 11 - 12 Year Olds Flight 1 Of 1


Name		Comp # Team	S C O R E S
1	58. 2	10	
LEIGH' SNYDE		1574 KY	Judge12DiffTotalPass 19.49.40.519.30Pass 29.59.40.819.70Pass 39.49.10.619.10

2016 AAU JUNIOR OLYMPIC GAMES

Flight Scores

Page 121 of 273

DM Intermediate Boys 13 - 14 Year Olds Flight 1 Of 1



2016 AAU JUNIOR OLYMPIC GAMES Flight Scores

Page 122 of 273

DM Intermediate Boys 15 Year Olds And Over Flight 1 Of 1

Name	Comp # Team	S C O R	ES
1	58.00		
JAMES GRESHA	1596 M MI	Judge 1 2 Pass 1 9.6 9.6 Pass 2 9.4 9.5 Pass 3 9.0 9.1	Diff Total 0.5 19.70 0.6 19.50 0.7 18.80

2016 AAU JUNIOR OLYMPIC GAMES Flight Scores

Page 123 of 273

DM Sub Advance Girls 9 - 10 Year Olds Flight 1 Of 1

	Comp #	8
Name	Team	S C O R E S
1 60.20	0	
JOCELYN R WHITNEY	1611 OK	Judge12DiffTotalPass 19.39.41.219.90Pass 29.49.41.620.40Pass 39.39.41.219.90
2 60.1	0	
ARIASIA BOYD	1607 TN	Judge12DiffTotalPass 19.59.61.220.30Pass 29.69.60.719.90Pass 39.39.31.319.90
3 59.70	0	
CASSIDY FOLK	1612 ОН	Judge12DiffTotalPass 19.49.31.119.80Pass 29.39.61.220.10Pass 39.69.50.719.80
4 59.40	0	
KEIHANA PALMARES	1608 TX	Judge12DiffTotalPass 19.29.11.319.60Pass 29.59.71.220.40Pass 39.49.30.719.40
5 59.20	0	
HANA J GOWER	1610 OK	Judge 1 2 Diff Total Pass 1 9.4 9.3 1.3 20.00 Pass 2 9.3 9.3 1.3 19.90 Pass 3 9.0 9.2 1.1 19.30
6 58.80	0	
GRACE BURGESS	1609 KY	Judge12DiffTotalPass 19.39.21.219.70Pass 29.39.21.319.80Pass 39.29.20.919.30
THE FOLLOWING A	ARE SCRATCHES	
0.0	0	
TALIA LEE	1613 OZ	* * * * * SCRATCHED * * * * *

2016 AAU JUNIOR OLYMPIC GAMES Flight Scores

Page 124 of 273

DM Sub Advance Girls 11 - 12 Year Olds Flight 1 Of 1

	Comp #	
Name	Team	S C O R E S
1 60.	80	
RILEY RICHARDSON	1628 KY	Judge12DiffTotalPass 19.49.51.220.10Pass 29.69.60.920.10Pass 39.69.71.320.60
NEVAEH L RO	SS 1630 FL	Judge12DiffTotalPass 19.39.41.219.90Pass 29.79.71.320.70Pass 39.59.51.220.20
2 59.	60	
EMMA TATE	1624 TN	Judge12DiffTotalPass 19.79.71.220.60Pass 29.19.11.219.40Pass 39.29.11.319.60
ALLI BORDWINE	1627 OK	Judge12DiffTotalPass 19.69.31.320.20Pass 29.29.21.219.60Pass 39.69.50.719.80
3 59.	30	
CAITLYN BOWMAN	1629 KY	Judge12DiffTotalPass 19.19.21.219.50Pass 29.59.31.320.10Pass 39.69.50.619.70
4 58.	70	
LEXI E HOLMAN	1626 OK	Judge12DiffTotalPass 18.98.91.219.00Pass 29.49.51.320.20Pass 39.29.21.119.50
5 57.	50	
CAITLYN LOONEY	1625 ОК	Judge12DiffTotalPass 18.99.10.918.90Pass 29.39.41.219.90Pass 39.08.90.818.70
<i>6</i> 40.	10	
LAURA K ROLLINS	1631 FL	Judge12DiffTotalPass 19.29.21.219.60Pass 29.59.51.320.30Pass 30.10.10.00.20

2016 AAU JUNIOR OLYMPIC GAMES Flight Scores

Page 125 of 273

DM Sub Advance Girls 13 - 14 Year Olds Flight 1 Of 2

		8
Name	Comp # Team	SCORES
		SCORES
1 60	.90	
EMILY	1644	Judge 1 2 Diff Total
IDLEMAN	OK	Pass 1 9.3 9.3 1.3 19.90 Pass 2 9.6 9.7 1.2 20.50 Pass 3 9.7 9.5 1.3 20.50
• • • • • • •		
2 60	.00	
LILIE J	1647	Judge 1 2 Diff Total Pass 1 9.3 9.1 1.6 20.00
CALLOW	IA	Pass 2 9.6 9.5 1.2 20.30 Pass 3 9.4 9.4 0.9 19.70
2 = 0	0.0	
3 59	.80	
LEANNE	1643	Judge 1 2 Diff Total Pass 1 9.4 9.5 1.2 20.10
HAGGERTY	FL	Pass 2 9.2 9.1 1.6 19.90 Pass 3 9.7 9.6 0.5 19.80
4 50	40	
4 59	.40	
MOLLEE	1641	Judge 1 2 Diff Total Pass 1 8.9 8.8 1.2 18.90
MCCLARY	OK	Pass 2 9.6 9.6 0.9 20.10 Pass 3 9.5 9.6 1.3 20.40
5 59	.30	
ALLISON	1642	Judge 1 2 Diff Total
YOUNG	OH	Pass 1 9.2 9.2 1.0 19.40 Pass 2 9.5 9.6 0.7 19.80 Pass 3 9.7 9.7 0.7 20.10
<i>6</i> 58	.90	
HAILEY	1646	Judge 1 2 Diff Total
TURNER	IA	Pass 1 9.5 9.6 0.5 19.60 Pass 2 9.3 9.3 0.7 19.30 Pass 3 9.4 9.4 1.2 20.00
7 57	.20	
KESLEY J	1645	Judge 1 2 Diff Total Pass 1 8.7 8.6 1.3 18.60
CARMAN	OK	Pass 2 8.9 9.1 1.2 19.20 Pass 3 9.4 9.3 0.7 19.40

2016 AAU JUNIOR OLYMPIC GAMES Flight Scores

Page 126 of 273

DM Sub Advance Girls 13 - 14 Year Olds Flight 2 Of 2

		5
	Comp #	
Name	Team	S C O R E S
1 61	.40	
ABIGAIL LAI	DEN 1660 OK	Judge12DiffTotalPass 19.69.71.220.50Pass 29.49.51.220.10Pass 39.59.71.620.80
2 60	.90	
KATHERINE EPPERSON	G 1659 KY	Judge12DiffTotalPass 19.69.60.719.90Pass 29.79.71.320.70Pass 39.89.80.720.30
3 60	.40	
NATALEE CRESWELL	1661 OK	Judge12DiffTotalPass 19.49.41.220.00Pass 29.99.90.720.50Pass 39.49.21.319.90
4 60	.00	
MARY ABRA	MS 1658 OH	Judge12DiffTotalPass19.69.51.220.30Pass29.79.70.720.10Pass39.29.80.619.60
5 59	.20	
RAILEY BLANKENSH	1662 IP ОК	Judge12DiffTotalPass 19.19.01.319.40Pass 29.49.21.520.10Pass 39.59.50.719.70
6 58	.70	
JULIA R PARCHER	1663 IA	Judge12DiffTotalPass 19.29.21.219.60Pass 28.98.81.619.30Pass 39.49.50.919.80

2016 AAU JUNIOR OLYMPIC GAMES Flight Scores

Page 127 of 273

DM Sub Advance Girls 15 - 16 Year Olds Flight 1 Of 1

Name	Comp # Team	S C O R E S
1 61.2		
HAILEY HACKER	1683 ОН	Judge12DiffTotalPass 19.69.51.320.40Pass 29.79.70.920.30Pass 39.69.61.320.50
2 61.1	0	
MADISON MORAN	1676 OK	Judge12DiffTotalPass 19.39.51.220.00Pass 29.69.61.620.80Pass 39.79.70.920.30
3 61.0	0	
AMANDA BACK	1680 KY	Judge12DiffTotalPass 19.69.51.320.40Pass 29.69.61.320.50Pass 39.79.70.720.10
4 60.2	0	
TIFFANY ABERNATHY	1678 TX	Judge12DiffTotalPass19.49.11.219.70Pass29.69.51.320.40Pass39.79.60.820.10
5 59.7	0	
ALANA PITTMAN	1674 ОК	Judge12DiffTotalPass 19.59.41.220.10Pass 29.69.51.320.40Pass 39.49.30.519.20
6 59.5	0	
AMBER KUCK	1682 ОН	Judge12DiffTotalPass 19.59.50.619.60Pass 29.59.41.220.10Pass 39.39.21.319.80
7 59.1	0	
MADISON L MULLINS	1675 ОК	Judge 1 2 Diff Total Pass 1 9.2 9.4 1.2 19.80 Pass 2 9.2 9.2 1.2 19.60 Pass 3 9.5 9.5 0.7 19.70
8 580	0	

8 58.90

2016 AAU JUNIOR OLYMPIC GAMES

Flight Scores

Page 128 of 273

DM Sub Advance Girls 15 - 16 Year Olds Flight 1 Of 1


	Comp #	
Name	Team	SCORES
SKYLAR	1679	Judge 1 2 Diff Total Pass 1 9.1 8.9 0.9 18.90
STRUNK	KY	Pass 2 9.4 9.3 1.3 20.00 Pass 3 9.4 9.3 1.3 20.00
9 57	7.80	
TAYLOR KI	NG 1681	Judge 1 2 Diff Total
	MI	Pass 1 9.2 9.2 0.7 19.10 Pass 2 8.7 8.8 1.1 18.60 Pass 3 9.5 9.4 1.2 20.10
10 31	1.40	

LOREN	1677	Judge Pass 1		Total 20.20
DELAROSA	TX	Pass 2 Pass 3	 	 0.20 11.00

2016 AAU JUNIOR OLYMPIC GAMES Flight Scores

Page 129 of 273

DM Sub Advance Girls 17 Year Olds And Over Flight 1 Of 1



2016 AAU JUNIOR OLYMPIC GAMES Flight Scores

Page 130 of 273

DM Sub Advance Boys 9 - 10 Year Olds Flight 1 Of 1

Name		Comp # Team	SCORES	
1 5	7.00)		
TYSON LOC	ONEY	1705 OK	Judge 1 2 Diff Tota: Pass 1 9.2 9.2 1.3 19.70 Pass 2 8.7 8.8 0.7 18.20 Pass 3 8.9 8.9 1.3 19.10	
THE FOLLOW	ING AI	<u>RE SCRATCHE</u>	<u>ES</u>	
	0.00)		
KIP KIEBLE	ES	1706 CE	* * * * * SCRATCHED * * * *	* *

2016 AAU JUNIOR OLYMPIC GAMES Flight Scores

Page 131 of 273

DM Sub Advance Boys 11 - 12 Year Olds Flight 1 Of 1

Comp #						
Team S C O R E S						
0						
1719 CE	Judge 1 2 Diff Total Pass 1 9.5 9.6 0.7 19.80 Pass 2 9.3 9.3 1.0 19.60 Pass 3 9.6 9.7 1.3 20.60					
0						
1718 OK	Judge 1 2 Diff Total Pass 1 9.3 9.3 1.3 19.90 Pass 2 9.5 9.4 0.7 19.60 Pass 3 9.5 9.3 1.3 20.10					
0						
1720 TX	Judge 1 2 Diff Total Pass 1 9.1 9.0 1.6 19.70 Pass 2 9.3 9.4 1.2 19.90 Pass 3 8.7 8.5 0.8 18.00					
ARE SCRATCHES						
0						
1717 KY	* * * * * SCRATCHED * * * * *					
	Теат 0 1719 СЕ 0 1718 ОК 0 1720 ТХ АRE SCRATCHES 0 1717	Team S C O R E S 0 1719 Judge 1 2 Diff Total Pass 1 9.5 9.6 0.7 19.80 CE Pass 2 9.3 9.0 19.60 0 Pass 3 9.6 9.7 1.3 20.60 0 IT18 Judge 1 2 Diff Total OK Pass 1 9.3 9.3 1.0 19.60 OK Pass 1 9.3 9.3 1.9 19.60 Pass 2 9.5 9.4 0.7 19.60 Pass 3 9.5 9.3 1.3 19.90 OK Pass 1 9.1 9.0 1.6 19.70 TX Pass 1 9.1 9.0 1.6 19.70 Pass 2 9.3 9.4 1.2 19.90 TX Pass 3 8.7 8.5 0.8 18.00 ARE SCRATCHES Ital Ital Ital Ital <td< td=""></td<>				

2016 AAU JUNIOR OLYMPIC GAMES

Page 132 of 273

Flight Scores

DM Sub Advance Boys 13 - 14 Year Olds Flight 1 Of 1


	Comp #	
Name	Team	S C O R E S
1 6	0.80	
CAEDMON MEISENHEI	1733 MER CE	Judge12DiffTotalPass 19.59.50.619.60Pass 29.79.81.220.70Pass 39.69.71.220.50
2 6	0.20	
CAMERON MERKER	1732 CE	Judge12DiffTotalPass 19.49.41.320.10Pass 29.59.61.220.30Pass 39.59.40.919.80
3 59	9.10	
ELIJAH BREWER	1731 OK	Judge12DiffTotalPass 19.39.51.220.00Pass 29.49.41.220.00Pass 38.99.01.219.10

2016 AAU JUNIOR OLYMPIC GAMES

Flight Scores

Page 133 of 273

DM Sub Advance Boys 15 - 16 Year Olds Flight 1 Of 1



2016 AAU JUNIOR OLYMPIC GAMES Flight Scores

Page 134 of 273

DM Advanced Girls 9 - 10 Year Olds Flight 1 Of 1

	Comp #	
Name	Team	S C O R E S
1 62.5	0	
MORGAN VANDYEK	1755 CE	Judge1234DiffTotalPass 19.39.19.12.721.10Pass 29.69.59.59.42.121.10Pass 39.09.19.09.12.220.30
2 60.5	0	
GENNA CRAFTS	5 1757 TX	Judge1234DiffTotalPass 19.38.98.79.02.220.10Pass 29.49.29.29.21.720.10Pass 39.49.49.29.31.620.30
3 58.5	0	
EMERSYN MACISAAC	1756 CE	Judge1234DiffTotalPass 19.29.39.29.31.319.80Pass 28.78.58.68.71.418.70Pass 39.59.49.49.41.220.00

2016 AAU JUNIOR OLYMPIC GAMES Flight Scores

Page 135 of 273

DM Advanced Girls 11 - 12 Year Olds Flight 1 Of 1

		6
Name	Comp # Team	SCORES
1 63.40		
DELIAH FOLK	1771 OH	Judge 1 2 3 4 Diff Total Pass 1 9.6 9.5 9.5 9.5 3.0 22.00 Pass 2 9.5 9.4 9.6 9.4 2.7 21.60 Pass 3 9.1 9.1 9.2 9.1 1.6 19.80
2 62.70		
SANIYAH ODEN	1769 TN	Judge1234DiffTotalPass19.69.79.69.71.620.90Pass29.59.59.51.620.60Pass39.29.39.29.42.721.20
3 62.30)	
NOELANI K MATTSON	1772 IA	Judge1234DiffTotalPass 19.49.19.39.22.220.70Pass 29.39.19.29.22.120.50Pass 39.69.49.59.52.121.10
4 61.50		
MACKENZIE MARTINEZ	1773 OZ	Judge1234DiffTotalPass19.59.39.49.32.220.90Pass29.19.19.09.02.120.20Pass39.49.29.39.41.720.40
5 60.80)	
KASSIDY NAFZIGER	1770 OH	Judge 1 2 3 4 Diff Total Pass 1 9.5 9.6 9.6 9.6 1.2 20.40 Pass 2 9.4 9.7 9.6 9.6 1.2 20.40 Pass 3 9.2 9.2 9.1 9.2 1.6 20.00
6 60.10		
BRANDI MOLINA	1775 TX	Judge1234DiffTotalPass 19.49.49.49.41.320.10Pass 29.39.39.31.620.20Pass 38.99.19.19.21.619.80
7 59.30)	
AUDREY GOOD	1774 OK	Judge1234DiffTotalPass 19.29.09.09.11.619.70Pass 29.39.29.29.21.219.60Pass 39.29.29.31.620.00
8 /1 00	•	

8 41.00

2016 AAU JUNIOR OLYMPIC GAMES

Flight Scores

Page 136 of 273

DM Advanced Girls 11 - 12 Year Olds Flight 1 Of 1

	Comp #							
Name	Team			SC (O R I	ΕS		
KENDALL BURGESS	1768 KY	Judge Pass 1 Pass 2 Pass 3	1 9.5 0.1 9.4	9.3 0.1	3 9.6 0.1 9.5	9.5 0.1	Diff 1.3 0.0 1.6	Total 20.30 0.20 20.50

2016 AAU JUNIOR OLYMPIC GAMES Flight Scores

Page 137 of 273

DM Advanced Girls 13 - 14 Year Olds Flight 1 Of 1

Name	Comp # Team	SCORES
		5 C O K E S
1 64.4	40	
KATELYNN	1789	Judge 1 2 3 4 Diff Total Pass 1 9.6 9.6 9.4 9.5 2.7 21.80
BARNETT	TX	Pass 29.59.29.39.33.321.90Pass 39.89.69.79.71.320.70
2 63.2	20	
AMBER	1786	Judge 1 2 3 4 Diff Total Pass 1 9.4 9.0 9.2 9.2 2.7 21.10
RUSSELL	ОН	Pass 1 9.4 9.0 9.2 9.2 2.7 21.10 Pass 2 9.4 9.1 9.3 9.1 2.9 21.30 Pass 3 9.6 9.6 9.6 9.6 1.6 20.80
3 62.9	90	
KATIE GEIER	1787	Judge 1 2 3 4 Diff Total
	ОН	Pass 1 9.5 9.5 9.4 1.8 20.80 Pass 2 9.3 9.4 9.3 9.4 2.7 21.40 Pass 3 9.8 9.7 9.7 1.2 20.70
4 62.8	80	
NAKIYA	1788	Judge 1 2 3 4 Diff Total Pass 1 9.3 9.1 9.2 2.2 20.70
MOSTELLA	TN	Pass 2 9.3 9.3 9.3 9.4 1.8 20.40 Pass 3 9.3 9.6 9.4 9.4 2.9 21.70
5 61.2	10	
ALEXA WESLE	Y 1790	Judge 1 2 3 4 Diff Total Pass 1 9.4 9.5 9.5 9.4 1.6 20.50
	KY	Pass 2 9.4 9.3 9.2 1.7 20.40 Pass 3 9.4 9.5 9.5 9.4 1.3 20.20
6 61.	00	
CHLOE	1791	Judge 1 2 3 4 Diff Total
RICHARDSON	KY	Pass 19.69.39.29.51.320.10Pass 29.49.29.39.11.720.20Pass 39.79.69.59.41.620.70
7 60.0	60	
AMBER J	1792	Judge 1 2 3 4 Diff Total Pass 1 9.5 9.5 9.5 9.5 1.3 20.30
PRUITT	OK	Pass 2 9.1 9.0 9.2 9.3 1.3 19.60 Pass 3 9.5 9.5 9.4 9.5 1.7 20.70

2016 AAU JUNIOR OLYMPIC GAMES Flight Scores

Page 138 of 273

DM Advanced Girls 15 - 16 Year Olds Flight 1 Of 1

Name	Comp # Team			S C	OR	E S		
1 6	54.90							
KATIE LAMBERT	1803 OH	Judge Pass 1 Pass 2 Pass 3	1 9.7 9.5 9.6	2 9.7 9.5 9.6	3 9.7 9.5 9.7	4 Diff 9.7 3.3 9.6 2.7 9.6 1.3	Total 22.70 21.70 20.50	
2 5	58.40							
GABRIELL HALL-PRIC		Judge Pass 1 Pass 2 Pass 3	1 9.1 8.9 9.4	2 9.3 8.9 9.2	3 9.1 9.0 9.4	4 Diff 9.0 1.2 9.0 1.2 9.3 1.2	Total 19.40 19.10 19.90	

2016 AAU JUNIOR OLYMPIC GAMES Flight Scores

Page 139 of 273

DM Advanced Girls 17 Year Olds And Over Flight 1 Of 1

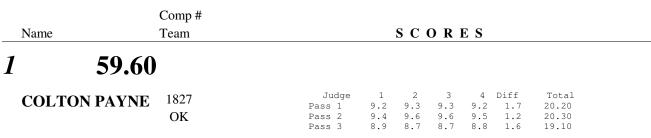
Name	Comp # Team		SC	ORES	
1 6	4.60				
ABBY GRO	MEK 1815 OH	Pass 2	1 2 9.7 9.6 9.7 9.5 9.6 9.6	3 4 Diff 9.5 9.5 2.7 9.5 9.5 2.9 9.6 9.6 1.7	Total 21.80 21.90 20.90
2 6	3.10				
EMILY WH	ELAN 1816 OZ	Pass 2	1 2 9.5 9.6 9.8 9.7 9.4 9.4	3 4 Diff 9.6 9.5 2.2 9.6 9.6 2.1 9.5 9.4 1.6	Total 21.30 21.40 20.40

2016 AAU JUNIOR OLYMPIC GAMES

Page 140 of 273

Flight Scores

DM Advanced Boys 11 - 12 Year Olds Flight 1 Of 1



2016 AAU JUNIOR OLYMPIC GAMES Flight Scores

Page 141 of 273

DM Advanced Boys 13 - 14 Year Olds Flight 1 Of 1

Name	Comp # Team	SCORES
1 64.4	0	
MARQUISE KINLEY	1838 KY	Judge1234DiffTotalPass 19.39.49.49.42.721.50Pass 29.69.69.49.53.122.20Pass 39.79.79.51.320.70
2 61.7	'0	
KADEN HAYES	1839 OK	Judge1234DiffTotalPass 19.29.29.19.12.721.00Pass 29.49.49.39.11.720.40Pass 39.09.19.19.02.220.30
3 59.9	0	
GARRETT WHITMORE	1840 IA	Judge1234DiffTotalPass 19.59.59.41.320.30Pass 28.99.29.29.11.619.90Pass 38.68.78.98.82.219.70

Name

2016 AAU JUNIOR OLYMPIC GAMES

Flight Scores

Page 142 of 273

DM Advanced Boys 15 - 16 Year Olds Flight 1 Of 1

Comp # Team

SCORES

THE FOLLOWING ARE SCRATCHES

0.00

DEDDRICK 1851 WIGGINS MI

2016 AAU JUNIOR OLYMPIC GAMES

Page 143 of 273

Flight Scores

DM Advanced Boys 17 Year Olds And Over Flight 1 Of 1

Name		Comp # Team			S C	O R	ΕS			
1	59.8	6								
JON T	RAVIS	1862 OK	Judge Pass 1 Pass 2 Pass 3	1 9.4 9.5 8.5	2 9.6 9.8 8.8	3 9.6 9.8 8.6	4 9.5 9.7 8.5	Diff 1.3 1.6 1.2	Total 20.40 21.10 18.30	

2016 AAU JUNIOR OLYMPIC GAMES

Page 144 of 273

Flight Scores

DM Elite Girls All Ages Flight 1 Of 1

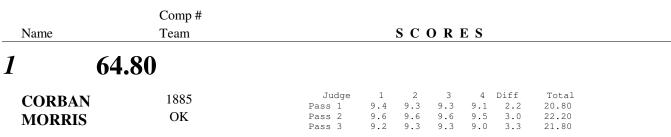
Name	Comp # Team	SCORES	
1 6	5.40		
MARY JO MCGRATH	1874 FL	Judge1234DiffTotalPass 19.29.19.29.33.421.80Pass 29.49.49.29.23.622.20Pass 39.39.39.29.02.921.40	
2 5	51.50		
BROOKE BEINHART	1873 IA	Judge1234DiffTotalPass 19.69.59.69.53.322.40Pass 29.59.49.49.32.921.70Pass 32.72.72.82.72.07.40	

2016 AAU JUNIOR OLYMPIC GAMES

Page 145 of 273

Flight Scores

DM Elite Boys All Ages Flight 1 Of 1



2016 AAU JUNIOR OLYMPIC GAMES Flight Scores

Page 146 of 273

TRAMP Beginner Girls 4 Year Olds And Under Flight 1 Of 1

Name	Comp # Team	SCORES
1 16.7	'0	
PASILEY JANE WITT	1896 TX	Judge 1 2 Diff Total Pass 1 8.3 8.3 0.1 16.70
2 7.2	20	
KINLEE ROUNSAVILLE	1897 OK	Judge 1 2 Diff Total Pass 1 3.7 3.4 0.1 7.20
THE FOLLOWING	ARE SCRATCHES	
0.0	0	
JORDAN BURTON	1898 MI	* * * * * SCRATCHED * * * * *

2016 AAU JUNIOR OLYMPIC GAMES Flight Scores

Page 147 of 273

TRAMP Beginner Girls 5 Year Olds Flight 1 Of 1

	Comp #	
Name	Team	SCORES
1 15.9	0	
IZZI LINDSAY	1913 ОК	Judge 1 2 Diff Total Pass 1 8.1 7.7 0.1 15.90
2 15.7	0	
JORDYN CLARI	К 1914 ОК	Judge 1 2 Diff Total Pass 1 7.8 7.8 0.1 15.70
3 15.5	0	
KYMREE PRINCE	1911 OK	Judge 1 2 Diff Total Pass 1 7.8 7.6 0.1 15.50
4 15.3	0	
DELAINEY M BAILEY	1915 ОК	Judge 1 2 Diff Total Pass 1 7.8 7.4 0.1 15.30
5 14.4	0	
ELLYSON FOGLE	1909 TN	Judge 1 2 Diff Total Pass 1 7.3 7.0 0.1 14.40
6 14.2	0	
HEATHER WAGNER	1910 OK	Judge 1 2 Diff Total Pass 1 7.3 6.8 0.1 14.20
7 13.2	0	
HAYDEN MAYFIELD	1912 OK	Judge 1 2 Diff Total Pass 1 6.5 6.6 0.1 13.20
8 5.6	0	
OKTOBER MAYBIN	1916 TX	Judge 1 2 Diff Total Pass 1 3.0 2.5 0.1 5.60

2016 AAU JUNIOR OLYMPIC GAMES

Page 148 of 273

Flight Scores TRAMP Beginner Girls 6 Year Olds Flight 1 Of 1

Name	Comp # Team 14.50	S C O R E S
ZORIAN WALKER	1927 TX	Judge 1 2 Diff Total Pass 1 7.3 7.1 0.1 14.50
2	14.00	
LILLY J GENTRY	1929 ОК	Judge 1 2 Diff Total Pass 1 7.1 6.8 0.1 14.00
<u>THE FOLLOV</u>	VING ARE SCRATCH	ES
	0.00	
WHITLEY BOTTOMS		* * * * * SCRATCHED * * * * *

2016 AAU JUNIOR OLYMPIC GAMES Flight Scores

Page 149 of 273

TRAMP Beginner Girls 7 Year Olds Flight 1 Of 1

	Comp #	
Name	Team	S C O R E S
1 16.9	0	
AUTUMN SERTTERH	1944 IA	Judge 1 2 Diff Total Pass 1 8.4 8.4 0.1 16.90
2 16.6	0	
CHLOE HOWSE	1942 TX	Judge 1 2 Diff Total Pass 1 8.3 8.2 0.1 16.60
3 15.50	0	
KYNDALL KRAUSE	1941 TX	Judge 1 2 Diff Total Pass 1 7.5 7.9 0.1 15.50
4 14.7	0	
BETH LINDSAY	1947 OK	Judge 1 2 Diff Total Pass 1 7.4 7.2 0.1 14.70
5 14.3	0	
ALIVIA MAYBIN	1940 TX	Judge 1 2 Diff Total Pass 1 7.0 7.2 0.1 14.30
6 12.0	0	
KENNA KIRKPATRICK	1945 IA	Judge 1 2 Diff Total Pass 1 6.1 5.8 0.1 12.00
7 2.80	0	
KAILEI JOHNSON	1946 MI	Judge 1 2 Diff Total Pass 1 1.3 1.4 0.1 2.80
THE FOLLOWING A	ARE SCRATCHES	<u> </u>
0.0	0	

2016 AAU JUNIOR OLYMPIC GAMES

July 29, 2016 6:27 pm

Flight Scores

Page 150 of 273

TRAMP Beginner Girls 7 Year Olds Flight 1 Of 1

	Comp #	
Name	Team	SCORES
KAYDENCE	1943	* * * * * SCRATCHED * * * * *
CARNLINE	TX	

2016 AAU JUNIOR OLYMPIC GAMES

Page 151 of 273

Flight Scores

TRAMP Beginner Girls 8 Year Olds Flight 1 Of 1

Name	Comp # Team	SCORES
1 16.1	10	
ELYCE THOMPSON	1959 OK	Judge 1 2 Diff Total Pass 1 7.9 8.1 0.1 16.10
ABBY MOORE	1963 TX	Judge 1 2 Diff Total Pass 1 8.0 8.0 0.1 16.10
2 15.4	10	
ODESSA M RODENBURGH	1958 IA	Judge 1 2 Diff Total Pass 1 7.7 7.6 0.1 15.40
3 13.4	10	
ASHLIN M MILES	1960 OK	Judge 1 2 Diff Total Pass 1 6.9 6.5 0.0 13.40
4 10.7	70	
AUBREY SMITH	H 1962 TX	Judge 1 2 Diff Total Pass 1 5.3 5.3 0.1 10.70
5 8.8	80	
CHLOE R ALLISON	1961 OK	Judge 1 2 Diff Total Pass 1 4.5 4.3 0.0 8.80

2016 AAU JUNIOR OLYMPIC GAMES Flight Scores

Page 152 of 273

TRAMP Beginner Girls 9 Year Olds Flight 1 Of 1

Name	Comp # Team	S C O R E S
1 13.3	0	
MAELYNN BAILEY	1977 TX	Judge 1 2 Diff Total Pass 1 6.6 6.6 0.1 13.30
2 9.0	0	
KAYLA F GIBSON	1975 MI	Judge 1 2 Diff Total Pass 1 4.4 4.5 0.1 9.00
3 7.9	0	
GIANNA HOOD	1974 MI	Judge 1 2 Diff Total Pass 1 3.8 4.0 0.1 7.90
THE FOLLOWING	ARE SCRATCHES	
0.0	0	
AMYAH DAYS	1976 MI	* * * * * SCRATCHED * * * * *

2016 AAU JUNIOR OLYMPIC GAMES Flight Scores

Page 153 of 273

TRAMP Beginner Girls 10 Year Olds Flight 1 Of 1

Name	Comp # Team	S C O R E S
1 1	6.70	
ELIZABETH LILLY	I 1992 TX	Judge 1 2 Diff Total Pass 1 8.2 8.4 0.1 16.70
2 1	6.40	
SHAYLA TO	DEE 1991 TX	Judge 1 2 Diff Total Pass 1 8.3 8.0 0.1 16.40
3 1	5.80	
ARLENA ENGLAND	1988 OK	Judge 1 2 Diff Total Pass 1 8.2 7.5 0.1 15.80
4 1.	5.60	
ASHLEE JOHNSON	1993 TX	Judge 1 2 Diff Total Pass 1 7.5 8.0 0.1 15.60
5 1.	5.30	
KELSI ULLO	OM 1990 OH	Judge 1 2 Diff Total Pass 1 7.6 7.6 0.1 15.30
6 1	4.70	
ALYSSA L BUTLER	1989 OK	Judge 1 2 Diff Total Pass 1 7.4 7.2 0.1 14.70

2016 AAU JUNIOR OLYMPIC GAMES Flight Scores

Page 154 of 273

TRAMP Beginner Girls 11 Year Olds And Over Flight 1 Of 1

Name	Comp # Team	SCORES
1 16.6	0	
HALEI PRUITT	2004 OK	Judge 1 2 Diff Total Pass 1 8.3 8.2 0.1 16.60
2 15.9	0	
CLARE GALLOWAY	2007 OK	Judge 1 2 Diff Total Pass 1 8.0 7.8 0.1 15.90
3 14.6	0	
TRINITY LUTHER	2006 OK	Judge 1 2 Diff Total Pass 1 7.0 7.5 0.1 14.60
4 13.0	0	
KAYLI A COKE	R 2005 OK	Judge 1 2 Diff Total Pass 1 6.6 6.3 0.1 13.00
5 8.7	0	
TAIA JOHNSON	2008 MI	Judge 1 2 Diff Total Pass 1 4.2 4.4 0.1 8.70

2016 AAU JUNIOR OLYMPIC GAMES

Page 155 of 273

Flight Scores

TRAMP Beginner Boys 5 - 6 Year Olds Flight 1 Of 1

Name		Comp # Team		S C O	ORES		
1	15.70						
OWEN MONTGO	MERY	2020 KY	Judge Pass 1	1 8.0	2 Diff 7.6 0.1	Total 15.70	
2	14.50						
PRESTON SMITHSO		2019 OK	Judge Pass 1		2 Diff 7.0 0.1	Total 14.50	
3	6.60						
RJ MART	INEZ	2021 OZ	Judge Pass 1	1 3.1	2 Diff 3.4 0.1	Total 6.60	

2016 AAU JUNIOR OLYMPIC GAMES Flight Scores

Page 156 of 273

TRAMP Beginner Boys 7 - 8 Year Olds Flight 1 Of 1

Name	Comp # Team	S C O R E S
1 15	5.20	
DAVIN LOGSDON	2033 KY	Judge 1 2 Diff Total Pass 1 7.6 7.5 0.1 15.20
<u>THE FOLLOWI</u>	NG ARE SCRATCHES	
().00	
MICHAEL BULLARA	2032 TX	* * * * * SCRATCHED * * * * *

2016 AAU JUNIOR OLYMPIC GAMES Flight Scores

Page 157 of 273

TRAMP Novice Girls 6 Year Olds And Under Flight 1 Of 1

Name	Comp # Team	S C O R E S
1 15.90)	
ANNELISE BELL	2044 IA	Judge 1 2 Diff Total Pass 1 7.6 7.7 0.6 15.90
2 15.70		
EDEN HAISLER	2047 TX	Judge 1 2 Diff Total Pass 1 7.4 7.6 0.7 15.70
3 14.80)	
AINA ALLEN	2043 OZ	Judge 1 2 Diff Total Pass 1 7.2 7.0 0.6 14.80
4 14.50		
AVA SMOTHERMON	2045 TX	Judge 1 2 Diff Total Pass 1 7.2 6.7 0.6 14.50
THE FOLLOWING A	<u>RE SCRATCHES</u>	
0.00)	
KENNADEE PRINZ	2046 TX	* * * * * SCRATCHED * * * * *

2016 AAU JUNIOR OLYMPIC GAMES Flight Scores

Page 158 of 273

TRAMP Novice Girls 7 Year Olds Flight 1 Of 1

		C				
Name	Comp # Team	SCORES				
1 17.4	10					
KENNADEE PRINZ	2057 TX	Judge 1 2 Diff Total Pass 1 8.5 8.2 0.7 17.40				
2 17.2	20					
TAYLER HERKLOTZ	2063 TX	Judge 1 2 Diff Total Pass 1 8.4 8.1 0.7 17.20				
3 16.1	.0					
BRILEY SRALL	A 2062 TX	Judge 1 2 Diff Total Pass 1 7.6 7.8 0.7 16.10				
4 15.3	30					
SOFIA LANDON	J 2058 KY	Judge 1 2 Diff Total Pass 1 7.2 7.5 0.6 15.30				
5 14.5	50					
EMILIE N ECHELLE	2061 OK	Judge 1 2 Diff Total Pass 1 7.0 6.8 0.7 14.50				
6 13.7	′ 0					
SOFIA MARTINEZ	2060 OZ	Judge 1 2 Diff Total Pass 1 6.3 6.5 0.9 13.70				
7 12.3	30					
BRIANNE CORNELL	2064 IA	Judge 1 2 Diff Total Pass 1 5.6 5.5 1.2 12.30				
8 0.7	70					
EMILIA TALARSKI	2059 OZ	Judge 1 2 Diff Total Pass 1 0.1 0.1 0.5 0.70				

2016 AAU JUNIOR OLYMPIC GAMES

Flight Scores

Page 159 of 273

TRAMP Novice Girls 8 Year Olds Flight 1 Of 2

	Comp #	
Name	Team	S C O R E S
1 17.	.20	
AUGUSTA CAMPBELL	2077 KY	Judge 1 2 Diff Total Pass 1 8.0 8.5 0.7 17.20
2 15.	.20	
DANIKA HAZI	EL 2079 TX	Judge 1 2 Diff Total Pass 1 7.0 7.5 0.7 15.20
3 14.	.60	
KAYLEE FERRELL	2076 OK	Judge 1 2 Diff Total Pass 1 7.0 7.0 0.6 14.60
<i>4</i> 14.	40	
NOEMI GUERRERO	2075 OZ	Judge 1 2 Diff Total Pass 1 6.8 6.5 1.1 14.40
5 14.	.20	
KENZIE JOHNSTON	2078 TX	Judge 1 2 Diff Total Pass 1 6.6 6.9 0.7 14.20

2016 AAU JUNIOR OLYMPIC GAMES

Page 160 of 273

Flight Scores TRAMP Novice Girls 8 Year Olds Flight 2 Of 2

		C
Name	Comp # Team	SCORES
1 15.1	0	
KAELEIGH FLORA	2090 OH	Judge 1 2 Diff Total Pass 1 7.4 7.0 0.7 15.10
2 14.5	0	
OLYVIAH J HERNDON	2091 OK	Judge 1 2 Diff Total Pass 1 6.9 6.9 0.7 14.50
3 14.10	0	
BROOKLYN BINGHAM	2092 OK	Judge 1 2 Diff Total Pass 1 6.9 6.5 0.7 14.10
4 8.6	0	
JADA WASHINGTON	2093 TX	Judge 1 2 Diff Total Pass 1 3.8 4.1 0.7 8.60
5 2.7	0	
CAITLYNN JOHNSON	2094 TX	Judge 1 2 Diff Total Pass 1 1.3 1.4 0.0 2.70
6 0.8	0	
SARAH FRENCH	[2095 IN	Judge 1 2 Diff Total Pass 1 0.1 0.1 0.6 0.80

2016 AAU JUNIOR OLYMPIC GAMES Flight Scores

Page 161 of 273

TRAMP Novice Girls 9 Year Olds Flight 1 Of 1

	Comp #	
Name	Team	S C O R E S
1 16.20)	
KYNLIE LANGERMAN	2110 OK	Judge 1 2 Diff Total Pass 1 7.3 7.6 1.3 16.20
2 16.00)	
JALA DAVIS	2107 MI	Judge 1 2 Diff Total Pass 1 7.5 7.7 0.8 16.00
3 15.60)	
JESSICA R CLARK	2112 OK	Judge 1 2 Diff Total Pass 1 7.1 7.3 1.2 15.60
4 14.70		
LAUREN FAIRBANKS	2111 ОК	Judge 1 2 Diff Total Pass 1 6.9 7.2 0.6 14.70
5 13.90)	
KAYLA M BORDONI	2106 OZ	Judge 1 2 Diff Total Pass 1 6.8 6.5 0.6 13.90
6 13.40)	
ERIELLE RODGES	2108 MI	Judge 1 2 Diff Total Pass 1 6.5 6.3 0.6 13.40
7 0.80)	
REESE THOMAS	2109 TX	Judge 1 2 Diff Total Pass 1 0.1 0.1 0.6 0.80

2016 AAU JUNIOR OLYMPIC GAMES Flight Scores

Page 162 of 273

TRAMP Novice Girls 10 Year Olds Flight 1 Of 1

	Comp #	
Name	Team	S C O R E S
1 16	5.60	
JAZLYN RICHARDSO	2123 N TX	Judge 1 2 Diff Total Pass 1 8.0 7.9 0.7 16.60
2 15	5.90	
AMELIA BLANSETT	2128 OK	Judge 1 2 Diff Total Pass 1 7.5 7.8 0.6 15.90
3 15	5.70	
RILEY INMA	N 2124 TX	Judge 1 2 Diff Total Pass 1 7.3 7.7 0.7 15.70
4 14	.80	
CAELY LAUT	TZ 2129 IA	Judge 1 2 Diff Total Pass 1 7.3 6.9 0.6 14.80
5 14	.60	
RAYGAN L L	EE 2127 OK	Judge 1 2 Diff Total Pass 1 6.7 7.2 0.7 14.60
6 14	.40	
SOPHIA GRESHAM	2125 MI	Judge 1 2 Diff Total Pass 1 7.1 6.7 0.6 14.40
7 13	.40	
KENZEE STATEN	2126 OK	Judge 1 2 Diff Total Pass 1 6.1 6.0 1.3 13.40
8 13	5.30	
MADISON HINKLE	2122 OK	Judge 1 2 Diff Total Pass 1 6.6 6.0 0.7 13.30

2016 AAU JUNIOR OLYMPIC GAMES Flight Scores

Page 163 of 273

TRAMP Novice Girls 11 Year Olds Flight 1 Of 1

		8
Name	Comp # Team	SCORES
		BCOKES
1 17.10)	
ELAAN T BADER	2147 CE	Judge 1 2 Diff Total Pass 1 8.5 8.0 0.6 17.10
2 17.00)	
JOI LANDER	2142 KY	Judge 1 2 Diff Total Pass 1 8.4 8.0 0.6 17.00
3 16.70)	
EBEN WATASHE	2145 OK	Judge 1 2 Diff Total Pass 1 7.9 7.7 1.1 16.70
4 15.70)	
DEVON SELLS	2140 TX	Judge 1 2 Diff Total Pass 1 7.6 7.4 0.7 15.70
5 15.40)	
EMILY RHODES	2146 OK	Judge 1 2 Diff Total Pass 1 7.4 7.4 0.6 15.40
6 13.70)	
BRINN R LAHR	2144 IA	Judge 1 2 Diff Total Pass 1 6.5 6.6 0.6 13.70
7 10.10)	
ELLIE LEWIS	2141 TX	Judge 1 2 Diff Total Pass 1 5.0 4.4 0.7 10.10
8 8.30)	
HEATHER BARNETT	2143 KY	Judge 1 2 Diff Total Pass 1 3.7 3.5 1.1 8.30

2016 AAU JUNIOR OLYMPIC GAMES

Page 164 of 273

Flight Scores TRAMP Novice Girls 12 Year Olds Flight 1 Of 1

Name	Comp # Team	SCORES
1 17.	10	
AUTUMN	2160	Judge 1 2 Diff Total
MCDANIEL	OK	Pass 1 7.7 8.2 1.2 17.10
2 16.	40	
SARAH	2158	Judge 1 2 Diff Total
DRISCOLL	OH	Pass 1 7.6 8.1 0.7 16.40
BRIELLE	2159	Judge 1 2 Diff Total
MCDUFFEY	ОК	Pass 1 8.1 7.7 0.6 16.40
3 15.	10	
JENNA	2161	Judge 1 2 Diff Total
MANNING	OK	Pass 1 7.0 7.5 0.6 15.10

2016 AAU JUNIOR OLYMPIC GAMES Flight Scores

Page 165 of 273

TRAMP Novice Girls 13 - 14 Year Olds Flight 1 Of 1

Name	Comp # Team	SCORES
1 1	7.40	
NATALIE COMBS	2172 KY	Judge 1 2 Diff Total Pass 1 8.2 8.5 0.7 17.40
2	6.40	
NEVAEH HAYGOOD	2174 MI	Judge 1 2 Diff Total Pass 1 2.7 2.5 1.2 6.40
3	5.40	
SALOME KIRICHU	2173 MI	Judge 1 2 Diff Total Pass 1 2.6 2.2 0.6 5.40

2016 AAU JUNIOR OLYMPIC GAMES

Flight Scores

Page 166 of 273

TRAMP Novice Girls 15 Year Olds And Over Flight 1 Of 1

Name 9.5		Comp # Team	SCORES						
		50							
ANGELA SALVATO		2185 NY	Judge Pass 1	1 4.4	2 4.3	Diff 0.8	Total 9.50		

2016 AAU JUNIOR OLYMPIC GAMES

Flight Scores

Page 167 of 273

TRAMP Novice Boys 6 Year Olds And Under Flight 1 Of 1

		Comp #					
Name		Team	S C O R E S				
1	13.00	l.					
JAXIN PARKH	ILL	2196 TX	Judge Pass 1		2 Diff 6.0 0.6	Total 13.00	
2	12.60	,					
KONNE	R HAYES	2197 OK	Judge Pass 1	1 6.1	2 Diff 5.9 0.6	Total 12.60	

2016 AAU JUNIOR OLYMPIC GAMES Flight Scores

Page 168 of 273

TRAMP Novice Boys 7 - 8 Year Olds Flight 1 Of 1

Name	Comp # Team	SCORES
1 15.7	70	
HUNTER REYMAN	2208 OK	Judge 1 2 Diff Total Pass 1 7.3 7.1 1.3 15.70
2 14.8	80	
OLIVER BELL	2209 IA	Judge 1 2 Diff Total Pass 1 6.9 7.3 0.6 14.80

2016 AAU JUNIOR OLYMPIC GAMES Flight Scores

Page 169 of 273

TRAMP Novice Boys 9 - 10 Year Olds Flight 1 Of 1

Name	Comp # Team	SCORES
1	16.10	
MALACH HAISLER		Judge 1 2 Diff Total Pass 1 7.8 7.7 0.6 16.10
<u>THE FOLLO</u>	WING ARE SCRATCHES	
	0.00	
KIP KIEB	BLES 2221 CE	* * * * * SCRATCHED * * * * *

2016 AAU JUNIOR OLYMPIC GAMES

Flight Scores

Page 170 of 273

TRAMP Novice Boys 11 - 12 Year Olds Flight 1 Of 1

Name		Comp # Team	SCORES		
1	17.	50			
LEIGH SNYDF		2232 KY	Judge 1 2 Diff Total Pass 1 8.0 8.3 1.2 17.50		

2016 AAU JUNIOR OLYMPIC GAMES Flight Scores

Page 171 of 273

TRAMP Intermediate Girls 8 Year Olds And Under Flight 1 Of 1

		8
Name	Comp # Team	SCORES
		SCORES
1 19.7	0	
PAISLEY AKERS	S 2244 KY	Judge 1 2 Diff Total Pass 1 8.9 8.9 1.9 19.70
2 18.7	0	
GRINESYS HYDER	2247 TX	Judge 1 2 Diff Total Pass 1 8.5 8.3 1.9 18.70
3 17.9	0	
KASSIDI R WATKINS	2248 OK	Judge 1 2 Diff Total Pass 1 8.1 7.9 1.9 17.90
4 17.3	0	
MCKINLEY PRINCE	2249 OK	Judge 1 2 Diff Total Pass 1 7.9 7.5 1.9 17.30
5 17.2	0	
ABIGAIL ERNI	2243 OZ	Judge 1 2 Diff Total Pass 1 7.5 7.8 1.9 17.20
6 16.5	0	
KEELY WILKINSON	2246 TX	Judge 1 2 Diff Total Pass 1 7.1 7.5 1.9 16.50
7 15.7	0	
TIFFANY BOOP	2250 OH	Judge 1 2 Diff Total Pass 1 6.8 6.5 2.4 15.70
8 14.5	0	
ARIELLE PIKE	2245 FL	Judge 1 2 Diff Total Pass 1 6.1 6.5 1.9 14.50

2016 AAU JUNIOR OLYMPIC GAMES Flight Scores

Page 172 of 273

TRAMP Intermediate Girls 9 - 10 Year Olds Flight 1 Of 2

Name	Comp # Team	SCORES
1 20.2	0	
CASSIDY FOLK	2261 OH	Judge 1 2 Diff Total Pass 1 9.4 9.0 1.8 20.20
2 18.2	0	
ALEXA FACELLA	2265 FL	Judge 1 2 Diff Total Pass 1 8.1 8.2 1.9 18.20
3 18.1	0	
ISABELLA HAL MORRIS	L- 2264 FL	Judge 1 2 Diff Total Pass 1 8.3 7.9 1.9 18.10
4 17.9	0	
GRACI WILLIAMS	2262 KY	Judge 1 2 Diff Total Pass 1 8.0 8.1 1.8 17.90
5 17.5	60	
AVA KLAUZA	2263 FL	Judge 1 2 Diff Total Pass 1 7.6 8.0 1.9 17.50
6 17.3	0	
BAILEY SEYMOUR	2266 OK	Judge 1 2 Diff Total Pass 1 7.9 7.6 1.8 17.30

2016 AAU JUNIOR OLYMPIC GAMES Flight Scores

Page 173 of 273

TRAMP Intermediate Girls 9 - 10 Year Olds Flight 2 Of 2

	Comp #	
Name	Team	S C O R E S
<i>1</i> 19.6	0	
BRIANNA FRENCH	2282 IN	Judge 1 2 Diff Total Pass 1 8.7 8.4 2.5 19.60
2 18.0	0	
KOLBI MOELL	2277 ОН	Judge 1 2 Diff Total Pass 1 7.5 7.5 3.0 18.00
3 17.7	0	
VICTORIA KARATZAS	2280 FL	Judge 1 2 Diff Total Pass 1 7.9 7.9 1.9 17.70
4 16.5	0	
CARLY SAVAG	E 2283 OK	Judge 1 2 Diff Total Pass 1 7.3 7.4 1.8 16.50
5 16.1	0	
BRIANNA GODFELLOW	2281 FL	Judge 1 2 Diff Total Pass 1 6.9 7.3 1.9 16.10
6 15.9	0	
SARAH BANKHEAD	2278 TX	Judge 1 2 Diff Total Pass 1 6.8 7.2 1.9 15.90
<u>THE FOLLOWING</u>	ARE SCRATCHES	•
0.0	0	
MOLLY BARKER	2279 KY	* * * * * S C R A T C H E D * * * * *

2016 AAU JUNIOR OLYMPIC GAMES Flight Scores

Page 174 of 273

TRAMP Intermediate Girls 11 - 12 Year Olds Flight 1 Of 2

Name	Comp # Team	SCORES
1 19.6	50	
CAITLYN	2294	Judge 1 2 Diff Total
BOWMAN	KY	Pass 1 9.0 8.7 1.9 19.60
2 18.5	50	
MAKENZIE	2299	Judge 1 2 Diff Total
FISCHER	IA	Pass 1 8.5 8.2 1.8 18.50
3 17.8	80	
CALLIE	2295	Judge 1 2 Diff Total
LANGERMAN	OK	Pass 1 7.8 8.1 1.9 17.80
JAYDEN	2297	Judge 1 2 Diff Total
KOSSEL	OH	Pass 1 7.8 7.6 2.4 17.80
4 16.7	' 0	
KIERA	2296	Judge 1 2 Diff Total
BLANKENSHIP	OK	Pass 1 7.4 7.5 1.8 16.70
5 1.3	30	
MIKENNA	2298	Judge 1 2 Diff Total
CHAMBLISS	TX	Pass 1 0.1 0.1 1.1 1.30

2016 AAU JUNIOR OLYMPIC GAMES Flight Scores

Page 175 of 273

TRAMP Intermediate Girls 11 - 12 Year Olds Flight 2 Of 2

Name	Comp # Team	S C O R E S
1 19.9	0	
EMMA TATE	2316 TN	Judge 1 2 Diff Total Pass 1 8.7 8.3 2.9 19.90
2 19.0	0	
SADIE LANDON	J 2310 KY	Judge 1 2 Diff Total Pass 1 8.8 8.4 1.8 19.00
3 18.3	30	
SAMANTHA BANKHEAD	2315 TX	Judge 1 2 Diff Total Pass 1 8.3 8.1 1.9 18.30
4 17.2	20	
MEKENZIE FLORA	2314 OH	Judge 1 2 Diff Total Pass 1 7.9 7.5 1.8 17.20
5 17.1	.0	
KRYSTIAN ROBINSON	2311 OK	Judge 1 2 Diff Total Pass 1 7.5 7.8 1.8 17.10
6 15.7	' 0	
MADISON ZWIBEL	2313 FL	Judge 1 2 Diff Total Pass 1 7.1 6.7 1.9 15.70
7 14.3	30	
LEXI E HOLMAN	2312 OK	Judge 1 2 Diff Total Pass 1 5.8 6.1 2.4 14.30

2016 AAU JUNIOR OLYMPIC GAMES

Flight Scores

Page 176 of 273

TRAMP Intermediate Girls 13 - 14 Year Olds Flight 1 Of 1

Name	Comp # Team	S C O R E S
1 19	9.50	
ALLISON YOUNG	2327 OH	Judge 1 2 Diff Total Pass 1 9.0 8.7 1.8 19.50
2 18	8.80	
RILEY SCOT	Г Т 2329 ОК	Judge 1 2 Diff Total Pass 1 8.7 8.3 1.8 18.80
3 18	8.30	
DANA WOO	D 2328 OK	Judge 1 2 Diff Total Pass 1 8.4 8.0 1.9 18.30
4 10	5.30	
SAMANTHA CARREL	2331 ОК	Judge 1 2 Diff Total Pass 1 7.1 7.4 1.8 16.30
5 10	5.20	
LAUREN HACKWORT	2330 Г Н ОК	Judge 1 2 Diff Total Pass 1 7.0 7.4 1.8 16.20

2016 AAU JUNIOR OLYMPIC GAMES

Flight Scores

Page 177 of 273

TRAMP Intermediate Girls 15 Year Olds And Over Flight 1 Of 1

	Comp #	
Name	Team	S C O R E S
1 19.	50	
HAILEY HACKER	2348 OH	Judge 1 2 Diff Total Pass 1 8.4 8.2 2.9 19.50
2 18.	70	
ALANA PITTMAN	2342 OK	Judge 1 2 Diff Total Pass 1 8.3 8.0 2.4 18.70
3 18.	10	
GABRIELLA HALL-PRICE	2346 FL	Judge 1 2 Diff Total Pass 1 8.2 8.0 1.9 18.10
4 17.	30	
HANNA FLETCHER	2343 OK	Judge 1 2 Diff Total Pass 1 7.7 7.8 1.8 17.30
5 16.	30	
HALEY DEAL	2349 OH	Judge 1 2 Diff Total Pass 1 7.1 7.3 1.9 16.30
<i>6</i> 13.	40	
KATLYN WOOTEN	2347 OH	Judge 1 2 Diff Total Pass 1 5.8 5.7 1.9 13.40
7 11.	90	
DAIJAH SAUNDERS	2345 MI	Judge 1 2 Diff Total Pass 1 5.5 5.3 1.1 11.90
8 11.	20	
XIONG-NI EUWINS	2344 OK	Judge 1 2 Diff Total Pass 1 4.4 4.9 1.9 11.20

2016 AAU JUNIOR OLYMPIC GAMES

Flight Scores

Page 178 of 273

TRAMP Intermediate Boys 9 - 10 Year Olds Flight 1 Of 1

Name	Comp # Team	SCORES
1 1	7.20	
IAN MONTGOM	2361 IERY KY	Judge 1 2 Diff Total Pass 1 7.9 7.5 1.8 17.20
LANE D2362RODENBURGHIA		Judge 1 2 Diff Total Pass 1 7.5 7.3 2.4 17.20
2	8.70	
DAWSON	2360	Judge 1 2 Diff Total Pass 1 3.4 3.4 1.9 8.70


DAWSON 2360 MCDANIEL OK

2016 AAU JUNIOR OLYMPIC GAMES

Flight Scores

Page 179 of 273

TRAMP Intermediate Boys 11 - 12 Year Olds Flight 1 Of 1



2016 AAU JUNIOR OLYMPIC GAMES Flight Scores

Page 180 of 273

TRAMP Intermediate Boys 13 - 14 Year Olds Flight 1 Of 1

Name		Comp # Team	SCORES		
1	18.60				
JOSEPH DEUAN	I P EPHENH	2384 OZ	Judge 1 2 Diff Total Pass 1 8.4 8.4 1.8 18.60		

2016 AAU JUNIOR OLYMPIC GAMES

Flight Scores

Page 181 of 273

Tramp Sub Advance Girls 8 Year Olds And Under Flight 1 Of 1

Name	Comp # Team	S C O R E S
<i>1</i> 19	.80	
HAYLEY WENZEL	2395 TX	Judge 1 2 Diff Total Pass 1 7.7 7.6 4.5 19.80
2 18	.50	
JAYDYN GOSSELIN	2396 TX	Judge 1 2 Diff Total Pass 1 7.6 7.7 3.2 18.50

2016 AAU JUNIOR OLYMPIC GAMES

Flight Scores

Page 182 of 273

Tramp Sub Advance Girls 9 - 10 Year Olds Flight 1 Of 2

Name	Comp # Team	S C O R E S
1 20	.10	
ARIASIA BOY	YD 2408 TN	Judge 1 2 Diff Total Pass 1 8.0 7.7 4.4 20.10
2 19	.80	
FAITH CARPENTER	2410 OK	Judge 1 2 Diff Total Pass 1 7.9 8.0 3.9 19.80
3 18	.40	
JOCELYN R WHITNEY	2409 OK	Judge 1 2 Diff Total Pass 1 7.1 7.3 4.0 18.40
4 0	.80	
KEIHANA PALMARES	2411 TX	Judge 1 2 Diff Total Pass 1 0.1 0.1 0.6 0.80
5 0	.00	
TALIA LEE	2407 OZ	

2016 AAU JUNIOR OLYMPIC GAMES Flight Scores

Page 183 of 273

Tramp Sub Advance Girls 9 - 10 Year Olds Flight 2 Of 2

	•	8
	Comp #	
Name	Team	SCORES
1 20.30)	
EMERSYN MACISAAC	2423 CE	Judge 1 2 Diff Total Pass 1 8.0 8.4 3.9 20.30
2 19.30)	
GRACE BURGESS	2422 KY	Judge 1 2 Diff Total Pass 1 7.7 7.7 3.9 19.30
3 18.70	0	
ALEXIS SMOTHERMON	2426 TX	Judge 1 2 Diff Total Pass 1 7.5 7.8 3.4 18.70
4 18.00	0	
SIENNA S SMITHSON	2425 OK	Judge 1 2 Diff Total Pass 1 6.9 7.2 3.9 18.00
5 17.50)	
HANA J GOWER	2424 OK	Judge 1 2 Diff Total Pass 1 7.4 7.1 3.0 17.50
6 13.60	0	
RACHEL FRY	2427 TX	Judge 1 2 Diff Total Pass 1 5.3 5.7 2.6 13.60

2016 AAU JUNIOR OLYMPIC GAMES Flight Scores

Page 184 of 273

Tramp Sub Advance Girls 11 - 12 Year Olds Flight 1 Of 1

	-	C
Name	Comp # Team	SCORES
1 20.00		
RILEY RICHARDSON	2444 KY	Judge 1 2 Diff Total Pass 1 7.8 7.8 4.4 20.00
LAURA K ROLLINS	2439 FL	Judge 1 2 Diff Total Pass 1 7.8 7.6 4.6 20.00
2 19.20)	
ALLI BORDWINE	2443 OK	Judge 1 2 Diff Total Pass 1 7.5 7.3 4.4 19.20
3 18.30)	
MADISON COURTNEY	2440 TX	Judge 1 2 Diff Total Pass 1 7.7 7.8 2.8 18.30
4 17.10)	
AUDREY GOOD	2442 OK	Judge 1 2 Diff Total Pass 1 6.4 6.8 3.9 17.10
5 15.40)	
CAITLYN LOONEY	2441 OK	Judge 1 2 Diff Total Pass 1 5.5 6.1 3.8 15.40
6 8.70)	
NEVAEH L ROSS	2438 FL	Judge 1 2 Diff Total Pass 1 2.8 2.8 3.1 8.70

2016 AAU JUNIOR OLYMPIC GAMES Flight Scores

Page 185 of 273

Tramp Sub Advance Girls 13 - 14 Year Olds Flight 1 Of 2

	• Come #	
Name	Comp # Team	SCORES
1 20.0	00	
MARY ABRAM	S 2457 OH	Judge 1 2 Diff Total Pass 1 8.2 7.8 4.0 20.00
2 19.9	90	
KATHERINE G EPPERSON	2460 KY	Judge 1 2 Diff Total Pass 1 8.1 8.0 3.8 19.90
3 19.0	60	
EMILY IDLEMAN	2455 OK	Judge 1 2 Diff Total Pass 1 7.7 7.3 4.6 19.60
4 18.1	10	
KESLEY J CARMAN	2456 OK	Judge 1 2 Diff Total Pass 1 7.3 7.0 3.8 18.10
5 17.8	80	
LILIE J CALLOW	2459 IA	Judge 1 2 Diff Total Pass 1 6.5 6.7 4.6 17.80
6 0.8	80	
HAILEY TURNER	2458 IA	Judge 1 2 Diff Total Pass 1 0.1 0.1 0.6 0.80

2016 AAU JUNIOR OLYMPIC GAMES Flight Scores

Page 186 of 273

Tramp Sub Advance Girls 13 - 14 Year Olds Flight 2 Of 2

Name	Comp # Team	S C O R E S
1 20.7	70	
NATALEE CRESWELL	2472 OK	Judge 1 2 Diff Total Pass 1 7.8 8.3 4.6 20.70
2 19.7	70	
CHLOE RICHARDSON	2476 KY	Judge 1 2 Diff Total Pass 1 7.7 7.6 4.4 19.70
3 17.0	00	
ABIGAIL LADE	EN 2471 OK	Judge 1 2 Diff Total Pass 1 6.9 6.7 3.4 17.00
4 13.4	50	
JULIA R PARCHER	2475 IA	Judge 1 2 Diff Total Pass 1 4.5 4.8 4.2 13.50
5 10.1	10	
LEANNE HAGGERTY	2474 FL	Judge 1 2 Diff Total Pass 1 3.0 2.5 4.6 10.10
6 7.9	90	
RAILEY BLANKENSHIF	2473 • OK	Judge 1 2 Diff Total Pass 1 1.9 1.4 4.6 7.90

2016 AAU JUNIOR OLYMPIC GAMES Flight Scores

Page 187 of 273

Tramp Sub Advance Girls 15 - 16 Year Olds Flight 1 Of 1


	-	C
Name	Comp # Team	SCORES
<u>1</u> 19.6		
MADISON MORAN	2493 OK	Judge 1 2 Diff Total Pass 1 7.8 7.6 4.2 19.60
2 19.2	20	
AMBER KUCK	2489 OH	Judge 1 2 Diff Total Pass 1 7.3 7.5 4.4 19.20
3 18.8	80	
SKYLAR STRUNK	2490 KY	Judge 1 2 Diff Total Pass 1 7.5 7.2 4.1 18.80
MADISON L MULLINS	2492 OK	Judge 1 2 Diff Total Pass 1 7.7 7.3 3.8 18.80
4 6.3	80	
TAYLOR KING	2491 MI	Judge 1 2 Diff Total Pass 1 2.1 1.9 2.3 6.30
5 3.4	0	
LOREN DELAROSA	2487 TX	Judge 1 2 Diff Total Pass 1 0.8 0.9 1.7 3.40
6 1.4	0	
TIFFANY ABERNATHY	2488 TX	Judge 1 2 Diff Total Pass 1 0.1 0.1 1.2 1.40

2016 AAU JUNIOR OLYMPIC GAMES

Flight Scores

Page 188 of 273

Tramp Sub Advance Boys 9 - 10 Year Olds Flight 1 Of 1



2016 AAU JUNIOR OLYMPIC GAMES

Flight Scores

Page 189 of 273

Tramp Sub Advance Boys 11 - 12 Year Olds Flight 1 Of 1

Name		omp # eam		S C	O R	ΕS		
1	18.10							
CLAYTON MERKER		2515 CE	J Pass	udge 1 s 1 6.8		Diff 4.3	Total 18.10	
2	17.60							
COLTON F		2516 OK		udge 1 3 1 7.1	2 6.7	Diff 3.8	Total 17.60	
JOHN PAR		2517 OK	J Pass	udge 1 s 1 6.9		Diff 3.8	Total 17.60	

2016 AAU JUNIOR OLYMPIC GAMES

Flight Scores

Page 190 of 273

Tramp Sub Advance Boys 13 - 14 Year Olds Flight 1 Of 1

Name	Comp # Team	SCORES	_
1 1	9.80		
KADEN HA	YES 2528 OK	Judge 1 2 Diff Total Pass 1 7.8 7.8 4.2 19.80	
2 1	7.90		
ELIJAH BREWER	2529 OK	Judge 1 2 Diff Total Pass 1 7.2 7.3 3.4 17.90	

2016 AAU JUNIOR OLYMPIC GAMES

Flight Scores

Page 191 of 273

Tramp Sub Advance Boys 15 - 16 Year Olds Flight 1 Of 1

Name	Comp # Team	SCORES
1 0.	80	
CAMERON B SMILEY	2540 OK	Judge 1 2 Diff Total Pass 1 0.1 0.1 0.6 0.80
2 0.	00	
DEDDRICK	2541	

WIGGINS MI

The numbering, program, scoring and coaches reports have been provided by MASTER SCORER 3.2 ©2008 Caleb Foster (815) 922-7537

2016 AAU JUNIOR OLYMPIC GAMES Flight Scores

Page 192 of 273

TRAMP Advanced Girls 9 - 10 Year Olds Flight 1 Of 1

Name	Comp # Team	S C O R E S			
1 20.60					
MORGAN VANDYEK	2553 CE	Judge 1 2 3 4 Diff Total Pass 1 7.4 7.2 6.9 7.5 6.0 20.60			
2 20.4	40				
GENNA CRAFT	S 2552 TX	Judge 1 2 3 4 Diff Total Pass 1 6.9 6.6 7.3 7.0 6.5 20.40			

2016 AAU JUNIOR OLYMPIC GAMES Flight Scores

Page 193 of 273

TRAMP Advanced Girls 11 - 12 Year Olds Flight 1 Of 1

Name	Comp # Team	S C O R E S
1 23.3	0	
DELIAH FOLK	2566 OH	Judge 1 2 3 4 Diff Total Pass 1 8.5 8.0 8.3 7.8 7.0 23.30
2 22.2	0	
NOELANI K MATTSON	2570 IA	Judge 1 2 3 4 Diff Total Pass 1 7.6 8.1 7.7 7.6 6.9 22.20
3 21.0	0	
SANIYAH ODEN	2564 TN	Judge 1 2 3 4 Diff Total Pass 1 7.3 7.3 7.5 7.8 6.2 21.00
<i>4</i> 20.8	0	
KASSIDY NAFZIGER	2565 ОН	Judge 1 2 3 4 Diff Total Pass 1 7.7 7.6 7.6 7.5 5.6 20.80
5 19.6	0	
MACKENZIE MARTINEZ	2567 OZ	Judge 1 2 3 4 Diff Total Pass 1 7.4 7.6 6.9 6.9 5.3 19.60
BRANDI MOLINA	2569 TX	Judge 1 2 3 4 Diff Total Pass 1 7.0 6.6 6.8 7.1 5.8 19.60
6 18.7	0	
KENDALL BURGESS	2568 KY	Judge 1 2 3 4 Diff Total Pass 1 6.8 6.8 6.6 6.2 5.3 18.70

2016 AAU JUNIOR OLYMPIC GAMES Flight Scores

Page 194 of 273

TRAMP Advanced Girls 13 - 14 Year Olds Flight 1 Of 1

	Comp #	0
Name	Team	SCORES
1 21.9	0	
NAKIYA MOSTELLA	2586 TN	Judge 1 2 3 4 Diff Total Pass 1 7.6 7.5 7.3 7.7 6.8 21.90
2 21.4	IO	
AMBER RUSSELL	2583 ОН	Judge 1 2 3 4 Diff Total Pass 1 8.1 7.6 8.3 7.6 5.7 21.40
3 21.3	80	
KATIE GEIER	2584 OH	Judge 1 2 3 4 Diff Total Pass 1 7.8 7.8 7.9 7.4 5.7 21.30
4 20.2	20	
AMBER J PRUITT	2582 OK	Judge 1 2 3 4 Diff Total Pass 1 7.3 7.3 6.7 6.8 6.1 20.20
5 19.7	' 0	
ALEXA WESLE	Y 2585 KY	Judge 1 2 3 4 Diff Total Pass 1 6.7 7.3 6.7 6.9 6.1 19.70
6 19.5	50	
MOLLEE MCCLARY	2580 OK	Judge 1 2 3 4 Diff Total Pass 1 7.2 7.1 7.2 6.9 5.2 19.50
7 1.3	80	
KATELYNN BARNETT	2581 TX	Judge 1 2 3 4 Diff Total Pass 1 0.1 0.1 0.1 0.1 1.1 1.30

The numbering, program, scoring and coaches reports have been provided by MASTER SCORER 3.2 ©2008 Caleb Foster (815) 922-7537

2016 AAU JUNIOR OLYMPIC GAMES

Page 195 of 273

Flight Scores TRAMP Advanced Girls 15 - 16 Year Olds Flight 1 Of 1

Name	Comp # Team	SCORES
1 22.	80	
KATIE LAMBERT	2598 OH	Judge 1 2 3 4 Diff Total Pass 1 7.8 8.1 8.1 7.8 6.9 22.80
2 20.4	40	
AMANDA BAC	K 2597 KY	Judge 1 2 3 4 Diff Total Pass 1 7.8 7.1 7.4 7.3 5.7 20.40

2016 AAU JUNIOR OLYMPIC GAMES

Flight Scores

Page 196 of 273

TRAMP Advanced Girls 17 Year Olds And Over Flight 1 Of 1

Name		Comp # Team		S C O R E S								
1	22.90)										
ABBY GR	OMEK	2610 OH	Judge Pass 1	1 8.1	2 7.7	3 8.0	4 Diff 7.9 7.0	Total 22.90				
2	22.10)										
EMILY W	HELAN	2609 OZ	Judge Pass 1	1 7.3	2 7.9	3 7.3	4 Diff 8.0 6.9	Total 22.10				

Name

2016 AAU JUNIOR OLYMPIC GAMES

Flight Scores

Page 197 of 273

TRAMP Advanced Boys 11 - 12 Year Olds Flight 1 Of 1

Comp #

Team

SCORES

THE FOLLOWING ARE SCRATCHES

0.00

MICHAEL 2621 JONES KY

2016 AAU JUNIOR OLYMPIC GAMES

Page 198 of 273

Flight Scores TRAMP Advanced Boys 13 - 14 Year Olds Flight 1 Of 1

Name	Comp # Team	SCORES								
1 20.9	90									
GARRETT WHITMORE	2632 IA	Judge 1 2 3 4 Diff Total Pass 1 7.7 7.5 7.2 7.3 6.1 20.90								
2 20.8	80									
CAEDMON MEISENHEIME	2634 CE CE	Judge 1 2 3 4 Diff Total Pass 1 8.0 8.1 7.7 7.4 5.1 20.80								
3 1.8	80									
MARQUISE KINLEY	2633 KY	Judge 1 2 3 4 Diff Total Pass 1 0.1 0.1 0.1 0.1 1.6 1.80								

2016 AAU JUNIOR OLYMPIC GAMES Flight Scores

Page 199 of 273

TRAMP Advanced Boys 17 Year Olds And Over Flight 1 Of 1

Name		Comp # Team			SC	ORI	E S		
1	18.9	00							
JON TI	RAVIS	2645 OK	Judge Pass 1	1 7.0		3 6.5	4 Diff 6.7 5.4	Total 18.90	

2016 AAU JUNIOR OLYMPIC GAMES

Page 200 of 273

Flight Scores

TRAMP Elite Girls All Ages Flight 1 Of 1

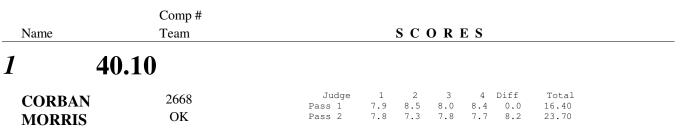
Name	Comp # Team							
1 40.	.70							
BROOKE BEINHART	2657 IA	Judge Pass 1 Pass 2	1 8.2 7.7	2 8.1 7.5	3 8.1 7.8	4 Diff 7.7 0.0 7.9 9.0	Total 16.20 24.50	
2 35.	60							
MARY JO MCGRATH	2656 FL	Judge Pass 1 Pass 2	1 6.9 6.5	2 6.8 7.1	3 7.0 7.1	4 Diff 6.8 0.0 7.2 7.7	Total 13.70 21.90	

2016 AAU JUNIOR OLYMPIC GAMES

Page 201 of 273

Flight Scores

TRAMP Elite Boys All Ages Flight 1 Of 1



2016 AAU JUNIOR OLYMPIC GAMES

Flight Scores

Page 202 of 273

SYNC TRAMP Sub-Advanced Girls 8 Year Olds And Under Flight 1 Of 1

Name	Comp # Team	S C O R E S
1	0.40	
JAYDYN GOSSEL HAYLEY WENZE	LIN AND TX Y	Judge 1 2 3 4 Diff Sync Total Pass 1 0.1 0.1 0.1 0.0 0.0 0.40

SMOTHERMON

2016 AAU JUNIOR OLYMPIC GAMES

Flight Scores

Page 203 of 273

SYNC TRAMP Sub-Advanced Girls 9 - 10 Year Olds Flight 1 Of 1


Name	Comp # Team	SCORES							
1 53.60 FAITH CARPENTER AND SIENNA S SMITHSON	о 2691 ОК	Judge Pass 1	1 8.0		3 8.1	4 Diff Syr 7.9 3.9 8			
2 4.40 KEIHANA PALMARES AND ALEXIS	2690	Judge Pass 1	1 0.1		3 0.1	4 Diff Syr 0.1 0.6 1			

The numbering, program, scoring and coaches reports have been provided by MASTER SCORER 3.2 ©2008 Caleb Foster (815) 922-7537

2016 AAU JUNIOR OLYMPIC GAMES Flight Scores

Page 204 of 273

SYNC TRAMP Sub-Advanced Girls 11 - 12 Year Olds Flight 1 Of 1



2016 AAU JUNIOR OLYMPIC GAMES

Flight Scores

Page 205 of 273

SYNC TRAMP Sub-Advanced Girls 13 - 14 Year Olds Flight 1 Of 1

Name	Comp # Team			S	C O		
1 5	5.80						
CHLOE RICHARDS(AND RILEY RICHARDS(Judge Pass 1	1 8.2	2 7.9	3 8.7	4 Diff Sync 8.2 3.8 9.5	Total 55.80
2 4	0.80						
KESLEY J CARMAN A AUDREY GO		Judge Pass 1	1 5.7	2 5.9	3 6.0	4 Diff Sync 6.4 2.6 7.1	Total 40.80
3 3	9.40						
JOCELYN R WHITNEY A ABIGAIL LA	ND OK	Judge Pass 1	1 6.0	2 6.1	3 5.3	4 Diff Sync 5.7 2.9 6.7	Total 39.40

2016 AAU JUNIOR OLYMPIC GAMES Flight Scores

Page 206 of 273

SYNC TRAMP Advanced Girls 11 - 12 Year Olds Flight 1 Of 1

Name		Comp # Team			S	C O	RES			
1	56.60									
DELILAI AND KAS NAFZIGI	SSIDY	2726 ОН	Judge Pass 1	1 7.8		3 8.9	4 Diff 8.4 5.6	Sync 9.2	Total 56.60	
2	27.20									
GENNA (AND BRA MOLINA	ANDI	2727 TX	Judge Pass 1	1 2.6	2 2.8	3 3.0	4 Diff 2.8 4.6	Sync 5.7	Total 27.20	

2016 AAU JUNIOR OLYMPIC GAMES Flight Scores

Page 207 of 273

SYNC TRAMP Advanced Girls 13 - 14 Year Olds Flight 1 Of 1

Name	Comp # Team		SCORES							
1	57.50									
KATIE GE AND AMB RUSSELL	ER OH	Judge Pass 1	1 8.1		3 8.3	4 Diff Sync 8.1 5.7 9.5	Total 57.50			
2	56.90									
NAKIYA MOSTELI SANIYAH		Judge Pass 1	1 8.1	2 8.2	3 8.5	4 Diff Sync 8.2 5.5 9.2	Total 56.90			

2016 AAU JUNIOR OLYMPIC GAMES Flight Scores

Page 208 of 273

SYNC TRAMP Advanced Girls 17 Year Olds And Over Flight 1 Of 1

Name	Comp # Team	S C O R E S							
1 58.3	0								
ABBY GROMEK AND KATIE LAMBERT	2750 OH	Judge Pass 1	1 8.1	2 7.9	3 8.4	4 Diff 8.7 7.0		Total 58.30	
2 3.1	0								
MACKENZIE MARTINEZ ANI EMILY WHELA		Judge Pass 1	1 0.1	2 0.1	3 0.1	4 Diff 0.1 0.9	Sync 0.9	Total 3.10	

2016 AAU JUNIOR OLYMPIC GAMES

Flight Scores

Page 209 of 273

SYNC TRAMP INTERMEDIATE Girls 11 - 12 Year Olds Flight 1 Of 1

Name	Comp # Team		SCORES						
1 53	1 53.20								
BRIANNA FRENCH ANI EMMA TATE		Judge Pass 1	1 7.9		3 8.7			Sync 8.8	Total 53.20
2 50	0.50								
JAYDEN KOSSEL ANI KOLBI MOEI		Judge Pass 1	1 8.1		3 7.6		Diff 1.8	Sync 8.8	Total 50.50
3 14	.70								
LEXI E HOLMAN AN BAILEY	2763 D OK	Judge Pass 1	1 1.7		3 1.9			Sync 3.3	Total 14.70

SEYMOUR

2016 AAU JUNIOR OLYMPIC GAMES

Flight Scores

Page 210 of 273

SYNC TRAMP INTERMEDIATE Girls 13 - 14 Year Olds Flight 1 Of 1

Name	Comp # Team	SCORES
1 53	.90	
CASSIDY FOI AND ALLISOI YOUNG		Judge 1 2 3 4 Diff Sync Total Pass 1 8.6 8.3 8.2 8.2 1.8 9.4 53.90
2 51	.50	
CALLIE LANGERMAN		Judge 1 2 3 4 Diff Sync Total Pass 1 8.2 8.3 8.0 7.9 1.9 8.6 51.50

DANA WOOD

The numbering, program, scoring and coaches reports have been provided by MASTER SCORER 3.2 ©2008 Caleb Foster (815) 922-7537

2016 AAU JUNIOR OLYMPIC GAMES Flight Scores

I

SYNC TRAMP INTERMEDIATE Girls 15 Year Olds And Over Flight 1 Of 1

Name	Comp # Team			S	с о	RES					
1	0.40	0.40									
HANNA FLETCH ALANA PITTMAI		Judge Pass 1		2 0.1		4 Diff Sync 0.1 0.0 0.					

The numbering, program, scoring and coaches reports have been provided by MASTER SCORER 3.2 ©2008 Caleb Foster (815) 922-7537

Page 211 of 273

2016 AAU JUNIOR OLYMPIC GAMES Flight Scores

Page 212 of 273

SM Advanced Beginner Girls 7 Year Olds Flight 1 Of 1

Name	Comp # Team	SCORES
1 39.00)	
KYNDALL KRAUSE	2800 TX	Judge 1 2 Diff Sync Total Pass 1 9.9 9.7 0.0 0.0 19.60 Pass 2 9.7 9.5 0.2 0.0 19.40
2 38.20)	
BETH LINDSAY	2798 OK	Judge 1 2 Diff Sync Total Pass 1 9.5 9.5 0.0 0.0 19.00 Pass 2 9.6 9.4 0.2 0.0 19.20
3 33.90)	
ALIVIA MAYBIN	2799 TX	Judge 1 2 Diff Sync Total Pass 1 7.6 7.6 0.0 0.0 15.20 Pass 2 9.3 9.2 0.2 0.0 18.70

2016 AAU JUNIOR OLYMPIC GAMES Flight Scores

Page 213 of 273

SM Advanced Beginner Girls 8 Year Olds Flight 1 Of 1

	Comp #	
Name	Team	S C O R E S
1 3	8.70	
JADA WASHINGT	2813 ON TX	Judge 1 2 Diff Total Pass 1 9.6 9.6 0.0 19.20 Pass 2 9.8 9.5 0.2 19.50
2 3	8.40	
ABBY MOO	RE 2814 TX	Judge 1 2 Diff Total Pass 1 9.6 9.5 0.0 19.10 Pass 2 9.7 9.4 0.2 19.30
3 3	8.20	
KEELY WILKINSON	2812 N TX	Judge 1 2 Diff Total Pass 1 9.9 9.9 0.0 19.80 Pass 2 9.2 9.0 0.2 18.40
4 3	7.40	
ELYCE THOMPSON	2811 OK	Judge 1 2 Diff Total Pass 1 9.7 9.7 0.0 19.40 Pass 2 8.9 8.9 0.2 18.00

2016 AAU JUNIOR OLYMPIC GAMES

Flight Scores

Page 214 of 273

SM Advanced Beginner Girls 9 Year Olds Flight 1 Of 1

Name		Comp # Team	S C O R E S	
1	36.	80		
MAELY BAILEY		2825 TX	Judge 1 2 Diff Total Pass 1 9.5 9.5 0.0 19.00 Pass 2 8.9 8.7 0.2 17.80	

2016 AAU JUNIOR OLYMPIC GAMES Flight Scores

Page 215 of 273

SM Advanced Beginner Girls 10 Year Olds Flight 1 Of 1

Name		Comp # Team		S C	ORES		
1	39.3	.30					
ELIZABE LILLY	ЕТН	2836 TX	Judge Pass 1 Pass 2	1 9.8 9.9	2 Diff 9.7 0.0 9.7 0.2	Total 19.50 19.80	
2	37.9	0					
RILEY IN	NMAN	2837 TX	Judge Pass 1 Pass 2	1 9.1 9.8	2 Diff 9.1 0.0 9.7 0.2	Total 18.20 19.70	

2016 AAU JUNIOR OLYMPIC GAMES Flight Scores

Page 216 of 273

SM Advanced Beginner Girls 11 Year Olds And Over Flight 1 Of 1

	Comp #	
Name	Team	S C O R E S
1 3	9.40	
ELLIE LEW	IS 2849 TX	Judge 1 2 Diff Total Pass 1 9.7 9.7 0.0 19.40 Pass 2 10.0 9.8 0.2 20.00
2 3	9.10	
HALEI PRU	ITT 2850 OK	Judge 1 2 Diff Total Pass 1 9.6 9.8 0.0 19.40 Pass 2 9.9 9.6 0.2 19.70
3 3'	7.70	
MEKENZIE FLORA	2848 OH	Judge 1 2 Diff Total Pass 1 9.8 9.8 0.0 19.60 Pass 2 9.0 8.9 0.2 18.10
4 3	6.60	
CLARE GALLOWAY	2851 Y OK	Judge 1 2 Diff Total Pass 1 9.7 9.7 0.0 19.40 Pass 2 8.4 8.6 0.2 17.20

2016 AAU JUNIOR OLYMPIC GAMES Flight Scores

Page 217 of 273

SM Advanced Beginner Boys 5 - 6 Year Olds Flight 1 Of 1

Name		Comp # Team		S	COR	ES		
1	36.10							
KONN	ER HAYES	2862 OK	Judge Pass 1 Pass 2	8.6	8.7	iff Sync 0.0 0.0 0.2 0.0	Total 17.30 18.80	

2016 AAU JUNIOR OLYMPIC GAMES

Flight Scores

Page 218 of 273

SM Advanced Girls 9 - 10 Year Olds Flight 1 Of 1

Name	Comp # Team	SCORES
0.0	0	
TALIA LEE	2875 OZ	
ARIASIA BOYD	2873 TN	
GENNA CRAFTS	2874 TX	

2016 AAU JUNIOR OLYMPIC GAMES

Flight Scores

Page 219 of 273

SM Advanced Girls 11 - 12 Year Olds Flight 1 Of 1

	Comp #	
Name	Team	S C O R E S
0.00)	
CAITLYN	2886	
LOONEY	OK	
EMMA TATE	2891 TN	
DELIAH FOLK	2888 OH	
MACKENZIE MARTINEZ	2890 OZ	
AUDREY GOOD	2887 OK	
SANIYAH ODEN	2892 TN	
KENDALL BURGESS	2889 KY	

2016 AAU JUNIOR OLYMPIC GAMES

Flight Scores

Page 220 of 273

SM Advanced Girls 13 - 14 Year Olds Flight 1 Of 1

	Comp #	
Name	Team	S C O R E S
0.00		
NATALEE CRESWELL	2909 OK	
AMBER J PRUITT	2907 OK	
AMBER RUSSELL	2903 OH	
EMILY IDLEMAN	2908 OK	
KATELYNN BARNETT	2906 TX	
NAKIYA MOSTELLA	2904 TN	
ALEXA WESLEY	2905 KY	

2016 AAU JUNIOR OLYMPIC GAMES

Page 221 of 273

Flight Scores SM Advanced Girls 15 - 16 Year Olds Flight 1 Of 1

		0	
	Comp #		
Name	Team	S C O R E S	
0.	.00		
KATIE	2921		
LAMBERT	ОН		
SKYLAR	2920		
STRUNK	KY		

2016 AAU JUNIOR OLYMPIC GAMES Flight Scores

Page 222 of 273

SM Advanced Girls 17 Year Olds And Over Flight 1 Of 1

	Comp #		
Name	Team	SCORES	
	0.00		
ABBY GRO	MEK 2932 OH		

Name

2016 AAU JUNIOR OLYMPIC GAMES

Flight Scores

Page 223 of 273

SM Advanced Boys 9 - 10 Year Olds Flight 1 Of 1

Comp # Team

SCORES

0.00

TYSON LOONEY 2943 OK

2016 AAU JUNIOR OLYMPIC GAMES

Flight Scores

Page 224 of 273

SM Advanced Boys 11 - 12 Year Olds Flight 1 Of 1

Comp # Name Team SCORES

0.00

COLTON PAYNE 2954 OK

> The numbering, program, scoring and coaches reports have been provided by MASTER SCORER 3.2 ©2008 Caleb Foster (815) 922-7537

2016 AAU JUNIOR OLYMPIC GAMES

Flight Scores

Page 225 of 273

SM Advanced Boys 13 - 14 Year Olds Flight 1 Of 1

Name	Comp # Team	SCORES
0.00)	
KADEN HAYES	2965 OK	
ELIJAH BREWER	2966 OK	

2016 AAU JUNIOR OLYMPIC GAMES

Flight Scores

Page 226 of 273

SM Advanced Boys 15 - 16 Year Olds Flight 1 Of 1

 Comp # Team
 S C O R E S

 O.00
 2977

CAMERON B2977SMILEYOK

The numbering, program, scoring and coaches reports have been provided by MASTER SCORER 3.2 ©2008 Caleb Foster (815) 922-7537

2016 AAU JUNIOR OLYMPIC GAMES

Flight Scores

Page 227 of 273

SM Beginner Girls 4 Year Olds And Under Flight 1 Of 1

Name		Comp # Team	S C O R E S						
1	30.00								
KINLE ROUNS	E SAVILLE	2988 OK	Judge Pass 1 Pass 2	1 8.5 6.7	2 8.2 6.6	Diff 0.0 0.0	Total 16.70 13.30		

2016 AAU JUNIOR OLYMPIC GAMES

Flight Scores

Page 228 of 273

SM Beginner Girls 5 Year Olds Flight 1 Of 1

		Comp #		~ ~				
Name		Team		S C O R E S				
1	38.80)						
HAY MAY	DEN /FIELD	3000 OK	Judge Pass 1 Pass 2	1 9.8 9.6	2 Diff 9.8 0.0 9.6 0.0	Total 19.60 19.20		
2	38.60)						
IZZI	LINDSAY	3001 OK	Judge Pass 1 Pass 2	1 9.7 9.6	2 Diff 9.7 0.0 9.6 0.0	Total 19.40 19.20		
3	37.80)						
KYM PRIN	IREE ICE	2999 OK	Judge Pass 1 Pass 2	1 9.6 9.2	2 Diff 9.7 0.0 9.3 0.0	Total 19.30 18.50		
4	36.20)						
JORI	DYN CLARK	3002 OK	Judge Pass 1 Pass 2	1 8.6 9.6	2 Diff 8.5 0.0 9.5 0.0	Total 17.10 19.10		

Name

2016 AAU JUNIOR OLYMPIC GAMES

Flight Scores

Page 229 of 273

SM Beginner Girls 6 Year Olds Flight 1 Of 1

Comp # Team

SCORES

THE FOLLOWING ARE SCRATCHES

0.00

WHITLEY	3013
BOTTOMS	TN
KENNADEE	3014
PRINZ	TX

2016 AAU JUNIOR OLYMPIC GAMES

Page 230 of 273

Flight Scores

SM Beginner Girls 7 Year Olds Flight 1 Of 1

Name	Comp # Team	SCORES
1 39.2	0	
CHLOE HOWSE	3025 TX	Judge 1 2 Diff Total Pass 1 9.9 9.7 0.0 19.60 Pass 2 9.8 9.8 0.0 19.60
2 38.8	80	
AUTUMN SERTTERH	3027 IA	Judge 1 2 Diff Total Pass 1 9.7 9.7 0.0 19.40 Pass 2 9.7 9.7 0.0 19.40
3 38.5	0	
KENNADEE PRINZ	3024 TX	Judge 1 2 Diff Total Pass 1 9.6 9.7 0.0 19.30 Pass 2 9.6 9.6 0.0 19.20
4 33.8	0	
KENNA KIRKPATRICK	3028 IA	Judge 1 2 Diff Total Pass 1 7.5 7.3 0.0 14.80 Pass 2 9.6 9.4 0.0 19.00
THE FOLLOWING	ARE SCRATCHES	
0.0	0	
KAYDENCE CARNLINE	3026 TX	* * * * * S C R A T C H E D * * * * *

2016 AAU JUNIOR OLYMPIC GAMES

Page 231 of 273

Flight Scores

SM Beginner Girls 8 Year Olds Flight 1 Of 1

Name		Comp # Team		S C	ORES		
1	39.10						
AUGU CAMP		3041 KY	Judge Pass 1 Pass 2	1 10.0 9.6	2 Diff 9.9 0.0 9.6 0.0	Total 19.90 19.20	
2	38.30						
KAEL FLOR		3039 ОН	Judge Pass 1 Pass 2	1 9.7 9.6	2 Diff 9.6 0.0 9.4 0.0	Total 19.30 19.00	
3	37.80)					
ASHLI MILES		3042 OK	Judge Pass 1 Pass 2	1 9.8 9.2	2 Diff 9.8 0.0 9.0 0.0	Total 19.60 18.20	
4	37.40)					
AUBR	EY SMITH	3040 TX	Judge Pass 1 Pass 2	1 9.6 9.1	2 Diff 9.5 0.0 9.2 0.0	Total 19.10 18.30	
5	37.00						
CHLO ALLIS		3043 OK	Judge Pass 1 Pass 2	1 9.0 9.5	2 Diff 9.0 0.0 9.5 0.0	Total 18.00 19.00	

2016 AAU JUNIOR OLYMPIC GAMES

Flight Scores

Page 232 of 273

SM Beginner Girls 9 Year Olds Flight 1 Of 1



2016 AAU JUNIOR OLYMPIC GAMES

Page 233 of 273

Flight Scores

SM Beginner Girls 10 Year Olds Flight 1 Of 1

		Comp #					
Name		Team	S C O R E S				
1	38.8)					
MADIS(HINKLI		3064 OK	Judge Pass 1 Pass 2	1 9.8 9.6	2 Diff 9.8 0.0 9.6 0.0	Total 19.60 19.20	
2	38.6)					
RAYGA	N L LEE	3066 OK	Judge Pass 1 Pass 2	1 9.5 9.9	2 Diff 9.4 0.0 9.8 0.0	Total 18.90 19.70	
3	37.9)					
ASHLEI JOHNS(3065 TX	Judge Pass 1 Pass 2	1 9.6 9.3	2 Diff 9.6 0.0 9.4 0.0	Total 19.20 18.70	
4	36.7)					
ALYSSA BUTLEI		3067 OK	Judge Pass 1 Pass 2	1 8.8 9.6	2 Diff 8.9 0.0 9.4 0.0	Total 17.70 19.00	

2016 AAU JUNIOR OLYMPIC GAMES

Flight Scores

Page 234 of 273

SM Beginner Girls 11 Year Olds And Over Flight 1 Of 1

Name		Comp # Team		s c	O R	E S		
1	39.20)						
KAYLI	COKER	3556 OK	Judge Pass 1 Pass 2	9.9 9.7	2 9.9 9.7	Diff 0.0 0.0	Total 19.80 19.40	

Name

2016 AAU JUNIOR OLYMPIC GAMES

Flight Scores

Page 235 of 273

SM Beginner Boys 7 - 8 Year Olds Flight 1 Of 1

Comp # Team

SCORES

THE FOLLOWING ARE SCRATCHES

0.00

MICHAEL 3078 BULLARA TX

2016 AAU JUNIOR OLYMPIC GAMES

Flight Scores

Page 236 of 273

SM Beginner Boys 9 - 10 Year Olds Flight 1 Of 1

Name		Comp # Team	SCORES
1	39.	00	
MALA HAISL		3089 TX	Judge 1 2 Diff Total Pass 1 9.8 9.8 0.0 19.60 Pass 2 9.7 9.7 0.0 19.40

2016 AAU JUNIOR OLYMPIC GAMES Flight Scores

Page 237 of 273

SM Intermediate Girls 8 Year Olds And Under Flight 1 Of 1

Name	Comp # Team	SCORES
1 40.00)	
SARAH FRENCH	3100 IN	Judge 1 2 Diff Total Pass 1 9.7 9.7 0.6 20.00 Pass 2 9.6 9.7 0.7 20.00
2 39.90)	
JAYDYN GOSSELIN	3105 TX	Judge 1 2 Diff Total Pass 1 9.7 9.6 0.5 19.80 Pass 2 9.7 9.7 0.7 20.10
KASSIDI R WATKINS	3101 OK	Judge 1 2 Diff Total Pass 1 9.6 9.6 0.6 19.80 Pass 2 9.7 9.7 0.7 20.10
3 39.70)	
MCKINLEY PRINCE	3102 OK	Judge 1 2 Diff Total Pass 1 9.7 9.5 0.5 19.70 Pass 2 9.6 9.7 0.7 20.00
KAYLEE FERRELL	3103 OK	Judge 1 2 Diff Total Pass 1 9.6 9.5 0.5 19.60 Pass 2 9.7 9.7 0.7 20.10
4 39.50)	
PAISLEY AKERS	3104 KY	Judge 1 2 Diff Total Pass 1 9.7 9.5 0.6 19.80 Pass 2 9.5 9.5 0.7 19.70

2016 AAU JUNIOR OLYMPIC GAMES Flight Scores

Page 238 of 273

SM Intermediate Girls 9 - 10 Year Olds Flight 1 Of 1

	Comp #				
Name	Team		SCORES		
1 40.40)				
CASSIDY FOLK	3119 OH	Judge Pass 1 Pass 2	1 2 Diff 9.8 9.8 0.6 9.8 9.7 0.7	Total 20.20 20.20	
2 39.90)				
ALEXIS SMOTHERMON	3125 TX	Judge Pass 1 Pass 2	1 2 Diff 9.7 9.7 0.6 9.6 9.6 0.7	Total 20.00 19.90	
3 39.70)				
KYNLIE LANGERMAN	3124 OK	Judge Pass 1 Pass 2	1 2 Diff 9.5 9.5 0.6 9.7 9.7 0.7	Total 19.60 20.10	
4 39.60)				
BAILEY SEYMOUR	3122 OK	Judge Pass 1 Pass 2	1 2 Diff 9.6 9.6 0.5 9.6 9.6 0.7	Total 19.70 19.90	
BRIANNA FRENCH	3117 IN	Judge Pass 1 Pass 2	1 2 Diff 9.6 9.6 0.6 9.6 9.5 0.7	Total 19.80 19.80	
5 39.40)				
CARLY SAVAGE	3123 OK	Judge Pass 1 Pass 2	1 2 Diff 9.6 9.5 0.5 9.6 9.5 0.7	Total 19.60 19.80	
6 39.10)				
HANA J GOWER	3120 OK	Judge Pass 1 Pass 2	1 2 Diff 9.5 9.5 0.5 9.5 9.4 0.7	Total 19.50 19.60	
7 39.00)				
KOLBI MOELL	3118 OH	Judge Pass 1 Pass 2	1 2 Diff 9.2 9.2 0.5 9.8 9.6 0.7	Total 18.90 20.10	
<u>THE FOLLOWING A</u>	<u>RE SCRATCHES</u>				
0.0()				

0.00

The numbering, program, scoring and coaches reports have been provided by MASTER SCORER 3.2 ©2008 Caleb Foster (815) 922-7537

2016 AAU JUNIOR OLYMPIC GAMES

July 29, 2016 6:27 pm

Flight Scores

Page 239 of 273

SM Intermediate Girls 9 - 10 Year Olds Flight 1 Of 1

	Comp #	
Name	Team	SCORES
SIENNA S	3121	* * * * * SCRATCHED * * * *
SMITHSON	OK	
MOLLY	3116	* * * * * S C R A T C H E D * * * *
BARKER	KY	

2016 AAU JUNIOR OLYMPIC GAMES Flight Scores

Page 240 of 273

SM Intermediate Girls 11 - 12 Year Olds Flight 1 Of 1

Name	Comp # Team	SCORES				
1 40.20)					
MAKENZIE FISCHER	3137 IA	Judge 1 2 Diff Total Pass 1 9.8 9.9 0.5 20.20 Pass 2 9.7 9.6 0.7 20.00				
2 39.60						
AUTUMN MCDANIEL	3142 OK	Judge 1 2 Diff Total Pass 1 9.6 9.4 0.5 19.50 Pass 2 9.7 9.7 0.7 20.10				
MADISON COURTNEY	3138 TX	Judge 1 2 Diff Total Pass 1 9.6 9.6 0.5 19.70 Pass 2 9.6 9.6 0.7 19.90				
3 39.40)					
BRIELLE MCDUFFEY	3141 OK	Judge 1 2 Diff Total Pass 1 9.6 9.7 0.5 19.80 Pass 2 9.5 9.4 0.7 19.60				
KIERA BLANKENSHIP	3144 OK	Judge 1 2 Diff Total Pass 1 9.5 9.6 0.5 19.60 Pass 2 9.6 9.5 0.7 19.80				
4 39.30)					
KRYSTIAN ROBINSON	3140 OK	Judge 1 2 Diff Total Pass 1 9.5 9.4 0.5 19.40 Pass 2 9.7 9.5 0.7 19.90				
5 39.20						
LEXI E HOLMAN	3143 OK	Judge 1 2 Diff Total Pass 1 9.4 9.5 0.6 19.50 Pass 2 9.5 9.5 0.7 19.70				
JAYDEN KOSSEL	3136 ОН	Judge 1 2 Diff Total Pass 1 9.7 9.7 0.5 19.90 Pass 2 9.3 9.3 0.7 19.30				
6 38.5()					
EBEN WATASHE	3139 OK	Judge 1 2 Diff Total Pass 1 9.3 9.3 0.5 19.10 Pass 2 9.4 9.3 0.7 19.40				

2016 AAU JUNIOR OLYMPIC GAMES Flight Scores

Page 241 of 273

SM Intermediate Girls 13 - 14 Year Olds Flight 1 Of 1

	Comp #	
Name	Team	S C O R E S
1 40.00	0	
DANA WOOD	3156 OK	Judge 1 2 Diff Total Pass 1 9.7 9.7 0.6 20.00 Pass 2 9.7 9.6 0.7 20.00
2 39.4	0	
LAUREN HACKWORTH	3157 ОК	Judge 1 2 Diff Total Pass 1 9.6 9.6 0.5 19.70 Pass 2 9.6 9.4 0.7 19.70
<u>THE FOLLOWING A</u>	RE SCRATCHES	
0.00	0	
MARY ABRAMS	3155 OH	* * * * * SCRATCHED * * * * *

2016 AAU JUNIOR OLYMPIC GAMES Flight Scores

Page 242 of 273

SM Intermediate Girls 15 Year Olds And Over Flight 1 Of 1

		Comp #					
Name		Team	S C O R E S				
1	39.8	80					
TIFFA ABER	ANY RNATHY	3170 TX	Judge Pass 1 Pass 2	1 9.7 9.5	2 Diff 9.7 0.6 9.6 0.7	Total 20.00 19.80	
2	39.6	60					
XION EUWI		3168 OK	Judge Pass 1 Pass 2	1 9.6 9.6	2 Diff 9.6 0.5 9.6 0.7	Total 19.70 19.90	
3	39.4	0					
LORE DELA	EN AROSA	3169 TX	Judge Pass 1 Pass 2	1 9.5 9.5	2 Diff 9.6 0.5 9.6 0.7	Total 19.60 19.80	
4	35.8	80					
HAIL HACK		3171 OH	Judge Pass 1 Pass 2	1 7.7 9.6	2 Diff 7.6 0.7 9.5 0.7	Total 16.00 19.80	

2016 AAU JUNIOR OLYMPIC GAMES

Page 243 of 273

Flight Scores

SM Intermediate Boys 9 - 10 Year Olds Flight 1 Of 1


Name	Comp # Team	S C O R E S
1 4	0.30	
IAN MONTGOM	3183 IERY ^{KY}	Judge 1 2 Diff Total Pass 1 9.7 9.8 0.6 20.10 Pass 2 9.7 9.8 0.7 20.20
2 3	9.40	
DAWSON MCDANIEI	3182 OK	Judge 1 2 Diff Total Pass 1 9.5 9.6 0.6 19.70 Pass 2 9.5 9.5 0.7 19.70

2016 AAU JUNIOR OLYMPIC GAMES

Flight Scores

Page 244 of 273

SM Intermediate Boys 11 - 12 Year Olds Flight 1 Of 1




2016 AAU JUNIOR OLYMPIC GAMES

Flight Scores

Page 245 of 273

SM Novice Girls 6 Year Olds And Under Flight 1 Of 1



2016 AAU JUNIOR OLYMPIC GAMES

Page 246 of 273

Flight Scores

SM Novice Girls 7 Year Olds Flight 1 Of 1

	Comp #	
Name	Team	S C O R E S
1 39.4	0	
BRILEY SRALL	A 3217 TX	Judge 1 2 Diff Total Pass 1 9.5 9.5 0.5 19.50 Pass 2 9.7 9.6 0.6 19.90
2 39.3	0	
EMILIE N ECHELLE	3219 OK	Judge 1 2 Diff Total Pass 1 9.5 9.6 0.5 19.60 Pass 2 9.5 9.6 0.6 19.70
3 39.0	0	
TAYLER HERKLOTZ	3218 TX	Judge 1 2 Diff Total Pass 1 9.5 9.4 0.5 19.40 Pass 2 9.5 9.5 0.6 19.60
4 38.2	0	
SOFIA LANDON	3216 KY	Judge 1 2 Diff Total Pass 1 9.4 9.4 0.5 19.30 Pass 2 9.1 9.2 0.6 18.90
5 37.0	0	
EMILIA TALARSKI	3220 OZ	Judge 1 2 Diff Total Pass 1 9.0 8.8 0.5 18.30 Pass 2 9.1 9.0 0.6 18.70

2016 AAU JUNIOR OLYMPIC GAMES

Page 247 of 273

Flight Scores SM Novice Girls 8 Year Olds Flight 1 Of 1

Name	Comp # Team	S C O R E S
1 39	.40	
OLYVIAH J HERNDON	3233 OK	Judge 1 2 Diff Total Pass 1 9.6 9.6 0.5 19.70 Pass 2 9.5 9.6 0.6 19.70
2 39	.10	
ABIGAIL ERN	NI 3230 OZ	Judge 1 2 Diff Total Pass 1 9.6 9.5 0.5 19.60 Pass 2 9.4 9.5 0.6 19.50
3 38	.90	
TIFFANY BOO	OP 3232 OH	Judge 1 2 Diff Total Pass 1 9.6 9.5 0.5 19.60 Pass 2 9.3 9.4 0.6 19.30
4 33	.50	
NOEMI GUERRERO	3231 OZ	Judge 1 2 Diff Total Pass 1 8.8 8.8 0.5 18.10 Pass 2 7.4 7.5 0.5 15.40

2016 AAU JUNIOR OLYMPIC GAMES Flight Scores

Page 248 of 273

SM Novice Girls 9 Year Olds Flight 1 Of 1

		Comp #							
Name	,	Team		S C O R E S					
1	39.30								
GRACI WILLIAM	IS	3245 KY	Pa	Judge ss 1 ss 2	1 9.6 9.4		Diff 0.5 0.6	Total 19.70 19.60	
2	38.80								
RACHEL	FRY	3246 TX	Pa	Judge ss 1 ss 2	1 9.3 9.4	2 9.4 9.6	Diff 0.5 0.6	Total 19.20 19.60	
3	38.60								
JESSICA I CLARK	R	3244 OK	Pa	Judge ss 1 ss 2	1 9.3 9.4	2 9.3 9.5	Diff 0.5 0.6	Total 19.10 19.50	
4	36.50								
SARAH BANKHEA	AD	3247 TX	Pa	Judge ss 1 ss 2	1 8.8 8.9	2 8.7 9.0	Diff 0.5 0.6	Total 18.00 18.50	

2016 AAU JUNIOR OLYMPIC GAMES

Page 249 of 273

Flight Scores

SM Novice Girls 10 Year Olds Flight 1 Of 1

	Comp #	
Name	Team	S C O R E S
1 39	9.80	
KENZEE STATEN	3258 OK	Judge 1 2 Diff Total Pass 1 9.7 9.6 0.5 19.80 Pass 2 9.7 9.7 0.6 20.00
2 38	8.90	
ARLENA ENGLAND	3259 ОК	Judge 1 2 Diff Total Pass 1 9.4 9.4 0.5 19.30 Pass 2 9.5 9.5 0.6 19.60
3 38	8.10	
CAELY LAU	TZ 3260 IA	Judge 1 2 Diff Total Pass 1 9.0 8.9 0.5 18.40 Pass 2 9.5 9.6 0.6 19.70

2016 AAU JUNIOR OLYMPIC GAMES

Page 250 of 273

Flight Scores SM Novice Girls 11 Year Olds Flight 1 Of 1

	Comp #						
Name	Team	S C O R E S					
1 39.60							
SADIE LANDON	3276 KY	Judge 1 2 Diff Total Pass 1 9.6 9.5 0.5 19.60 Pass 2 9.7 9.7 0.6 20.00					
2 39.30							
MADISON COURTNEY	3271 TX	Judge 1 2 Diff Total Pass 1 9.5 9.6 0.5 19.60 Pass 2 9.6 9.5 0.6 19.70					
EMILY RHODES	3275 ОК	Judge 1 2 Diff Total Pass 1 9.6 9.7 0.5 19.80 Pass 2 9.5 9.4 0.6 19.50					
3 39.20)						
HEATHER BARNETT	3277 KY	Judge 1 2 Diff Total Pass 1 9.4 9.5 0.5 19.40 Pass 2 9.6 9.6 0.6 19.80					
4 38.60)						
MIKENNA CHAMBLISS	3272 TX	Judge 1 2 Diff Total Pass 1 9.6 9.6 0.5 19.70 Pass 2 9.1 9.2 0.6 18.90					
5 0.00)						
KAYLI A COKER	3274 OK						
THE FOLLOWING A	<u>RE SCRATCHES</u>						
0.00)						
SAMANTHA BANKHEAD	3273 TX	* * * * * SCRATCHED * * * * *					

2016 AAU JUNIOR OLYMPIC GAMES

Page 251 of 273

Flight Scores SM Novice Girls 12 Year Olds Flight 1 Of 1


Name	Comp # Team	S C O R E S
1 39	9.90	
SARAH DRISCOLL	3289 OH	Judge 1 2 Diff Total Pass 1 9.7 9.7 0.5 19.90 Pass 2 9.7 9.7 0.6 20.00
2 39	9.60	
JENNA MANNING	3288 OK	Judge 1 2 Diff Total Pass 1 9.6 9.6 0.5 19.70 Pass 2 9.7 9.6 0.6 19.90

2016 AAU JUNIOR OLYMPIC GAMES

Flight Scores

Page 252 of 273

SM Novice Girls 13 - 14 Year Olds Flight 1 Of 1



2016 AAU JUNIOR OLYMPIC GAMES

Flight Scores

Page 253 of 273

SM Novice Girls 15 Year Olds And Over Flight 1 Of 1

Name		Comp # Team	S C O R E S
1	39.9	0	
HANNA FLETC		3311 OK	Judge 1 2 Diff Total Pass 1 9.6 9.7 0.5 19.80 Pass 2 9.8 9.7 0.6 20.10

2016 AAU JUNIOR OLYMPIC GAMES

Flight Scores

Page 254 of 273

SM Novice Boys 7 - 8 Year Olds Flight 1 Of 1

	Comp #						
Name	Team	S C O R E S					
1 37.6	0						
HUNTER REYMAN	3323 OK	Judge Pass 1 Pass 2	1 9.4 8.9		ff Total .5 19.20 .6 18.40		
2 34.5	0						
OLIVER BELL	3322 IA	Judge Pass 1 Pass 2	1 9.5 7.3		ff Total .5 19.50 .5 15.00		

2016 AAU JUNIOR OLYMPIC GAMES Flight Scores

Page 255 of 273

SM Sub-Advanced Girls 8 Year Olds And Under Flight 1 Of 1

Name		Comp # Team	S C O R E S
1	52.0	0	
GRINES HYDER	YS	3334 TX	Judge12DiffTotalPass 19.99.70.720.30Pass 27.77.40.715.80Pass 37.67.60.715.90

2016 AAU JUNIOR OLYMPIC GAMES

Page 256 of 273

Flight Scores SM Sub-Advanced Girls 9 - 10 Year Olds Flight 1 Of 1

Nomo	Comp #	S C O R E S
Name	Team	SCORES
1 61	.00	
FAITH CARPENTER	3348 OK	Judge12DiffTotalPass 19.79.60.720.00Pass 29.89.90.720.40Pass 310.09.90.720.60
2 60	.40	
JOCELYN R WHITNEY	3346 OK	Judge12DiffTotalPass 19.79.80.720.20Pass 29.69.60.719.90Pass 39.89.80.720.30
3 60	.20	
GRACE BURGESS	3350 KY	Judge12DiffTotalPass 19.79.80.720.20Pass 29.49.50.719.60Pass 39.99.80.720.40
4 59	.40	
SIENNA S SMITHSON	3347 OK	Judge 1 2 Diff Total Pass 1 9.6 9.5 0.7 19.80 Pass 2 9.5 9.6 0.7 19.80 Pass 3 9.5 9.6 0.7 19.80
KEIHANA PALMARES	3345 TX	Judge 1 2 Diff Total Pass 1 9.5 9.5 0.7 19.70 Pass 2 9.4 9.4 0.7 19.50 Pass 3 9.7 9.8 0.7 20.20
5 59	9.30	
AMELIA BLANSETT	3349 ОК	Judge 1 2 Diff Total Pass 1 9.6 9.6 0.7 19.90 Pass 2 9.4 9.4 0.7 19.50 Pass 3 9.6 9.6 0.7 19.90

2016 AAU JUNIOR OLYMPIC GAMES

Flight Scores

Page 257 of 273

SM Sub-Advanced Girls 11 - 12 Year Olds Flight 1 Of 1

Name	Comp # Team	SCORES
1 6	0.80	
ALLI BORDWINE	3364 OK	Judge12DiffTotalPass 19.99.90.720.50Pass 29.89.70.720.20Pass 39.79.70.720.10
KASSIDY NAFZIGER	3362 OH	Judge12DiffTotalPass 19.79.70.720.10Pass 29.89.80.720.30Pass 39.89.90.720.40
2 6	0.30	
CALLIE LANGERMA	3363 OK	Judge12DiffTotalPass 19.89.60.720.10Pass 29.89.70.720.20Pass 39.79.60.720.00
3 5	9.90	
BRANDI MOLINA	3361 TX	Judge12DiffTotalPass 19.69.50.719.80Pass 29.69.70.720.00Pass 39.79.70.720.10

2016 AAU JUNIOR OLYMPIC GAMES

Flight Scores

Page 258 of 273

SM Sub-Advanced Girls 13 - 14 Year Olds Flight 1 Of 1

	Comp #	
Name	Team	S C O R E S
MOLLEE	3374	
MCCLARY	ОК	
0.00)	
LILIE J	3377	
CALLOW	IA	
RAILEY	3380	
BLANKENSHIP	ОК	
SAMANTHA	3378	
CARREL	OK	
KATIE GEIER	3375	
	ОН	
JULIA R	3376	
PARCHER	IA	
KESLEY J	3379	
CARMAN	ОК	

2016 AAU JUNIOR OLYMPIC GAMES

Page 259 of 273

Flight Scores

SM Sub-Advanced Girls 15 - 16 Year Olds Flight 1 Of 1

Name	Comp # Team	SCORES
0.0)0	
ALANA PITTMAN	3392 OK	
MADISON L MULLINS	3393 OK	
MARY JO MCGRATH	3391 FL	

Name

2016 AAU JUNIOR OLYMPIC GAMES

Flight Scores

Page 260 of 273

SM Sub-Advanced Boys 11 - 12 Year Olds Flight 1 Of 1

Comp # Team

SCORES

THE FOLLOWING ARE SCRATCHES

0.00

MICHAEL 3404 JONES KY

2016 AAU JUNIOR OLYMPIC GAMES

Flight Scores

Page 261 of 273

SM Sub-Beginner Girls 4 Year Olds And Under Flight 1 Of 1

Name		Comp # Team	SCORES	_
1	33.30)		
PASILI WITT	EY JANE	3415 TX	Judge12DiffTotalPass 19.69.70.019.30Pass 27.16.90.014.00	

2016 AAU JUNIOR OLYMPIC GAMES Flight Scores

Page 262 of 273

SM Sub-Beginner Girls 5 Year Olds Flight 1 Of 1

Name	Comp # Team	SCORES
1 3	39.20	
DELAINEY BAILEY	М 3427 ОК	Judge 1 2 Diff Total Pass 1 9.7 9.7 0.0 19.40 Pass 2 9.9 9.9 0.0 19.80
2 3	38.20	
HEATHER WAGNER	3426 ОК	Judge 1 2 Diff Total Pass 1 9.4 9.3 0.0 18.70 Pass 2 9.7 9.8 0.0 19.50
3 3	30.20	
OKTOBER MAYBIN	3428 TX	Judge 1 2 Diff Total Pass 1 7.7 7.7 0.0 15.40 Pass 2 7.4 7.4 0.0 14.80
4 1	9.80	
ELLYSON FOGLE	3429 TN	Judge 1 2 Diff Total Pass 1 9.8 9.8 0.0 19.60 Pass 2 0.1 0.1 0.0 0.20

2016 AAU JUNIOR OLYMPIC GAMES

Flight Scores

Page 263 of 273

SM Sub-Beginner Girls 6 Year Olds Flight 1 Of 1

Name	Comp # Team	SCORES
1 3	9.00	
LILLY J GENTRY	3441 OK	Judge 1 2 Diff Total Pass 1 9.8 9.6 0.0 19.40 Pass 2 9.8 9.8 0.0 19.60
2 3	8.70	
ZORIAN WALKER	3440 TX	Judge 1 2 Diff Total Pass 1 9.8 9.7 0.0 19.50 Pass 2 9.6 9.6 0.0 19.20

2016 AAU JUNIOR OLYMPIC GAMES

Flight Scores

Page 264 of 273

SM Sub-Beginner Boys 4 Year Olds And Under Flight 1 Of 1

Name	Comp # Team	•					
1	37.00						
JAXIN PARKH	3452 IILL TX	Judge 1 2 Diff Total Pass 1 8.9 9.0 0.0 17.90 Pass 2 9.5 9.6 0.0 19.10					

2016 AAU JUNIOR OLYMPIC GAMES Flight Scores

Page 265 of 273

SM Sub-Novice Girls 6 Year Olds And Under Flight 1 Of 1

Name		Comp # Team		S C	ORES		
1	38.10						
EDEN HAISLER		3464 TX	Judge Pass 1 Pass 2	1 9.2 9.4	2 Diff 9.2 0.4 9.4 0.5	Total 18.80 19.30	
2	32.60						
AVA SMOTHE	ERMON	3463 TX	Judge Pass 1 Pass 2	1 6.8 9.0	2 Diff 6.8 0.5 9.0 0.5	Total 14.10 18.50	

2016 AAU JUNIOR OLYMPIC GAMES

Flight Scores

Page 266 of 273

SM Sub-Novice Girls 7 Year Olds Flight 1 Of 1

Comp #NameTeam		SCORES							
1	39.30								
HAYLF WENZI	21	3475 TX	Judge Pass 1 Pass 2	1 9.5 9.6	9.6		Total 19.50 19.80		

2016 AAU JUNIOR OLYMPIC GAMES

Flight Scores

Page 267 of 273

SM Sub-Novice Girls 8 Year Olds Flight 1 Of 1


		Comp #					
Name		Team					
1 3	37.40						
CAITLYNN JOHNSON		3488 TX	Judge Pass 1 Pass 2	1 8.6 9.7	2 Diff 8.6 0. 9.6 0.	4 17.60	
2 3	37.30						
BROOKLY BINGHAM	N	3486 OK	Judge Pass 1 Pass 2	1 8.8 9.4	2 Diff 8.8 0. 9.4 0.	4 18.00	
3 3	57.20						
KENZIE JOHNSTON	1	3487 TX	Judge Pass 1 Pass 2	1 8.7 9.5	2 Diff 8.7 0. 9.4 0.	4 17.80	
4 3	34.20						
DANIKA HA	AZEL	3489 TX	Judge Pass 1 Pass 2	1 7.2 9.6	2 Diff 7.2 0. 9.5 0.	2 14.60	

2016 AAU JUNIOR OLYMPIC GAMES

Flight Scores

Page 268 of 273

SM Sub-Novice Girls 9 Year Olds Flight 1 Of 1



2016 AAU JUNIOR OLYMPIC GAMES

Page 269 of 273

Flight Scores

SM Sub-Novice Girls 10 Year Olds Flight 1 Of 1

Name		Comp # Team		SC	O R I	E S		
1	37.80							
SHAYLA	TODEE	3511 TX	Judge Pass 1 Pass 2	1 9.2 9.3		Diff 0.4 0.5	Total 18.70 19.10	
2	37.50							
JAZLYN RICHARI	DSON	3512 TX	Judge Pass 1 Pass 2	1 9.3 9.0		Diff 0.4 0.5	Total 19.00 18.50	

2016 AAU JUNIOR OLYMPIC GAMES Flight Scores

Page 270 of 273

SM Sub-Novice Girls 11 Year Olds Flight 1 Of 1

Name	Comp # Team	SCORES
1 39.6	50	
SAMANTHA BANKHEAD	3522 TX	Judge 1 2 Diff Total Pass 1 9.6 9.7 0.4 19.70 Pass 2 9.7 9.7 0.5 19.90
2 35.8	80	
TRINITY LUTHER	3523 ОК	Judge 1 2 Diff Total Pass 1 8.4 8.3 0.4 17.10 Pass 2 9.1 9.1 0.5 18.70
3 29.9	0	
DEVON SELLS	3524 TX	Judge 1 2 Diff Total Pass 1 7.0 6.8 0.5 14.30 Pass 2 7.5 7.6 0.5 15.60

2016 AAU JUNIOR OLYMPIC GAMES Flight Scores

Page 271 of 273

SM Sub-Novice Boys 6 Year Olds And Under Flight 1 Of 1

Comp # Name Team		1	S C O R E S						
1	34.7	70							
PREST SMITH		3535 OK	Judge 1 2 Diff Total Pass 1 8.1 8.1 0.4 16.60 Pass 2 8.8 8.8 0.5 18.10						

2016 AAU JUNIOR OLYMPIC GAMES

Flight Scores

Page 272 of 273

SM Sub-Novice Boys 11 - 12 Year Olds Flight 1 Of 1

Name	Comp #NameTeam			s c	O R	E S		
1	37.70)						
LUKE	DAFLER	3546 TX	Judge Pass 1 Pass 2	1 8.8 9.7	2 8.7 9.6	Diff 0.4 0.5	Total 17.90 19.80	

2016 AAU JUNIOR OLYMPIC GAMES

Flight Scores

Page 273 of 273

SM Elite Boys All Ages Flight 1 Of 1

